


ANNUAL REPORT 2022 - 2023



SHRI. P.R. RAMASUBRAHMANEYA RAJHA Sridharmarakshakar, Ramco Group

Keep on performing your duties without Expecting any reward in return and lead a selfless life.

- Bhagavad Gita

Fifty Eighth Annual Report - 2022-23

Board of Directors

Shri P.R. Venketrama Raja, B.Tech., MBA Chairman Shri P.V. Abinav Ramasubramaniam Raja, B.Sc. (Indl. Engg.) Managing Director Shri S.S. Ramachandra Raja, B.Sc.

Shri N.K. Shrikantan Raja, B.Com. Shri R.S. Agarwal, B.Sc., B.E. Shri V. Santhanaraman, B.Com., CAIIB Smt. Justice Chitra Venkataraman (Retd.), B.A., B.L. Shri Ajay Bhaskar Baliga, B.Tech (Chem. Engg.)

Chief Executive Officer

Shri Prem G Shanker

Chief Financial Officer Shri K. Sankaranarayanan

Secretary

Shri S. Balamurugasundaram

Registered Office

47, P.S.K. Nagar RAJAPALAYAM - 626 108, Tamil Nadu

Corporate Office

"Auras Corporate Centre", VI Floor 98-A, Dr. Radhakrishnan Road Mylapore, CHENNAI - 600 004 Tamil Nadu CIN: L26943TN1965PLC005297 email : bms@ril.co.in. Phone No.: 044-28478585 Website : www.ramcoindItd.com www.ramcohilux.com

FACTORIES

I. Building Products Division

Arakkonam, Tamil Nadu Bihiya, Bihar Gangaikondan, Tamil Nadu Karur, Karnataka Kharagpur, West Bengal Kotputli, Rajasthan Maksi, Madhya Pradesh Sinugra, Gujarat Silvassa, Union Territory of Dadra & Nagar Haveli Vijayawada, Andhra Pradesh

II. Textile Division (Cotton Yarn)

Sri Ramco Spinners, Rajapalayam, Tamil Nadu

Subsidiary Companies

Sudharsanam Investments Limited, India Sri Ramco Lanka (Private) Limited, Sri Lanka Sri Ramco Roofings Lanka (Private) Limited, Sri Lanka

Bankers

HDFC Bank Limited IDBI Bank Limited Kotak Mahindra Bank Limited The Federal Bank Limited Bank of Bahrain & Kuwait Axis Bank Limited ICICI Bank Limited South Indian Bank Limited

Auditors

M/s. Ramakrishna Raja & Co. Chartered Accountants 1-D, GD Apartments, 6, Shanthinikethan V.P.Rathinasamy Nadar Road Bibikulam, Madurai - 625 002.

M/s. SRSV & Associates Chartered Accountants F2, 1st Floor, B Block, Sivams Padmalaya 28/25, Neelakanta Metha Street T. Nagar, Chennai 600 017.

Cost Auditors

M/s. N. Sivashankaran & Co. Cost Accountants Ap 13, (New No.15) 6th Street First Sector, K.K. Nagar Chennai 600 078.

Secretarial Auditors

M/s. S. Krishnamurthy & Co Company Secretaries "Shreshtam" Old No. 17, New No 16, Pattammal Street Mandaveli, Chennai - 600 028.

Registrar & Transfer Agent

M/s. Cameo Corporate Services Limited Subramanian Building No: 1, Club House Road, Chennai 600 002. e-mail : investor@cameoindia.com. Phone No. 044-28460390

Contents	
	Page No.
Financial Highlights	2
Notice to the Members	3
Board's Report	11
Corporate Governance Report	30
Auditors' Report and	91
Financial Statements of	
Ramco Industries Limited	
Auditors' Report and	165
Consolidated Financial	
Statements of	
Ramco Industries Limited and its Subsidia	aries

₹ in Lakhs

FINANCIAL HIGHLIGHTS	AS (Pr IGA	evious AP)				Inc	I AS			
	2013-14	2014-15	2015-16	2016-17	2017-18	2018-19	2019-20	2020-21	2021-22	2022-23
Earnings										
Sales & Other Income	69,204	76,095	78,501	78,530	82,542	89,775	82,631	1,00,293	1,18,657	1,31,00
Operating Profit	6,212	6,555	7,404	11,646	13,111	13,770	13,161	19,753	19,810	15,454
Cash Generation	2,846	3,866	4,660	9,461	12,213	12,264	11,701	18,804	18,957	13,54
Net Profit / Loss [PAT]	(600)	2,093	3,333	5,987	7,205	7,319	6,552	11,078	10,693	9,58
Assets Employed										
Net Fixed Assets	37,573	37,381	38,976	39,847	39,855	41,494	45,685	48,090	51,488	54,73
Investments	20,319	21,316	23,574	24,126	25,150	26,374	28,390	33,958	40,915	41,15
Other Net Assets net off other Liabilities	30,780	32,717	26,176	29,880	25,835	25,393	30,103	27,595	37,312	50,80
TOTAL	88,672	91,414	88,726	93,853	90,840	93,261	1,04,178	1,09,643	1,29,715	1,46,68
Financed By:										
A. Shareholders' Funds					ĺ			ĺ		
Share Capital#	867	867	867	867	867	867	867	867	867	86
Reserves and Surplus	45,139	46,808	51,517	58,106	65,551	72,650	77,604	89,244	99,838	1,09,62
Deferred Tax, Government Grants	1,140	958	415	1,267	3,169	1,001	1,939	4,285	6,622	5,404
Total Shareholder's Funds (A)	47,146	48,633	52,799	60,240	69,587	74,518	80,410	94,396	1,07,327	1,15,892
B. Borrowed Funds										
Short Term and Long Term	41,526	42,778	35,927	33,613	21,253	18,743	23,768	15,247	22,388	30,79
Total Borrowings (B)	41,526	42,778	35,927	33,613	21,253	18,743	23,768	15,247	22,388	30,79
TOTAL (A) + (B)	88,672	91,411	88,726	93,853	90,840	93,261	1,04,178	1,09,643	1,29,715	1,46,68
Book value per share (₹)	52.06	53.99	59.42	67.02	75.61	83.79	89.51	102.93	115.15	126.29
Earnings Per Share (₹)	(0.69)	2.41	3.84	6.91	8.31	8.44	7.56	12.78	12.33	11.04
Dividend Per Share (₹)	0.25	0.30	0.50	0.50	0.50	0.50	1.00	1.00	1.00	1.00
Dividend Payout (₹)	217	260	433	433	433	433	867	867	867	86
Dividend Payout Ratio %	(36)	12	13	7	6	6	13	8	8	
Operating Profit Ratio %	8.98	8.61	9.43	14.83	15.88	15.34	15.93	19.70	16.70	11.8
Gross Fixed Assets Per Share (₹)	-	-	-	-	-	-	-	-	-	
Total Debt - Equity Ratio	0.90	0.90	0.69	0.57	0.32	0.25	0.30	0.17	0.22	0.2
Market Price of Share (₹)					ĺ			ĺ		
a. As on 31st March*(Close)	37.60	69.65	91.50	239.20	229.95	213.05	114.20	256.65	210.80	124.0
b. high**	61.40	72.00	93.95	288.30	325.70	285.50	219.75	274.30	366.65	246.8
C. low**	29.00	69.10	90.95	90.50	212.40	172.10	110.00	104.60	200.00	117.3
P/E Ratio as at 31st March@	(54.49)	28.90	23.83	34.62	27.67	25.24	15.11	20.08	17.10	11.2
Market Capitalisation@ (₹ in lacs)	32,585	60,360	79,297	2,07,298	1,99,282	1,84,636	98,969	2,22,421	1,82,686	1,07,68

* NSE quotations

*** High & Low prices during the year ended 31st March at NSE.
@ Based on the market price as on 31st March at NSE.
It includes Bonus share and the increase in Share Capital during the year under reivew is due to exercise of ESOS by employees to the extent of 1,46,000 shares.

Figures have been regrouped for comparison purposes



NOTICE TO THE MEMBERS

Notice is hereby given that the 58th Annual General Meeting of the Company will be held at 11.30 a.m. on Thursday the 10th August, 2023. This Annual General Meeting is being conducted through Video Conferencing / Other Audio Visual Means (VC), the details of which are provided in the Notes to this Notice. The following are the items of business that would be transacted at this Annual General Meeting:

ORDINARY BUSINESS

1. To consider and pass the following Resolution, as an ORDINARY RESOLUTION:

"**RESOLVED** that the Company's Separate and Consolidated Audited Financial Statements for the year ended 31st March, 2023 and the Reports of the Board of Directors and Auditors thereon be and are hereby considered and adopted."

2. To consider and pass the following Resolution, as an ORDINARY RESOLUTION :

"**RESOLVED** that a Dividend of Re.1.00 per Share be and is hereby declared for the year ended 31st March, 2023 out of the profits of the company for the year and the same be paid to those shareholders whose names appear in the Register of Members and Register of Beneficial Owners maintained by the Depositories as on 3rd August, 2023."

3. To consider and pass the following Resolution, as an ORDINARY RESOLUTION:

"RESOLVED that Shri P R Venketrama Raja (DIN: 00331406) who retires by rotation, be and is hereby re-appointed as a Director of the Company."

SPECIAL BUSINESS:

4. To consider and pass the following Resolution as an ORDINARY RESOLUTION:

"RESOLVED that pursuant to the provisions of Section 148(3) and other applicable provisions, if any, of the Companies Act, 2013 and Rule 14 of Companies (Audit and Auditors) Rules, 2014, the remuneration of ₹2,50,000/- (Rupees Two lakh fifty thousand only) exclusive of applicable GST and Out-of-pocket expenses, payable to M/s. N. Sivashankaran & Co., Cost Accountants (Firm Registration No. 100662) appointed as the Cost Auditors of the Company by the Board of Directors, for the financial year 2023-24 for auditing the Cost Records relating to manufacture of Fibre Cement Products (FCP & CSB) and Cotton Yarn, be and is hereby ratified."

> By Order of the Board For RAMCO INDUSTRIES LIMITED

Place : Chennai Date : 22.05.2023

P.R. VENKETRAMA RAJA CHAIRMAN

NOTES:

- 1. Statement pursuant to Section 102 of the Companies Act, 2013, setting out the material facts concerning item of Special Business is annexed hereto.
- 2. The Company has chosen to conduct this Annual General Meeting through Video Conferencing / Other Audio Visual Means(VC). The Annual General Meeting would be conducted in accordance with the General Circular Nos: 10/2022 dt.28.12.2022 and 11/2022 dt.28.12. 2022, issued by Ministry of Corporate Affairs, Government of India and Circular No: SEBI/HO/CFD/PoD-2/P/CIR/2023/4 dated 5th January 2023, issued by Securities and Exchange Board of India (SEBI) and such other instructions that may be issued by Statutory Authorities.
- 3. The Company would be providing the Central Depository Services Limited's (CDSL) system for the members to cast their vote through remote e-voting and participate in the Annual General Meeting through Video Conferencing (VC).
- 4. Proxies are not being sent to shareholders, as the meeting is being conducted through Video Conference/ Other Audio Visual Means (VC).
- 5. The Company is also releasing a Public Notice by way of advertisement being published in English in Financial Express (All editions) and in Tamil in Makkal Kural (All editions), containing the following information:
 - * Convening of Annual General Meeting through Video Conference / Other Audio Visual Means (VC) in compliance with applicable provisions of the Act.
 - * Date and Time of the Annual General Meeting.
 - * Availability of Notice of the Meeting on the website of the Company and the stock exchanges, viz. BSE Limited and National Stock Exchange of India Limited, where the Company's shares are listed and at https://www.evotingindia.com.
 - * Reference to the link of the Company's website, providing access to the full annual report.
 - * Requesting the members who have not registered their e-mail addresses with the Company, to get the same registered with the Company.

- 6. The cut-off date will be 03-08-2023, for determining the eligibility to vote by remote e-voting or during the Annual General Meeting.
- 7. Pursuant to Rule 8 of Investor Education and Protection Fund Authority (Accounting, Audit, Transfer and Refund) Rules, 2016, the Company has uploaded the details of unclaimed/unpaid dividends lying with the Company on the website of the Company (www. ramcoindltd.com), as also on the website of the Ministry of Corporate Affairs. The dividends remaining unpaid for a period of over 7 years will be transferred to the Investor Education & Protection Fund of the Central Government. Hence, the members who have not claimed their dividend relating to the earlier years may write to the Company for claiming the amount before it is so transferred to the Fund. The details of due dates for transfer of such unclaimed dividend to the said Fund are:

Financial Year ended	Type of Dividend	Date of Declaration of Dividend	Last Date for Claiming Unpaid Dividend	Due Date for Transfer to IEP Fund
2016-17	Dividend	04.08.2017	03.08.2024	02.09.2024
2017-18	Dividend	03.08.2018	02.08.2025	01.09.2025
2018-19	Dividend	08.08.2019	07.08.2026	06.09.2026
2019-20	Dividend	03.03.2020	02.03.2027	01.04.2027
2020-21	Dividend	12.03.2021	11.03.2028	10.04.2028
2021-22	Dividend	10.08.2022	09.08.2029	08.09.2029

- 8. In accordance with Section 125(5) of the Companies Act, 2013, the Company has transferred the unclaimed/unpaid dividends lying with the Company for a period of over 7 years, to the Investor Education and Protection Fund (the IEPF) established by the Central Government.
- 9. In accordance with Section 124(6) of the Companies Act, 2013, read with the Investor Education and Protection Fund Authority (Accounting, Auditing, Transfer and Refund) Rules, 2016, the shares in respect of which, dividend has not been paid or claimed for 7 consecutive years or more have been transferred by the Company to IEPF. The shareholders / their legal heirs are entitled to claim the said shares and the dividend so transferred from the IEPF by making an online application in Form No: IEPF-5 to the IEPF Authority. The procedure and the form are available at www.ramcoindltd.com and www.iepf.gov.in
- 10. Despatching of physical copies of the financial statements (including Board's report, Auditor's report or other documents required to be attached therewith), has been dispensed with. Such statements are being sent only by email to the members and to all other persons so entitled. The Annual Report will also be made available on the Company's Website www.ramcoindltd.com and at the websites of BSE Limited and National Stock Exchange of India Limited, where the Company's shares are listed and CDSL's e-voting portal at https://www.evotingindia.com.
- 11. In terms of Section 152 of the Act, Shri P R Venketrama Raja (DIN: 00331406), retires by rotation at this Meeting and being eligible, offers himself for re-appointment. The Board of Directors of the Company recommends his re-appointment to the Members. Details of the Director proposed to be re-appointed as required in terms of Regulation 36(3) of SEBI (Listing Obligations and Disclosure Requirements) Regulations, 2015 [LODR] and Standard 1.2.5 of Secretarial Standards on General Meetings (SS-2), are provided in Statement pursuant to Section 102 of the Act.
- 12. Voting through electronic means:
 - A. In compliance with provisions of Section 108 of the Companies Act, 2013 and Rule 20 of the Companies (Management and Administration) Rules, 2014 and Regulation 44 of SEBI (Listing Obligations and Disclosure Requirements) Regulations, 2015, [LODR] the Company is providing members remote e-voting facility to exercise their right to vote at the 58th Annual General Meeting (AGM) and the business may be transacted through such voting, through e-voting services provided by Central Depository Services (India) Limited (CDSL).
 - B. The facility for remote e-voting shall remain open from 9.00 AM on Monday, the 7th August 2023 to 5.00 PM on Wednesday, the 9th August 2023. During this period, the members of the Company, holding shares either in physical form or in dematerialised form, as on the cut-off date, viz. Thursday, the 3rd August 2023, may opt for remote e-voting. Remote e-voting shall not be allowed beyond 5.00 PM on Wednesday, the 9th August 2023.
 - C. In terms of SEBI Circular No. SEBI/HO/CFD/CMD/CIR/P/2020/242 dated December 9, 2020 on e-Voting facility provided by Listed Companies, Individual shareholders holding securities in demat mode are allowed to vote through their demat account maintained with Depositories and Depository Participants (DP). Shareholders are advised to update their mobile number and email Id in their demat accounts in order to access e-Voting facility.
 - D. Pursuant to said SEBI Circular, Login method for e-Voting and joining the AGM through VC for Individual shareholders holding securities in Demat mode are given below :



Type of shareholders	Login Method
Individual Shareholders holding securities in Demat mode with CDSL	 Users who have opted for CDSL Easi / Easiest facility, can login through their existing user id and password. Option will be made available to reach e-Voting page without an further authentication. The URL for users to login to Easi / Easiest are https://we cdslindia.com/myeasi/home/login or visit www.cdslindia.com and click on Login ice and select New System Myeasi.
	2) After successful login the Easi / Easiest user will be able to see the e-Voting option f eligible companies where the evoting is in progress as per the information provided company. On clicking the evoting option, the user will be able to see e-Voting page the e-Voting service provider for casting your vote during the remote e-Voting period joining the AGM through VC & voting during the meeting. Additionally, there is also lin provided to access the system of all e-Voting Service Providers i.e. CDSL/NSDL, so the the user can visit the e-Voting service providers' website directly.
	 If the user is not registered for Easi/Easiest, option to register is available at https://web.cdslindia.com/myeasi/Registration/EasiRegistration
	4) Alternatively, the user can directly access e-Voting page by providing Demat Accou Number and PAN No. from a e-Voting link available on www.cdslindia.com home pag The system will authenticate the user by sending OTP on registered Mobile & Email recorded in the Demat Account. After successful authentication, user will be able to se the e-Voting option where the evoting is in progress and also able to directly access the system of all e-Voting Service Providers.
Individual Shareholders holding securities in demat mode with NSDL	1) If you are already registered for NSDL IDeAS facility, please visit the e-Services website NSDL. Open web browser by typing the following URL: https:// eservices.nsdl.com eith on a Personal Computer or on a mobile. Once the home page of e-Services is launche click on the "Beneficial Owner" icon under "Login" which is available under 'IDeA section. A new screen will open. You will have to enter your User ID and Password. Aft successful authentication, you will be able to see e-Voting services. Click on "Access e-Voting" under e-Voting services and you will be able to see e-Voting page. Click of company name or e-Voting service provider name and you will be re-directed to e-Votin service provider website for casting your vote during the remote e-Voting period joining the AGM through VC & voting during the meeting.
	 If the user is not registered for IDeAS e-Services, option to register is available https://eservices.nsdl.com. Select "Register Online for IDeAS "Portal or click at https:// eservices.nsdl.com/SecureWeb/IdeasDirect Reg.jsp
	3) Visit the e-Voting website of NSDL. Open web browser by typing the following UR https://www.evoting.nsdl.com either on a Personal Computer or on a mobile. Once th home page of e-Voting system is launched, click on the icon "Login" which is availab under 'Shareholder/ Member' section. A new screen will open. You will have to ent your User ID (i.e. your sixteen digit demat account number held with NSDL), Password OTP and a Verification Code as shown on the screen. After successful authentication, you will be redirected to NSDL Depository site wherein you can see e-Voting page. Click of company name or e-Voting service provider name and you will be redirected to e-Voting service provider website for casting your vote during the remote e-Voting period joining the AGM through VC & voting during the meeting
Individual Shareholders (holding securities in demat mode) login through their DPs	You can also login using the login credentials of your demat account through your DP register with NSDL/CDSL for e-Voting facility. After Successful login, you will be able to see e-Votin option. Once you click on e-Voting option, you will be redirected to NSDL/CDSL Depository si after successful authentication, wherein you can see e-Voting feature. Click on company nan or e-Voting service provider name and you will be redirected to e-Voting service provid website for casting your vote during the remote e-Voting period or joining the AGM throug VC & voting during the meeting.

Important note: Members who are unable to retrieve User ID/ Password are advised to use Forget User ID and Forget Password option available at above mentioned website.

E. Helpdesk for Individual Shareholders holding securities in demat mode for any technical issues related to login through Depository i.e. CDSL and NSDL

Login type	Helpdesk details
Individual Shareholders holding securities in Demat mode with CDSL	Members facing any technical issue in login can contact CDSL helpdesk by sending a request at helpdesk.evoting@cdslindia.com or contact at 022-23058738 and 022-23058542/43.
Individual Shareholders holding securities in Demat mode with NSDL	Members facing any technical issue in login can contact NSDL helpdesk by sending a request at evoting@nsdl.co.in or call at toll free no.: 1800 1020 990 and 1800 22 44 30

- F. Access through CDSL e-voting system in case of shareholders holding shares in physical mode and non individual shareholders in demat mode. Login method for e-Voting and joining the AGM through VC for shareholders holding shares in Physical mode and shareholders other individual holding in Demat form.
 - 1. The shareholders should log on to the e-voting website www.evotingindia. com.
 - 2. Click on "Shareholders" module.
 - 3. Now enter your User ID
 - a. For CDSL: 16 digits beneficiary ID,
 - b. For NSDL: 8 Character DP ID followed by 8 Digits Client ID,
 - c. Shareholders holding shares in Physical Form should enter Folio Number registered with the Company.
 - 4. Next enter the Image Verification as displayed and Click on Login.
 - 5. If you are holding shares in demat form and had logged on to www.evotingindia.com and voted on an earlier e-voting of any company, then your existing password is to be used.
 - 6. If you are a first-time user follow the steps given below :

	For Physical Shareholders and other than individual Shareholders holding shares in Demat
PAN	Enter your 10 digit alpha-numeric PAN issued by Income Tax Department (Applicable for both demat shareholders as well as physical shareholders)
	Shareholders who have not updated their PAN with the Company/DP are requested to use the sequence number sent by Company/RTA or contact Company/RTA.
Dividend Bank Details OR Date of	Enter the Dividend Bank Details or Date of Birth (in dd/mm/yyyy format) as recorded in your demat account or in the company records in order to login.
Birth (DOB)	If both the details are not recorded with the depository or company, please enter the member id / folio number in the Dividend Bank details field as mentioned in instruction F.

After entering these details appropriately, click on "SUBMIT" tab.

- G. Shareholders holding shares in physical form will then directly reach the Company selection screen. However, shareholders holding shares in demat form will now reach 'Password Creation' menu wherein they are required to mandatorily enter their login password in the new password field. Kindly note that this password is to be also used by the demat holders for voting for resolutions of any other company on which they are eligible to vote, provided that company opts for e-voting through CDSL platform. It is strongly recommended not to share your password with any other person and take utmost care to keep your password confidential.
- H. For shareholders holding shares in physical form, the details can be used only for e-voting on the resolutions contained in this Notice.
- I. Click on the EVSN for Ramco Industries Limited, on which you choose to vote.
- J. On the voting page, you will see "RESOLUTION DESCRIPTION" and against the same the option "YES/NO" for voting. Select the option YES or NO as desired. The option YES implies that you assent to the Resolution and option NO implies that you dissent to the Resolution.
- K. Click on the "RESOLUTIONS FILE LINK" if you wish to view the entire Resolution details.

- L. After selecting the resolution, you have decided to vote on, click on "SUBMIT". A confirmation box will be displayed. If you wish to confirm your vote, click on "OK", else to change your vote, click on "CANCEL" and accordingly modify your vote.
- M. Once you "CONFIRM" your vote on the resolution, you will not be allowed to modify your vote.
- N. You can also take a print of the votes cast by clicking on "Click here to print" option on the Voting page.
- 0. If a demat account holder has forgotten the login password then Enter the User ID and the image verification code and click on Forgot Password & enter the details as prompted by the system.
- P. Facility for Non Individual Shareholders and Custodians -Remote Voting
 - a. Non-Individual shareholders (i.e. other than Individuals, HUF, NRI, etc.) and Custodians are required to log on to www. evotingindia.com and register themselves in the "Corporates" module.
 - b. A scanned copy of the Registration Form bearing the stamp and sign of the entity should be emailed to helpdesk. evoting@cdslindia.com.
 - c. After receiving the login details, a Compliance User should be created using the admin login and password. The Compliance User would be able to link the account(s) for which they wish to vote on.
 - d. The list of accounts linked in the login should be mailed to helpdesk.evoting@cdslindia.com and on approval of the accounts they would be able to cast their vote.
 - e. it is mandatory that a scanned copy of the Board Resolution and Power of Attorney (POA) which they have issued in favour of the Custodian, if any, should be uploaded in PDF format in the system for the scrutinizer to verify the same.
 - f. Alternatively, Non Individual shareholders are required to send the relevant Board Resolution/ Authority letter, etc. together with attested specimen signature of the duly authorized signatory who are authorized to vote, to the Scrutinizer at srinivasan.k@msjandnk.in and to the Company at the email address viz.investors_grievances@ril.co.in if they have voted from individual tab & not uploaded same in the CDSL e-voting system for the scrutinizer to verify the same.
- Q. If you have any queries or issues regarding attending the Meetings & E-voting from the CDSL E-Voting system, you can write an email to <u>helpdesk.evoting@cdslindia.com</u> or contact at toll free no.1800 22 55 33.
- 13. Instructions for shareholders attending the AGM through VC and E-voting during meeting are as under:
 - A. The Procedure for attending meeting and e-voting on the day of the AGM is same as the instructions mentioned above for Remote e-voting.
 - B. The Members can join the Annual General Meeting in the Video Conference mode upto 15 minutes before and after the scheduled time of the commencement of the Meeting by following the procedure mentioned in this Notice. The facility of participation at the Annual General Meeting through Video Conference will be made available to at least 1000 members on first come first served basis. This will not include Members holding 2% or more shareholding, Promoters, Institutional Investors, Directors, Key Managerial Personnel, the Chairpersons of the Audit Committee, Nomination and Remuneration Committee and Stakeholders Relationship Committee, Auditors etc. who are allowed to attend the Annual General Meeting.
 - C. Members are requested to join the Annual General Meeting through Laptops/ IPads for better experience and will be required to have webcam and use Internet with a good speed to avoid any disturbance during the meeting.
 - D. Members are requested to use Stable Wi-Fi or LAN Connection to mitigate Audio/Video loss due to fluctuation in your network. Please avoid connecting through your Mobile Devices or Tablets or through Laptop via Mobile Hotspot.
 - E. Members who would like to express their views/ask questions during the meeting may register themselves as a speaker by sending their request at least 3 days prior to meeting mentioning your name, demat account number/ folio number, email id, mobile number (as registered with the Depository Participant/Company) to the mail id: investors_grievances@ril.co.in. Members who have registered themselves as a speaker will only be allowed to express their views/ask questions during the meeting.
 - F. Members who do not wish to speak during the AGM but have queries may send your queries at least 3 days prior to meeting mentioning your name, demat account number/folio number, email id, mobile number to the mail id: investors_grievances@ ril.co.in. These queries will be replied to by the company suitably by email.
 - G. Non-Individual members intending to authorise their representatives to attend the meeting are requested to send a scanned certified copy of the Board resolution authorising their representative to attend on their behalf at the meeting. The said Resolution / Authorisation shall be sent to the Scrutinizer by email through its registered email address with a copy marked to helpdesk.evoting@cdslindia.com



- H. The attendance of the Members attending the Annual General Meeting through Video Conference/ Other Audio Visual Means(VC) will be counted for the purpose of ascertaining the quorum under Section 103 of the Companies Act, 2013.
- I. The link for VC to attend meeting will be available where the EVSN of Company will be displayed after successful login as per the instructions mentioned above for Remote e-voting.
- J. Shareholders who have voted through Remote e-voting will be eligible to attend the meeting. However, they will not be eligible to vote at the AGM.
- K. Only those shareholders, who are present in the AGM through VC and have not cast their vote on the Resolutions through remote e-voting and are otherwise not barred from doing so, shall be eligible to vote through e-Voting system available during the AGM.
- L. If any votes are cast by the shareholders through the e-voting available during the AGM and if the same shareholders have not participated in the meeting through VC, then the votes cast by such shareholders shall be considered invalid as the facility of e-voting during the meeting is available only to the shareholders attending the meeting.
- M. In case of joint holder attending the Meeting, only such joint holder who is higher in the order of names will be entitled to vote.
- 14. Process for those shareholders whose E-mail/Mobile No. are not registered with the Company/DP:
 - A. For Physical shareholders, please provide your E-mail ID/Mobile Number along with necessary details like Folio No., Name of shareholder, scanned copy of share certificate (front and back), PAN (self-attested scanned copy of PAN card), AADHAR (self-attested scanned copy of Aadhar card) by E-mail to the Company.
 - B. For individual Demat shareholders, please update your e-mail id and mobile no. with your respective DP which is mandatory while E-voting and joining the AGM through VC through Depository.
 - C. If you have any queries or issues regarding attending AGM and e-voting from the CDSL e-voting system, you can write an email to helpdesk.evoting@cdslindia.com or contact at 022-23058738 and 022-23058542/43.
- 15. Any person, who acquires shares of the Company and becomes a member of the Company after dispatch of the Notice and holding shares as of the cut-off date i.e. 3rd August, 2023 may obtain the login ID and password by following the procedure mentioned in Point No.12 (D) or (F), as the case may be.
- 16. The voting rights of shareholders shall be in proportion to the shares held by them in the paid up equity share capital of the Company as on 3rd August, 2023.
- 17. Shri K. Srinivasan, Chartered Accountant (Membership No. 021510), Partner, M/s.M.S.Jagannathan & N.Krishnaswami, Chartered Accountants (email id : srinivasan.k@msjandnk.in) has been appointed as the Scrutiniser to scrutinise the e-voting process in a fair and transparent manner.
- 18. The scrutiniser shall, immediately after the conclusion of voting at the Annual General Meeting, unblock the votes cast through e-voting in the presence of at least two witnesses not in the employment of the company and make, not later than three days of conclusion of the meeting, a consolidated scrutiniser's report of the total votes cast in favour or against, if any, to the Chairman or a person authorised by him in writing who shall countersign the same and the Chairman or a person authorised by him in writing shall declare the result of the voting forthwith.
- 19. The results declared along with the report of the Scrutinizer shall be placed on the website of the Company at <u>www.ramcoindltd.</u> <u>com</u> and on the website of CDSL immediately after the declaration of results by the Chairman or a person authorized by him. The results shall also be immediately forwarded to the BSE Limited and National Stock Exchange of India Limited, Mumbai.
- All grievances connected with the facility for voting by electronic means may be addressed to Mr.Rakesh Dalvi, Sr. Manager, CDSL, A Wing, 25th Floor, Marathon Futurex, Mafatlal Mill Compounds, N M Joshi Marg, Lower Parel (East), Mumbai - 400013 or send an email to helpdesk.evoting@cdslindia.com or call toll free no. 1800 22 55 33.

By Order of the Board

For RAMCO INDUSTRIES LIMITED

P.R. VENKETRAMA RAJA CHAIRMAN (DIN 00331406)

Place : Chennai Date : 22.05.2023

STATEMENT PURSUANT TO SECTION 102 OF THE COMPANIES ACT, 2013

Item no.4

In accordance with the provisions of Section 148 of the Companies Act, 2013 and the Companies (Audit and Auditors) Rules, 2014, the Company is required to appoint a Cost Auditor to audit the cost records of the Company, relating to manufacture of Fibre Cement Products (FCP & CSB) and Cotton Yarn.

On the recommendation of the Audit Committee at its meeting held on 22.05.2023, the Board had approved the appointment of M/s. N. Sivashankaran & Co., Cost Accountants as the Cost Auditors of the Company to audit the Company's Cost Records relating to manufacture of Fibre Cement Products (FCP & CSB) and Cotton Yarn, for the financial year 2023-24. The Board had approved a remuneration of ₹ 2,50,000/- (Rupees Two lakh fifty thousand only) exclusive of GST and Out-of-pocket expenses.

The remuneration to be paid to the Cost Auditor is required to be ratified by the members, in accordance with the provisions of Section 148(3) of the Companies Act, 2013 and Rule 14 of Companies (Audit and Auditors) Rules, 2014.

The Directors recommend the Resolution to the Members for their approval. None of the Directors, Key Managerial Personnel or their relatives are interested in this Resolution.

Details of Director seeking Re-appointment at the 58th Annual General Meeting pursuant to Secretarial Standards on General Meetings

Name of the Director	Shri P.R. Venketrama Raja
Directoir Identification Number (DIN)	00331406
Qualifications	Shri P.R.Venketrama Raja, has a Bachelor's Degree in Chemical Engineering from University of Madras and Masters in Business Administration from University of Michigan, USA. He has been on the Board of M/s. Ramco Industries Limited since 1992. He has more than 3 decades of Industrial Experience with specific knowledge in Textiles, Cement and Information Technology sectors
Terms and conditions of reappointment	Director liable to retire by rotation
Date of First Appointment to the Board	09.03.1992
Shareholding in the Company as on date	62,20,655 Shares of Re. 1/- each
Relationship with other Directors, Manager and other Key Mangerial Personnel of the Company	Shri P.R.Venketrama Raja is the father of Shri P.V.Abinav Ramasubramaniam Raja, Managing Director
No of Meetings of the Board attended during the year	8
Other Directorship as on 31.03.2023	The Ramco Cements Limited
	Rajapalayam Mills Limited
	Ramco Systems Limited
	The Ramaraju Surgical Cotton Mills Limited
	Sri Vishnu Shankar Mill Limited
	Sandhya Spinning Mill Limited
	Sri Sandhya Farms (India) Private Limited
	RCDC Securities and Investments Private Limited
	Nirmala Shankar Farms & Estates Private Limited
	Ram Sandhya Farms Private Limited
	Rajapalayam Textiles Limited
	Ramamandiram Agricultural Estate Private Limited
	Lynks logistics limited
	Ramamandiram Management Consultancy Private Limited
	Rajapalayam Chamber of Commerce and Industry
	Ramco Management Private Limited
Membership and Chairmanships of Committees of the Board	Details given below

SI.No	Name of the Company	Name of Committee	Position Held (Chairman / Member)	
1	The Ramco Cements Limited	Audit Committee	Member	
2	The Ramco Cements Limited	Stakeholders Relationship Committee	Member	
3	The Ramco Cements Limited	Risk Management Committee	Member	
4	The Ramco Cements Limited	Corporate Social Responsibility Committee	Member	
5	Rajapalayam Mills Limited	Stakeholders Relationship Committee	Chairman	
6	Rajapalayam Mills Limited	Corporate Social Responsibility Committee	Chairman	
7	Rajapalayam Mills Limited	Risk Management Committee	Chairman	
8	Rajapalayam Mills Limited	Rights Issue Committee	Chairman	
9	Ramco Systems Limited	Stakeholders Relationship Committee	Chairman	
10	Ramco Systems Limited	Corporate Social Responsibility Committee	Chairman	
11	Ramco Systems Limited	Allotment Committee	Member	
12	Ramco Systems Limited	Fund Raising Committee	Member	
13	Ramco Systems Limited	Risk Management Committee	Chairman	
14	The Ramaraju Surgical Cotton Mills Limited	Stakeholders Relationship Committee	Chairman	
15	The Ramaraju Surgical Cotton Mills Limited	Corporate Social Responsibility Committee	Chairman	
16	Sri Vishnu Shankar Mill Limited	Corporate Social Responsibility Committee	Chairman	
17	Sandhya Spinining Mill Limited	Corporate Social Responsibility Committee	Chairman	

Shri P R Venketrama Raja has given his consent for the Re-appointment

By Order of the Board For RAMCO INDUSTRIES LIMITED

Place : Chennai Date : 22.05.2023 P.R. VENKETRAMA RAJA CHAIRMAN (DIN 00331406)

BOARD'S REPORT

Your Directors have pleasure in presenting their 58th Annual Report and the Audited Accounts of the Company for the year ended 31st March 2023.

FINANCIAL RESULTS

	For the Year ended 31.03.2023 ₹ in lakhs Separate	For the Year ended 31.03.2022 ₹ in lakhs Separate
Total Revenue	1,33,915	1,21,447
Operating Profit : Profit before Interest, Depreciation and Tax (PBIDT)	15,147	19,810
Less : Interest	1,912	853
Profit before Depreciation and Tax (PBDT)	13,235	18,957
Less : Depreciation	3,148	2,931
Add : Exceptional items	307	-
Net Profit/ Loss before Tax (PBT)	10,394	16,026
Less: Provision for Taxation - Current Deferred MAT Credit reversal of earlier years Deferred tax adjustment of Earlier year	2,177 235 384 (1,986)	4,609 724 -
Net Profit / Loss after Tax (PAT)	9,584	10,693
Other Comprehensive Income for the year (Net of Tax)	737	(177)
Total Comprehensive Income for the year (TCI)	10,321	10,516
Movement of Retained earnings	-	-
Opening balance of Retained earning	44,071	34,983
Add: Profit for the year	9,584	10,693
Less: Dividend paid during the year	(867)	-
Less: Transfer to General Reserve	(1,500)	(1,600)
Add : Transfer from FVTOCI Reserve	4,910	(5)
Closing balance of Retained earnings	56,199	44,071

SHARE CAPITAL

At the beginning of the year, the Paid-up Capital of the Company is ₹ 8,66,63,060/- consisting of 8,66,63,060 shares of ₹1/- each. During the year under review, 1,46,000 equity shares of ₹1/- each were allotted on exercise of employee stock options by the employees of the Company. Consequently at the end of the year, the Paid up Capital of the Company had increased to ₹ 8,68,09,060 consisting of 8,68,09,060 shares of ₹1/- each. The Company does not have any scheme for issue of sweat equity to the employees or Directors of the Company.

The details of Employees Stock Option Schemes (ESOS) are provided in this Report.

DIVIDEND

As per the Company's Dividend Distribution Policy, it shall strive to distribute at least 10% of Consolidated Post-Tax Profits as dividend to its shareholders. As per the policy, such decisions should be taken, considering the Company's expansion/ modernisation plans and investment in capital expenditure programmes. In view of the above, the Board of Directors have recommended ₹ 1/- per equity share as dividend for the year 2022-2023 with a cash outflow of ₹ 868.09 lakhs. This constitutes a dividend payout ratio of 9.06%. For the previous year 2021-22, the Company had paid dividend of ₹1.00 per share with an outgo of ₹ 866.64 lacs.

The above recommendation of the dividend by the Directors is in accordance with the "Dividend Distribution Policy" of the company. The Policy is available on the website of the Company under the weblink - http://www.ramcoindltd.com/file/DividendDistributionPolicy. pdf

The Dividend Distribution Policy forms part of this report.

TRANSFER TO GENERAL RESERVES

After appropriations, a sum of ₹ 561.99 crores has been kept as retained earnings of the company and a sum of ₹ 15 crores has been transferred to General Reserve. As on 31-03-2023, the General reserve stands at ₹ 513.73 Crores.

TAXATION

An amount of ₹ 21.77 crores (P.Y ₹ 46.09 crores) towards Current Tax, ₹ 2.35 crores (P.Y ₹ 7.24 crores) towards Deferred tax has been provided for the year under review. Company opted for New tax regime under section 115BAA from the current financial year. Due to this, Deferred tax of ₹ 19.85 Crores has been reversed and unutilized MAT credit of ₹ 3.84 Crores has been expensed.

MANAGEMENT DISCUSSION AND ANALYSIS REPORT

GLOBAL ECONOMY

The global economy in 2022-2023 was characterized by a moderate recovery from the pandemic-induced recession of 2020-2021. Although there were still some challenges and uncertainties, such as ongoing supply chain disruptions and inflationary pressures, many economies were able to regain some of their pre-pandemic momentum.

Regional Performance:

The recovery was uneven across different regions of the world. The Asia-Pacific region, led by China, continued to outperform other regions, with relatively strong growth in GDP and trade. The European Union also experienced a rebound, although at a more modest pace than Asia-Pacific. In contrast, North America faced some headwinds, with a weaker-than-expected recovery due to supply chain disruptions and labour shortages. War in Ukraine continued to disrupt supply chain and tension continuing may further lead to rupture in economy.

Inflation:

Inflationary pressures remained a key concern during this period. Central banks around the world continued to maintain accommodative monetary policies to support growth, but rising commodity prices and supply chain bottlenecks drove up inflation rates in many countries. This led to debates over the appropriate policy response, with some advocating for tighter monetary policies to rein in inflation while others argued for continued support for growth.

Trade:

Trade continued to recover during this period, although it remained subject to disruptions and uncertainties. The pandemic-induced disruptions to global supply chains persisted, and many countries were still struggling to restore their trade volumes to pre-pandemic levels. In addition, there were ongoing tensions between major trading partners, such as the US and China, which could have longer-term implications for the global trading system.

Outlook:

Looking ahead, the global economy is expected to continue its moderate recovery in 2023. However, the pace of the recovery could be impacted by a number of factors, including the trajectory of the pandemic, the persistence of supply chain disruptions, and the actions of major central banks. In addition, geopolitical tensions and trade disputes could continue to pose risks to the global economy.

Indian Economy Outlook - 2022 -2023

The Indian economy in 2022-2023 experienced a moderate recovery from the pandemic-induced slowdown of 2020-2021. The economy showed signs of improvement across multiple indicators, such as GDP growth, inflation, and trade. However, challenges remained, including high unemployment rates, fiscal deficits, and supply chain disruptions.

GDP Growth:

India's GDP growth rate increased from 5.3% in 2021 to an estimated 6.7% in 2022. This growth was supported by a rebound in consumption and investment, with sectors such as manufacturing, services, and construction leading the way. However, the pace of growth was impacted by the resurgence of the pandemic and supply chain disruptions due to Russia - Ukraine war.

Inflation:

Inflationary pressures remained a concern, with consumer prices rising by 6.1% in 2022. This was mainly driven by higher food and fuel prices, as well as supply chain disruptions. The Reserve Bank of India continued to maintain an accommodative monetary policy to support growth, while also keeping a close eye on inflation.

Trade:

India's trade performance improved in 2022, with both exports and imports registering growth. Exports increased by 16.5% while imports grew by 18.1%, driven by sectors such as pharmaceuticals, engineering goods, and textiles. However, the country continued to face challenges in restoring trade volumes to pre-pandemic levels due to ongoing supply chain disruptions and trade tensions with some major trading partners.

Fiscal Deficit:

India's fiscal deficit was estimated to be around 6.8% of GDP in 2022, reflecting the impact of the pandemic on government revenues and expenditures. The government continued to implement measures to support growth, such as increased public spending on infrastructure and social welfare programs. However, there were concerns about the sustainability of the fiscal deficit in the long run.

Unemployment:

India's unemployment rate remained high in 2022, with an estimated rate of 8.8%. The pandemic had a disproportionate impact on certain sectors, such as the informal sector and small businesses, which were hit hard by the lockdowns and reduced demand. The government implemented several measures to boost employment, such as the National Employment Guarantee Scheme and increased investment in job-creating sectors.

Outlook:

Looking ahead, the Indian economy is expected to continue its recovery in 2023, although the pace of growth could be impacted by the trajectory of the pandemic and the effectiveness of government policies. Inflationary pressures and supply chain disruptions could also remain a concern. However, the country's strong fundamentals, such as a large and growing middle class, a young and educated workforce, and a vibrant entrepreneurial ecosystem, provide reasons for optimism about the long-term prospects of the economy. The war in Ukraine has triggered a costly humanitarian crisis that demands a peaceful resolution. At the same time, economic damage from the conflict will contribute to a significant slowdown in global growth in 2022 and add to inflation. Fuel and food prices have increased rapidly, hitting vulnerable populations in low-income countries hardest.

Global growth is projected to slow down from an estimated 6.1 percent in 2021 to 3.6 percent in 2022 and 2023. This is 0.8 and 0.2 percentage points lower for 2022 and 2023 than projected in January. Beyond 2023, global growth is forecast to decline to about 3.3 percent over the medium term. War-induced commodity price increases and broadening price pressures have led to 2022 inflation projections of 5.7 percent in advanced economies and 8.7 percent in emerging market and developing economies—1.8 and 2.8 percentage points higher than projected last January. Multilateral efforts to respond to the humanitarian crisis, prevent further economic fragmentation, maintain global liquidity, manage debt distress, tackle climate change, and end the pandemic are essential.

INDIAN ECONOMY

Asian Development Bank (ADB) said that the Indian economy is projected to grow by 7.5 per cent in the current financial year and the growth would accelerate to 8 per cent in 2023-24. The economic growth in the coming years will be supported by increased public investment in infrastructure and a pickup in private investment, according to the Asian Development Outlook (ADO) 2022, the latest edition of ADB's flagship economic publication.

The outlook assumes sustained progress in COVID-19 vaccinations while also that any new variants of the virus would be of limited severity. It also factors in the impact of Russia's invasion of Ukraine, primarily higher global oil and commodity prices that will contribute to rising inflation and a widening of the current account deficit, ADB said in the report.

"India is on the path to a sustained economic recovery, thanks to the vigorous countrywide drive to deliver safe and wide-reaching COVID-19 vaccinations, which helped to reduce the severity of the third pandemic wave with minimal disruptions to mobility and economic activity," said ADB Country Director for India Takeo Konishi Global Economy.

OUTLOOK

The Increasing government funding in public infrastructure is expected to encourage growth and attract private investment through a strong multiplier effect in the industry. The availability of budgetary space to ramp up capital spending, advantage from supply-side reforms, regulatory relaxation, and continued export growth will also contribute to growth in 2023-24. As per IMF's World Economic Outlook projections, India's real GDP is projected to grow at 7.1% in 2023-24, which is expected to make India the fastest growing major economy in the world.

REVIEW OF OPERATIONS AND CURRENT TRENDS

A. BUILDING PRODUCTS DIVISION:

PRODUCT		ICTION n M.T.	SAL Qty. in		TURNOVER ₹ in Lakhs		
	31.03.23	31.03.22	31.03.23	31.03.22	31.03.23	31.03.22	
Fibre Cement Sheets	7,17,979	6,52,460	7,01,812	6,73,621	84,594	76,551	
Fibre Cement Boards	1,04,614	85,795	1,03,527	87,018	23,855	18,047	

(a) Fibre Cement (FC) Sheets:

During the year under review, the Sales quantity of FC Sheets grew by around 6% compared to previous year and the Industry reportedly had a static growth for the year. Specific Markets in East and West registered a strong growth. New geographical markets for sales are being explored amid stiff competition. Competition is seen emerging from "Single plant Regional Operators". Projects in West had a muted growth compared to previous year.

Distribution width and depth was the growth engine last year and will continue to remain for the year as well. Taluk level dealer appointment has augmented our distribution. Sales Realisation was up by 5%, where we constantly adjusted the market selling price basis demand.

There was demand noticed in specific segments of industries viz. Tiles, Ceramics & Poultry for roofing requirements. Depreciation of Rupee also affected the raw material's cost.

Consistent and Judicious usage of raw materials and supplier negotiations helped to partially mitigate the impact. Strong correlation in sales was noticed when the prices of substitutes went up. Seeding of Colour Sheets in existing distribution network is expected to help build new segment.

Promotional efforts are vigorously taken to explore new potential areas with more customized products. Greencor, Non-Asbestos roofing sheets have been well accepted in the market and sales has been in encouraging state.

Ukraine war has affected the supply chain logistics with respect to fibre, resulting in increased costs, thereby affecting the margins.

(b) Fibre Cement Boards :

The Non Asbestos Category grew by 14% in Volume and 31% in Value.

While Hicem witnessed a marginal growth of 2% in volume, Hilux witnessed a healthy growth of 36% in volume over 2021-22, New Products like HIDEN (High Density Fibre Cement Boards), Hilux lite (Low Density Calcium Silicate Tiles) are being launched and are expected to bring additional top and bottom line revenue. Also launched GI Sections and Frames for false ceilings in the brand name of Hilux – Premium as many customers expressed this as a key requirement to a bundled solution from RAMCO. The initial response has been good and the product has been received well. While there have been cost increase in input materials, the Company has been able to pass on the same.

New digital campaigns have been planned for the year 2023-24, which will help to penetrate new markets and particularly Tier 2 Cities/ Towns. Special focus has been brought in for appointment of channel partners in Second Tier towns which will bring in additional volumes. In line with Balanced Score card Objectives, a calendar of activities has been drawn up, for improved demand generation.

Exports: New partners have been appointed in, US, UK and Canada for NA and this will ensure better product spread and penetration.

6 New Export markets have been added and Export Sales has been getting back to the earlier levels. Certifications like SABS, KIWA and BBA will help in getting additional volumes in markets like Africa and UK. We are now in the process of getting the products certified for the US and Canada markets.

Ramco SmartBuild Tech Services offering complete solutions and awareness in Green Dry Construction was started in September 2017 currently having a promising venture of approximately ₹ 25 Crores of business, expected in FY 2023-2024 through Turnkey Projects.

Ramco SmartBuild Tech Services delivered design for Government Projects and our Products are Specified in Tender / BOQ which eventually enhances sale of Hilux, Hicem and Hiden through marketing channels. Smartbuild Team also provides Design / Technical Support to various Dry Construction Projects in Domestic and export markets.

Ramco Smartbuild team conducts Product awareness campaigns in various locations in association with Builders Association of India, Architects Association of India, Indian Green Building Council, Civil Engineers Associations etc., to promote Green Dry Constructions.

Ramco SmartBuild offers Technical Methodologies using G I Frames, LGSF (Light Gauge Steel Frame), Hybrid Structures in Dry Wall Partition, Fire Rated Partitions, False Ceiling, in various locations.

Ramco SmartBuild and R&D Teams are jointly working in Development of Rapid Construction methodologies, Portable Structures, Prefab Dry Wall Panels and Factory Engineered Buildings.

(c) Fibre Cement Pressure Pipes:

Lease agreement with M/s Kanoria Sugar and General Manufacturing Company Limited got over and old machineries have been sold during the year.

B. WIND MILLS:

During the Financial Year 2022-23, the Wind energy was good with increase of 16% compared to last year, from the existing 15 Wind Mills.

Position regarding Wind Mills was as follows: -

Total Capacity Installed: 16.73 MWTotal Units generated: 268 Lakh Units (P.Y: 232 Lakh Units)Income earned: ₹1,645 Lakhs (P.Y: ₹ 1,389 Lakhs)(by generation/sale of power)

C. COTTON YARN DIVISION - SRI RAMCO SPINNERS :

Production and Sales :

During the year 2022-23, the Unit had produced 33.19 Lakh Kgs. of Cotton Yarn as compared to 30.52 Lakh Kgs. produced during the previous year.

The Unit had sold Yarn at 34.94 Lakh Kgs. (including traded yarn) during the year under review as against 35.09 Lakh Kgs. during the year 2021-22.

The cotton production in India for the cotton season 2021-22 (October to September) dropped to 307 Lakh bales (170 Kgs) as against 360 Lakh bales produced in the previous cotton season, resulted in a 14% lower production which is the lowest cotton production in India in the last 14 years. The major reason for lower crop size was due to low yield of cotton in main cotton growing centres due to unseasonal rainfall and an extended monsoon. As a result, the cotton prices were pushed to an 11-year high and prevailed at an elevated level throughout the cotton season that ended on 30-09-2022.

The recovery of demand for textile products during the last year could not be sustained for long due to various factors like an increase in the cotton prices, geopolitical conditions and high inflation across the globe. During the year under review, the performance of the Cotton yarn division is moderate when compared to previous year. To combat these challenges, the Company is continuously monitoring various process parameters and implementing various system controls to deliver consistent quality of yarn. Reduction in power cost, due to implementation of energy savings measures and decrease of manpower cost on account of Automation of machineries, contributed during the year 2022-23.

Expecting the Cotton Prices will come down and increase in yarn prices, your Directors are hopeful in achieving good results during the year 2023-24.

The Company is taking various steps to expand its market presence both in domestic and international markets and hope to achieve higher volume of sales in value added yarns in the forthcoming years and hope to achieve better performance during the year 2023-24.

D. OVERSEAS OPERATIONS OF SUBSIDIARIES - SRI RAMCO LANKA (PRIVATE) LIMITED AND SRI RAMCO ROOFINGS LANKA (PRIVATE) LIMITED, SRI LANKA:

At a Consolidated level of both the Companies, the Net Sales were SLR 71,955 lakhs (INR 16,384 lakhs) as against SLR 82,752 lakhs (INR 30,362 lakhs) during the corresponding previous year.

In accordance with Rule 5 of Companies (Accounts) Rules, 2014, a statement containing the salient features of the Financial Statements of the subsidiaries is attached in Form AOC-1 as Annexure -1 to the Board's Report.

The Company has no material subsidiaries.

CONSOLIDATED FINANCIAL STATEMENTS:

The Company has 6 Associate Companies viz. The Ramco Cements Limited, Rajapalayam Mills Limited, Ramco Systems Limited, Ramco Industrial and Technology Services Limited, Madurai Trans Carrier Limited and Lynks Logistics Limited.

As per provisions of Section 129(3) of the Companies Act, 2013 and Regulation 34 of SEBI (Listing Obligations and Disclosure Requirements) Regulations, 2015 [SEBI(LODR)], Companies are required to prepare Consolidated Financial Statements of its subsidiaries and Associates to be laid before the Annual General Meeting of the Company. Accordingly, the Consolidated Financial Statements incorporating the accounts of Subsidiary Companies and Associate Companies along with Auditors' Report thereon, forms part of this Annual Report.

As per Section 136(1) of the Companies Act, 2013 the financial statements including consolidated financial statements are available at the Company's website at the following link at http://www.ramcoindltd.com/financial_performance.html

Separate audited accounts in respect of the subsidiary companies are also made available at the Company's website. The Company shall provide a copy of separate audited financial statements in respect of its subsidiary companies to any shareholder of the Company who asks for it.

The consolidated net profit after tax of the Company amounted to ₹ 106.14 crores for the year ended 31st March, 2023 as compared to ₹ 126.52 crores of the previous year.

The Consolidated Total Comprehensive Income for the year under review is ₹ 131.18 crores as against ₹ 301.02 crores of the previous year

Key Financial Ratios

SI No	Particulars	2022-23	2021-22	Formula adopted	Variation	Reasons where the variance is over 25%
1	Debtors Turnover Ratio (days)	24	32	365 days/(Revenue from sale of Products / Average Trade Receivables)	-25%	Efficient receivable management
2	Inventory Turnover Ratio (days)	131	111	365 days/(Revenue from sale of Products / Average Inventories)	18%	-
3	Interest Coverage Ratio	8.08	23.22	EBITDA/(Interest + Interest Capitalised)	-65%	Due to Less Operating Cash Profit and increase in Finance Cost
4	Debt Service Coverage Ratio	4.24	7.79	(EBITDA-Current Tax)/(Principal repayment + Total Interest)	-46%	Due to Less Operating Cash Profit and increase in Finance Cost
5	Current Ratio	1.48	1.36	Total Current Assets/Total Current Liabilities	9%	-
6	Debt-Equity Ratio	0.04	0.03	Long Term Debt / Total Equity	33%	The variation is due to increased Long Term Borrowings
7	Operating Profit Margin	8%	14%	Operating Profit Before Tax / Net Income from Operation	-43%	Decrease in Operationa margin
8	Net Profit Margin	7%	9%	Net Profit after Tax / Total Income	-22%	-
9	Return on Networth	13%	13%	(Total Comprehensive Income + Interest) / Average Net worth	0%	-
10	Total Debt / EBITDA	2.03	1.13	Total Debt / EBITDA	80%	Increase in Borrowings
11	Return on Capital Employed	10%	10%	Total Comprehensive Income + Interest / (Average of Equity plus Total Debt)	0%	-
12	Price Earnings Ratio	11.23	17.08	Market price per share as at 31 st March / Earning per share	-34%	Decrease in Market price and Earnings

EBITDA denotes Operating Profit Before Tax + Interest + Depreciation & Amortisation



DIRECTORS:

Pursuant to rule 8(5) (iii) of the Companies (Accounts) Rules, 2014, it is reported that, there have been no changes in the Directors and Key Managerial Personnel during the year under review and after the end of the year and upto the date of the report.

In accordance with the Section 152 and other applicable statutory provisions of the Companies Act, 2013, and the Company's Articles of Association, Shri P. R. Venketrama Raja, Director, retires at the ensuing Annual General Meeting and being eligible, has offered himself and seeks for his re-appointment, which was recommended by Nomination and Remuneration Committee and Ordinary resolution has also been included in the Notice convening the 58th Annual General Meeting for the approval of members.

The Independent Directors hold office for a fixed term of 5 years and are not liable to retire by rotation. The Company has received necessary declarations from all the Independent Directors of the Company under Section 149(7) of the Companies Act, 2013 that they meet the criteria of independence as laid down under Section 149(6) of the Companies Act, 2013.

Independent Directors have complied with the code for Independent Directors prescribed in Schedule IV to the Act.

The Company had formulated a code of conduct for the Directors and Senior Management Personnel and the same has been complied with.

The Audit Committee has five members, out of which four are Independent Directors. Pursuant to Section 177(8) of the Companies Act, 2013 it is reported that there has not been an occasion, where the Board had not accepted any recommendation of the Audit Committee.

In accordance with Section 178(3) of the Companies Act, 2013 and based upon the recommendation of the Nomination and Remuneration Committee, the Board of Directors has approved a policy relating to appointment and remuneration of Directors, Key Managerial Personnel and Other Employees.

As per Provision to Section 178(4), the salient features of the Nomination and Remuneration Policy should be disclosed in the Board's Report. Accordingly, the following disclosures are given:

Salient Features of the Nomination and Remuneration Policy:

The objective of the Policy is to ensure that -

- (a) the level and composition of remuneration is reasonable and sufficient to attract, retain and motivate directors of the quality required to run the company successfully;
- (b) relationship of remuneration to performance is clear and meets appropriate performance benchmarks;
- (c) remuneration to directors, key managerial personnel and senior management shall be appropriate to the working of the company and its goals and to carry out any other function as is mandated by the Board from time to time and / or enforced by any statutory notification, amendment or modification, as may be applicable.

The Nomination and Remuneration Committee and this Policy are in compliance with the Companies Act, 2013 and LODR.

The web address of the Policy is - https://www.ramcoindltd.com/file/Investors/Policies/Nomination_and_Remuneration_Policy.pdf

As required under Regulation 25(7) of SEBI (LODR) Regulations, the Company has programmes for Familiarisation for the Independent Directors about the nature of the Industry, Business model, roles, rights and responsibilities of Independent Directors and other relevant information. As required under Regulation 46(2)(i) of SEBI (LODR) Regulations the details of the Familiarisation Programme for Independent Directors are available at the Company's website, at the following link at http://www.ramcoindltd.com/file/Investors/Board_of_Directors/2022-2023/Directors%20FAMILIARISATION%20PROGRAMME%202022-23.pdf

The details of the familiarization programme are explained in the Corporate Governance Report also.

BOARD EVALUATION

Pursuant to Section 134(3)(p) of the Companies Act, 2013, and Regulation 25(4) of SEBI (LODR) Regulations, Independent Directors have evaluated the quality, quantity and timeliness of the flow of information between the Management and the Board, Performance of the Board as a whole and its Members and other required matters.

Pursuant to Schedule II, Part D of SEBI (LODR) Regulations, the Nomination and Remuneration Committee has laid down evaluation criteria for performance evaluation of Independent Directors, which will be based on attendance, expertise and contribution brought in by the Independent Director at the Board and Committee Meetings, which shall be taken into account at the time of reappointment of Independent Director.

Pursuant to Regulation 17(10) of LODR, the Board of Directors have evaluated the performance of Independent Directors and observed the same to be satisfactory and their deliberations beneficial in Board / Committee meetings.



Pursuant to Regulation 4(2)(f)(ii)(9) of LODR, the Board of Directors have reviewed and observed that the evaluation framework of the Board of Directors was adequate and effective.

The Board's observations on the evaluations for the year under review were similar to their observations for the previous year. No specific actions have been warranted based on current year observations. The Company would continue to familiarise its Directors on the industry, technological and statutory developments, which have a bearing on the Company and the industry, so that Directors would be effective in discharging their expected duties.

MEETINGS

During the year, eight Board meetings were held. In accordance with Clause 9 of Secretarial Standard 1, the details of number and dates of Meetings of the Board and Committees held during the financial year indicating the number of meetings attended by each Director are given in the Corporate Governance Report.

SECRETARIAL STANDARDS

The Directors have devised proper systems to ensure compliance with the provisions of all applicable Secretarial standards and that such systems are adequate and operating effectively.

PUBLIC DEPOSITS

The Company had no fixed deposits. The Company has decided not to accept fresh deposits from 01.04.2014 and to avail the option provided under Section 74 of the Companies Act, 2013 and repaid all the existing deposits together with the accrued interest thereon by complying with the formalities required in this regard.

ORDERS PASSED BY THE REGULATORS

Pursuant to Rule 8 (5) (vii) of Companies (Accounts) Rules, 2014 it is reported that no significant and material orders have been passed by the Regulators or Courts or Tribunals impacting the going concern status and Company's operations in future.

INTERNAL FINANCIAL CONTROLS

In accordance with Section 134(5)(e) of the Companies Act, 2013, the Company has Internal Financial Controls Policy by means of Policies and Procedures commensurate with the size & nature of its operations and pertaining to financial reporting. In accordance with Rule 8(5)(viii) of Companies (Accounts) Rules, 2014, it is hereby confirmed that the Internal Financial Controls are adequate with reference to the financial statements.

PARTICULARS OF LOANS, GUARANTEES AND INVESTMENTS

Pursuant to Section 186(4) of the Companies Act, 2013 the details of Loans, Guarantees and Investments along with the purposes are provided under Notes No.08, 09,40 and 45 of Notes to the separate Financial Statements.

AUDITS

STATUTORY AUDIT

As per the provisions of Section 139 of the Companies Act, 2013 M/s.Ramakrishna Raja and Co., Chartered Accountants, (FRN:005333S) and M/s.SRSV & Associates, Chartered Accountants, (FRN:015041S), who have been appointed as the Statutory Auditors of the company at the 52nd Annual General Meeting, were re-appointed at the 57th Annual General Meeting of the Company for another and second term of 5 years. No change is proposed in the Auditors for the Company.

In accordance with Regulation 33(1)(d) of SEBI (LODR) Regulations 2015, the Auditors have submitted the necessary certificates issued by Peer Review Board of the Institute of Chartered Accountants of India.

The report of the Statutory Auditors for the year ended 31st March, 2023 does not contain any qualification, reservation or adverse remark. No fraud has been reported by the Company's Auditors.

COST AUDIT

As per Rule 3 of Companies (Cost Records and Audit) Rules, 2014 the company is required to maintain cost records and accordingly such records and accounts are made and maintained.

The Board of Directors at their meeting held on 22.05.2023, as recommended by Audit Committee, had approved the appointment of M/s N.Sivashankaran & Co, Cost Accountants as the Cost Auditors of the Company to audit the Company's Cost Records relating to manufacture of Fibre Cement Products (FCP & CSB) and Cotton Yarn for the year 2023-24 at a remuneration of ₹ 2,50,000/- (Rupees Two lakhs fifty thousand only) exclusive of GST and out of pocket expenses.

The remuneration of the Cost Auditor is required to be ratified by the members in accordance with the provisions of Section 148(3) of the Companies Act, 2013 and Rule 14 of Companies (Audit and Auditors) Rules, 2014. Accordingly, the matter relating to their remuneration had been included in the Notice convening the 58th Annual General Meeting scheduled to be held on 10th August, 2023, for ratification by the Members.

The Cost Audit Report for the financial year 2021-22 due to be filed with Ministry of Corporate Affairs by 30.09.2022 had been filed on 16.08.2022. The Cost Audit Report for the financial year 2022-23 is due to be filed within 180 days from the closure of the financial year and will be filed with the MCA, within 30 days thereof.

SECRETARIAL AUDIT

M/s S. Krishnamurthy & Co., Company Secretaries, has been appointed to conduct the Secretarial Audit of the Company. Pursuant to the provisions of Section 204 (1) of the Companies Act, 2013 the Secretarial Audit Report submitted by the Secretarial Auditors for the year ended 31st March, 2023 is attached as **Annexure - 2.** The report does not contain any qualification, reservation or adverse remark.

EXTRACT OF ANNUAL RETURN

In accordance with Clause 22 of Secretarial Standard on Report of the Board of Directors (SS 4), a copy of the Annual Return in Form MGT -7 for the year ended 31st March 2022 has been placed on the website of the Company and the web link of such Annual Return is https://www.ramcoindltd.com/file/Investors/Annual_Returns/2021-22/AnnualReturns20212022.pdf

CORPORATE GOVERNANCE

The Company has complied with the requirements regarding Corporate Governance as stipulated in LODR. As required under Schedule V (C) of LODR, a report on Corporate Governance being followed by the Company is attached as **Annexure - 3**.

No complaints had been received pertaining to sexual harassment, during the year under review. The relevant statutory disclosure pertaining to the Sexual Harassment of Women at Workplace (Prevention, Prohibition and Redressal) Act, 2013, are available at Point No: 10(I) of Corporate Governance Report.

As required under Schedule V (E) of LODR, a Certificate from the Statutory Auditors of the Company confirming the compliance of conditions of Corporate Governance is attached as Annexure - 4.

As required under Regulation 34(3) read with Schedule V Para C (10)(i) of LODR, Certificate from the Secretarial Auditor that none of the Company's Directors have been debarred or disqualified from being appointed or continuing as directors of Companies, is enclosed as **Annexure - 5**.

CORPORATE SOCIAL RESPONSIBILITY POLICY:

In terms of Section 135 and Schedule VII of the Companies Act, 2013, the Board of Directors have constituted a Corporate Social Responsibility (CSR) Committee and adopted a CSR Policy which is based on the philosophy that "As the Organisation grows, the Society and Community around it also grows."

The Company has undertaken various projects in the areas of education, health, rural development, water and sanitation, promotion and development of traditional arts, protection of national heritage, livelihood enhancement projects etc., largely in accordance with Schedule VII of the Companies Act, 2013.

The CSR obligation pursuant to Section 135(5) of the Companies Act, 2013, for the year 2022-23 is ₹ 214.95 lakhs (after adjusting previous year 2021-22 excess of ₹ 27.61 lakhs from ₹ 242.56 lakhs which is 2% of average net profit of past 3 years for the year 2022-23). As against this, the Company has spent ₹ 261.84 lakhs on CSR. CSR Committee recommended to carry forward and set off the excess amount spent to the tune of ₹ 46.89 lakhs to the financial year 2023-24. Also the Company had spent a sum of ₹ 21.66 lakhs on other social causes which do not qualify under the classifications listed out in Schedule VII of the Companies Act, 2013. The Annual Report on CSR activities as prescribed under Companies (Corporate Social Responsibility Policy) Rules, 2014 is attached as Annexure - 6.

VIGIL MECHANISM/ WHISTLE BLOWER POLICY

In accordance with Section 177(9) and (10) of the Companies Act, 2013 and Regulation 22 of LODR, the Company has established a Vigil mechanism and has a Whistle Blower Policy. The Policy provides the mechanism for the receipt, retention and treatment of complaints and to protect the confidentiality and anonymity of the stakeholders. The complaints can be made in writing to be dropped into the Whistle Blower Drop Boxes or through E-Mail to dedicated mail IDs. The Corporate Ombudsman shall have the sole access to these. The Policy provides to the complainant access to the Chairman of the Audit Committee. The web link for the Vigil Mechanism is disclosed in the Corporate Governance Report.

RISK MANAGEMENT POLICY

Pursuant to Section 134 (3) (n) of the Companies Act, 2013 and Regulation 17(9) of LODR, the Company has developed and implemented the Risk Management Policy. The policy envisages identification of risk and procedures for assessment and strategies to mitigate/ minimisation of risk thereof. The Risk Management Policy of the Company is available at the Company's website, at the following weblink:http://www.ramcoindltd.com/file/RISK_MANAGEMENT_POLICY_RIL.pdf

RISK MANAGEMENT

The Company's Risk Management System is designed to identify the potential risks that can impact the business and device a framework for its mitigation along with periodical reviews to reflect changes in market conditions and the company's activities. The Company's Board of Directors has the overall responsibility of the establishment and oversight of risk management framework. The Audit Committee and Risk Management Committee periodically review the execution of risk management plan and advice the Management wherever necessary.

RELATED PARTY TRANSACTIONS

Prior approval / omnibus approval is obtained from the Audit Committee for all Related Party transactions and the transactions are also periodically placed before the Audit Committee for its approval. The particulars of contracts entered into by the Company during the year under review as per Form AOC 2 is enclosed as **Annexure - 7**.

No transaction with the related party is material in nature except transaction with Raja Charity Trust which was approved by Shareholders at 56th Annual General Meeting held on 19.08.2021, in accordance with Company's "Related Party Transaction Policy" and Regulation 23 of LODR.

In accordance with Ind AS-24, the details of transactions with the related parties are set out in the Disclosures forming part of Financial Statements.

As required under Regulation 46 (2) (g) of LODR, the Related Party Transaction Policy is disclosed in the Company's Website and its weblink is -https://www.ramcoindltd.com/file/Investors/Policies/RELATED_PARTY_TRANSACTION_POLICY_RIL_29012020.pdf

As required under Regulation 46(2)(h) of LODR, the Company's Material Subsidiary Policy is disclosed in the Company's website and its weblink is - https://www.ramcoindltd.com/file/MATERIAL_SUBSIDIARY_POLICY_RIL.pdf

MATERIAL CHANGES SINCE 1ST APRIL 2023

There have been no other material changes affecting the financial position of the company between the end of the financial year and till the date of this report.

FUTURE OUTLOOK

The world is going through volatile economic situation on account of continuation of War between Russia and Ukraine. Indian Economy is working out alternatives consequent to sanctions imposed on Russia on account of the war. The crude prices also have been stable last year due to purchase from Russia. Your Company's raw material is partly met out of mines in Russia and the sanctions have affected the availability due to supply chain disruptions. Your company is taking up adequate measures to ensure availability of raw materials to feed the production.

New construction activity has picked up in the rural markets post Covid waves, largely because of good monsoon / harvest and push given by the Government through its spending. The Commodity prices such as Steel also has gone up during the year. However, the cyclical price movements of steel and other commodities has made trade watchful on inventories.

The construction industry in India is expected to grow steadily over the next four quarters. Rural demand is also expected to sustain on the back of higher rural incomes witnessed in FY 2023-24 and by positive farm sentiment with timely rabi sowing and favourable groundwater and reservoir levels, which are likely to boost rabi yields. With favorable monsoon in 2023 -24 in most parts of the country the outlook for Kharif crop too looks promising. PMAY-G is expected to sustain momentum as it utilizes its potential to engage rural workforce and drive rural employment. Sufficient cash inflow in the rural economy could commensurate in rural infrastructure creation thus augmenting cement demand.

As we are well positioned in the rural markets, we expect to reap the benefit of demand growth there. This is driven by focussed distribution efforts. The Union Budget for the year 2023-24 focused on uplifting of the rural economy, strengthening of the agriculture sector, annual cash incentive for small farmers, infrastructure creation and MSME Sector which would augur well for the industry.

Your Company is prepared to meet the demand of the products and is taking initiatives to increase the market especially in Boards business. USD-INR volatility could be a dampener for the profitable growth.

Continuation of political and economic crisis in Sri Lanka is also affecting the sale volume of the company. Inflation is continuing at high level thereby increasing the input costs. The subsidiary companies' have adequate stocks to ensure the current production. Your

Company is keenly watching the situations and is taking appropriate steps to ensure that Subsidiary Companies' plants situated in Sri Lanka are operating.

CONSERVATION OF ENERGY, TECHNOLOGY ABSORPTION AND FOREIGN EXCHANGE EARNINGS AND OUTGO

Pursuant to Section 134(3) (m) of the Companies Act, 2013 and Rule 8(3) of Companies (Accounts) Rules, 2014 the information relating to Conservation of Energy, Technology Absorption and Foreign Exchange Earnings and Outgo is attached as **Annexure -8**.

PARTICULARS OF EMPLOYEES AND RELATED DISCLOSURES

The disclosures with respect to remuneration as required under Section 197 of the Companies Act, 2013 read with Rule 5(1) of Companies (Appointment and Remuneration of Managerial Personnel) Rules, 2014 is attached as annexure - 9.

The Statement containing names of the top ten employees in terms of remuneration drawn and the particulars of employees as required under Section 197(12) of the Companies Act, 2013 read with Rule 5(1) of Companies (Appointment and Remuneration of Managerial Personnel) Rules, 2014, is provided in a separate Annexuere forming part of this report.

However, the annual report is being sent to the Members, excluding the aforesaid Annexure. In terms of Section 136 of the Companies Act, 2013, the said Annexure is open for inspection. Any Member interested in obtaining a copy of the same may write to the Company Secretary.

EMPLOYEE STOCK OPTION SCHEME (ESOS)

At the Annual General Meeting held on 19.08.2021 the Members had approved the following Employee Stock Option Schemes :

Name of the Scheme	Total No of Options	Exercise Price	Vesting Period	Maximum Term	Source	Variation in terms
ESOS 2021- Plan A	5,00,000	₹1/- per share	One year from the date of grant	On or before 31 st December of the Immediately succeeding financial year in which the vesting was done	Primary	Nil
ESOS 2021- Plan B	5,00,000	₹ 30/- per share	One year from the date of grant	On or before 31 st December of the Immediately succeeding financial year in which the vesting was done	Primary	NII

The purpose of this plan is to facilitate Eligible Persons (Employees with Long Service and Contributed to the growth of the Company) through ownership of shares of the Company to participate and gain from the Company's performance, thereby acting as a suitable reward. Participation in the ownership of the Company, through share based compensation schemes will be a just reward for the employees for their continuous hard work, dedication and support, which has led the Company to be what it is today.

The Plan is intended to:

- * Create a sense of ownership within the organisation;
- * Encourage Employees to continue contributing to the success and growth of the organisation;
- * Retain and motivate Employees;
- * Reward Eligible persons to align their performance with Company objectives;
- * Align interest of Eligible Persons with those of the organisation.

The above said Schemes are in compliance with the SEBI Regulations. The Company had obtained In-Principle approval for the schemes from National Stock Exchange of India Limited and BSE Limited, where the company's shares are listed. In line with the conditions mentioned in the In-Principle approval issued by National Stock Exchange of India Limited and BSE Limited, the scheme was modified in line with SEBI (Share Based Employee Benefits and Sweat Equity) Regulations, 2021 ["SBEB and SE Regulations"] 2021, by the shareholders at the 57th AGM held on 10-08-2022.

A Certificate from the Company's Secretarial Auditors, with respect to implementation of the above Employee Stock Option Schemes in accordance with SEBI (Share Based Employee Benefits and Sweat Equity Regulations, 2021) Guidelines and resolution passed by the Members of the Company, has been received and same is attached as **Annexure -10**.



Details regarding the above mentioned schemes along with their status are given below:

Name of the Scheme	Total No of Options	Exercise Price	No of Options vested	No of Options exercised	No of Options in force
Employee Stock Option Scheme 2021 - Plan A (ESOS 2021 - PLAN A)	5,00,000	₹1/-	1,33,500	1,33,500	3,66,500
Employee Stock Option Scheme 2021 - Plan B (ESOS 2021 - PLAN B)	5,00,000	₹ 30/-	12,500	12,500	4,87,500

The details as required under part F of Schedule I read with regulation 14 of SEBI (Share Based Employee Benefits and Sweat Equity Regulations, 2021) are disclosed on the company's website and the weblink is given below: https://www.ramcoindltd.com/esos.html

INDUSTRIAL RELATIONS & PERSONNEL

Industrial relations continue to be cordial and harmonious at all the Units. Employees at all levels are extending their fullest cooperation for the various cost reduction measures of the Company. There is a special thrust on Human Resources Development with a view to promoting creative and group effort.

CREDIT RATING

The ratings for the Company's borrowing are available in Corporate Governance Report.

SHARES

The Company's shares are listed in BSE Limited and National Stock Exchange of India Limited and the Annual Listing Fees have been paid for the F.Y. 2023-24 respectively.

INVESTOR EDUCATION AND PROTECTION FUND (IEPF)

Dividend amount remaining unclaimed/unpaid for a period of over 7 years was transferred to IEPF as detailed below:

Dividend Details	Amount Transferred - ₹	Date of Transfer to IEPF
Dividend for the year 2014-2015	1,33,386	04-10-2022
Dividend for the year 2015-2016	2,24,022	16-03-2023

Shares corresponding to the said dividend were transferred to IEPF, as detailed below:

No. of Shares	Date of Transfer to IEPF
9,429	01-11-2022
6,868	06-04-2023

Year wise amount of unpaid /unclaimed dividend lying in the unpaid account and corresponding shares, which are liable to be transferred to IEPF and due dates for such transfer, are tabled below:

Year	Type of Dividend	Date of Declaration of Dividend	Last Date for Claiming Unpaid Dividend	Due Date for Transfer to IEP Fund	No. of Shares of ₹ 1/- each	Amount of unclaimed / unpaid Dividend as on 31-03-2023
2016-17	Dividend	04-08-2017	03-08-2024	02-09-2024	3,88,263	1,94,131.50
2017-18	Dividend	03-08-2018	02-08-2025	01-09-2025	2,79,067	1,39,533.5
2018-19	Dividend	08-08-2019	07-08-2026	06-09-2026	2,25,688	1,12,844.00
2019-20	Dividend	03-03-2020	02-03-2027	01-04-2027	3,68,758	1,84,379.00
2020-21	Dividend	12-03-2021	11-03-2028	10-04-2028	2,32,786	2,32,786.00
2021-22	Dividend	10-08-2022	09-08-2029	08-09-2029	4,01,969	4,01,969.00

DIRECTORS' RESPONSIBILITY STATEMENT

Pursuant to Section 134(5) of the Companies Act, 2013 the Directors confirm that

They had followed the applicable accounting standards along with proper explanation relating to material departures if any, in the preparation of the annual accounts for the year ended 31st March, 2023;

They had selected such accounting policies and applied them consistently and made judgements and estimates that are reasonable and prudent so as to give a true and fair view of the state of affairs of the Company as on 31st March, 2023 and of the profit of the Company for the year ended on that date;

They had taken proper and sufficient care for the maintenance of adequate accounting records in accordance with the provisions of this Act for safeguarding the assets of the Company and for preventing and detecting fraud and other irregularities;

They had prepared the annual accounts on a going concern basis;

They had laid down internal financial controls to be followed by the Company and that such financial controls are adequate and were operating effectively; and

They had devised proper systems to ensure compliance with the provisions of all applicable laws and that such systems were adequate and operating effectively.

RESEARCH AND DEVELOPMENT EFFORTS

During the year, the Company continued with Research and Development efforts in respect of economical mix and non-conventional fibres in Production technology for manufacture of Fibre Cement Sheets, Calcium Silicate Boards, Fibre Cement Boards and non-Asbestos roofing sheets.

ACKNOWLEDGEMENT

The Directors are grateful to the various Departments and agencies of the Central and State Governments for their help and cooperation. They are thankful to the Financial Institutions and Banks for their continued help, assistance and guidance. The Directors wish to place on record their appreciation of employees at all levels for their commitment and their contribution.

> On behalf of the Board of Directors For RAMCO INDUSTRIES LIMITED

Place : Chennai Date : 22.05.2023 P.R. VENKETRAMA RAJA CHAIRMAN



Annexure - 1

FORM AOC - 1

[Pursuant to Section 129(3) of the Companies Act, 2013 read with Rule 5 of Companies (Accounts) Rules, 2014] Statement containing Salient features of the financial statement of subsidiaries / associate companies

PART A - SUBSIDIARY COMPANIES

		For	₹ In Lakhs eign Currency - in Lak	hs
Particulars		1		2
Name of the Subsidiary Company	Currency	Sri Ramco Lanka (Private) Limited	Sri Ramco Roofings Lanka (Private) Limited	Sudharsanam Investments Limited
Company incorporated in		Sri Lanka	Sri Lanka	India
Reporting currency and Exchange rate as on the la	st date of the relev	ant Financial year in t	he case of foreign sub	osidiaries
Share capital	INR	1,365.32	4,270.29	425.00
	SLR	2,300.02	10,150.43	
Reserves & Surplus	INR	8,564.52	2,340.89	686.71
	SLR	28,927.54	14,867.91	-
Total Assets	INR	11,113.59	8,947.83	1,307.88
	SLR	35,895.32	34,232.20	-
Total Liabilities	INR	1,183.75	2,336.65	196.17
	SLR	4,667.76	9,213.86	-
Investments	INR	4,216.02	-	1,286.25
	SLR	10,021.41	-	
Turnover	INR	9,436.28	8,049.17	89.48
	SLR	41,441.74	35,349.91	
Profit Before Taxation	INR	1,656.46	1,640.50	78.57
	SLR	7,150.76	6,882.10	
Provision for Taxation	INR	363.14	361.10	19.77
	SLR	1,594.85	1,585.87	
Profit after taxation	INR	1,293.32	1,279.40	58.80
	SLR	5,555.91	5,296.23	
Proposed Dividend	INR	-	-	
	SLR	-	-	
Percentage of Shareholding		99.99%	1.27%	100%
As on 31-03-2023 : 1 SLR = ₹ 0.2277				



Annexure - 1

FORM AOC - 1

[Pursuant to Section 129(3) of the Companies Act, 2013 read with Rule 5 of Companies (Accounts) Rules, 2014] Statement containing Salient features of the financial statement of Subsidiaries / Associate companies

PART B - ASSOCIATE COMPANIES

Particulars	2022-23	2022-23	2022-23	2022-23	2022-23	2022-23
Name of the Associate Company	The Ramco Cements Limited	Rajapalayam Mills Limited	Ramco Systems Limited	Ramco Industrial and Technology Services Limited	Madurai Trans Carrier Limited	Lynks Logistics Limited
Latest audited Balance Sheet date	31-03-2023	31-03-2022	31-03-2023	31-03-2023	31-03-2023	31-03-2022
Number of Shares held as on 31.03.2023	5,34,58,395	1,59,200	71,09,711	50,000	3,09,00,000	38,03,78,615
Amount of Investment in Associate as on 31.03.2023 -(₹ in Lakhs)	17,125.12	242.96	17,716.19	5.00	309.00	3,803.79
Extent of Shareholding % as on 31.03.2023	21.36	1.73	20.18	1.05	17.17	22.63
Description of how there is significant influence	By virtue of Shareholding	By virtue of Shareholding	By virtue of Shareholding	By virtue of Shareholding	By virtue of Shareholding	By virtue of Shareholding
Reason why the associate is not consolidated	Not Applicable	Not Applicable	Not Applicable	Not Applicable	Not Applicable	Not Applicable
Networth attributable to shareholding (₹ in Lakhs)	6,86,806	2,24,172	53,655	387	1,288	4,415
Profit/Loss for the year (Co	onsolidated) (₹ in	lakhs)				
(a) Considered in Consolidation - ₹ in Lakhs	6,947.84	69.61	(3,987.58)	(7.39)	-	(1,255.03)
(b) Not Considered in Consolidation	-	-	-	-	-	-

As per our Report Annexed

For M/s. SRSV & Associates Chartered Accountants Firm Registration No.: 015041S G. CHELLA KRISHNA Partner Membership No.: 210474 UDIN: 23210474BGYKFV4732 Place : Chennai Date : 22nd May, 2023 For M/s. Ramakrishna Raja and Co., Chartered Accountants Firm Registration No.: 005333S C. KESAVAN Partner Membership No.227833 UDIN: 23227833BGWCLL8969 For and on behalf of the Board P.R. VENKETRAMA RAJA Chairman P.V. ABINAV RAMASUBRAMANIAM RAJA Managing Director PREM G SHANKER Chief Executive Officer K. SANKARANARAYANAN Chief Financial Officer S. BALAMURUGASUNDARAM Company Secretary & Legal Head



Annexure - 2

Form No. MR-3

Secretarial Audit Report for the financial year ended 31st March 2023 [Pursuant to Section 204(1) of the Companies Act, 2013 and Rule No.9 of the Companies (Appointment and Remuneration of Managerial Personnel) Rules, 2014]

То

The Members of, **RAMCO INDUSTRIES LIMITED**, [*CIN: L26943TN1965PLC005297*] 47, PSK Nagar, Rajapalayam, Virudhunagar District -626 108

We have conducted a Secretarial Audit of the compliance of applicable statutory provisions and adherence to good corporate practices by **RAMCO INDUSTRIES LIMITED** (hereinafter called "the Company") **during the financial year from 1**st **April 2022 to 31**st **March 2023** ("the year"/ "audit period"/ "period under review").

We conducted the Secretarial Audit in a manner that provided us a reasonable basis for evaluating the Company's corporate conducts/ statutory compliances and expressing our opinion thereon.

We are issuing this report based on:

- (i). Our examination / verification of the physical / electronic books, papers, minute books and other records maintained by the Company and furnished to us through e-mail, forms/ returns filed and compliance related action taken by the Company during the year as well as after 31st March 2023 but before the issue of this audit report;
- (ii). Our observations during our visits to the Corporate office of the Company;
- (iii). **Compliance certificates** confirming compliance with all laws applicable to the Company given by the key managerial personnel / senior managerial personnel of the Company and taken on record by the Audit Committee/ Board of Directors; and
- (iv). **Representations** made, documents shown and information provided by the Company, its officers, agents and authorised representatives during our conduct of the Secretarial Audit.

We hereby report that, in our opinion, during the audit period covering the financial year ended on 31st March 2023 the Company has:

- (i). Complied with the statutory provisions listed hereunder; and
- (ii). Board processes and compliance mechanism in place

to the extent, in the manner and subject to the reporting made hereinafter.

The members are requested to read this report along with our letter of even date annexed to this report as Annexure - A.

1. Compliance with specific statutory provisions

We further report that:

- 1.1. We have examined the books, papers, minute books and other records maintained by the Company and the forms, returns, reports, disclosures and information filed or disseminated during the year according to the applicable provisions/ clauses of:
 - (i) The Companies Act, 2013 and the rules made thereunder (the Act).
 - (ii) The Securities Contracts (Regulation) Act, 1956 and the rules made thereunder.
 - (iii) The Depositories Act, 1996 and the regulations and bye-laws framed thereunder.
 - (iv) Foreign Exchange Management Act, 1999 and the rules/ regulations made thereunder to the extent of Overseas Direct Investment (FEMA);
 - (v) The following Regulations prescribed under the Securities and Exchange Board of India Act, 1992 ("SEBI Regulations"):-
 - (a) The Securities and Exchange Board of India (Substantial Acquisition of Shares and Takeovers) Regulations, 2011 (SAST);
 - (b) The Securities and Exchange Board of India (Prohibition of Insider Trading) Regulations, 2015 (PIT);
 - (c) The Securities and Exchange Board of India (Listing Obligations and Disclosure Requirements) Regulations, 2015 (LODR); and

- (d) The Securities and Exchange Board of India (Share Based Employee Benefits and Sweat Equity) Regulations, 2021(SBEB).
- (vi) The listing agreements entered into by the Company with the National Stock Exchange of India Limited (NSE) and BSE Limited (BSE) (Agreements).
- (vii) Secretarial Standards issued by The Institute of Company Secretaries of India (Secretarial Standards).
- 1.2 During the period under review, and also considering the compliance related action taken by the Company after 31st March 2023 but before the issue of this report, **the Company has**, to the best of our knowledge and belief and based on the records, information, explanations and representations furnished to us:
 - (i) **Complied with** the applicable provisions/ clauses of the Acts, Rules, SEBI Regulations and Agreements mentioned under sub-paragraphs (i) to (vi) of paragraph 1.1 above.
 - (ii) Complied with the Secretarial Standards on Meetings of the Board of Directors (SS-1) and Secretarial Standards on General Meetings (SS-2) mentioned under paragraph 1.1.(vii) above to the extent applicable to Board meetings and General meetings.
- 1.3 We are informed that, during/ in respect of the year, the Company was not required to comply with the following laws/ rules/ regulations and was consequently not required to maintain any books, papers, minute books or other records or file any forms/ returns under:
 - (i) Foreign Exchange Management Act, 1999 and the rules and regulations made thereunder to the extent of Foreign Direct Investment and External Commercial Borrowings;
 - (ii) The Securities and Exchange Board of India (Registrars to an Issue and Share Transfer Agents) Regulations, 1993 regarding the Companies Act, 2013 and dealing with the client;
 - (iii) The Securities and Exchange Board of India (Buyback of Securities) Regulations, 2018;
 - (iv) The Securities and Exchange Board of India (Issue of Capital and Disclosure Requirements) Regulations, 2018.
 - (v) The Securities and Exchange Board of India (Issue and Listing of Non-Convertible Securities) Regulations, 2021; and
 - (vi) The Securities and Exchange Board of India (Delisting of Equity Shares) Regulations, 2021.
- 1.4 There was no other law that was specifically applicable to the Company, considering the nature of its business. Hence the requirement to report on compliance with specific laws under paragraphs 1.1 and 1.2 above did not arise.

2. Board processes:

We further report that:

- 2.1 The constitution of the Board of Directors of the Company (*"the Board"*) during the year was in compliance with the applicable provisions of the Act and LODR.
- 2.2 The Board of Directors of the Company as on 31st March 2023 comprised of
 - (i) One Executive Director
 - (ii) Three Non-Executive Non Independent Directors; and
 - (iii) Four Non-Executive Independent Directors, including a Woman Independent Director.
- 2.3 The processes relating to the following changes in the composition of the Board of Directors during the year were carried out in compliance with the provisions of the Act and LODR:
 - (i) Members have accorded their approval by way of Special Resolution at the 57th Annual General Meeting held on 10th August 2022 for continuation of Sri. N.K.Shrikantan Raja (DIN 00350693) as Non Executive Director of the Company liable to retire by rotation, since he will be crossing 75 years of age during his next tenure.
 - (ii) Re-appointment Sri.P.V.Abinav Ramasubramaniam Raja (DIN 07273249) as Managing Director of the Company for a period of five years with effect from 4th June 2022 to 3rd June 2027, which was approved by the members at the 57th Annual General Meeting held on 10th August 2022.
- 2.4 Adequate notice was given to all the directors to enable them to plan their schedule for the Board meetings.
- 2.5 Notice of Board / Committee meetings was sent to the directors at least seven days in advance except for the meetings which were convened at a shorter notice, as required under Secretarial Standard (SS-1) 1.3.11 and the same has been ratified by majority of the Directors.

- 2.6 Agenda and detailed notes on agenda were sent to the directors at least seven days before the Board / Committee meetings except for the meetings which was convened at a shorter notice. In accordance with Secretarial Standards (SS-1) 1.3.11.
- 2.7 Agenda and detailed notes on agenda for the following items were either circulated separately less than seven days before or at the Board meetings and consent of the Board for so circulating them was duly obtained as required under SS-1:
 - (i) Supplementary agenda notes and annexures in respect of unpublished price sensitive information such as audited financial statement/ results, unaudited financial results and connected papers; and
 - (ii) Additional subjects/ information/ presentations and supplementary notes.
- 2.8 The Company has a system which facilitates directors to seek and obtain further information and clarifications on the agenda items before the meetings and for their meaningful participation at the meetings.
- 2.9 We were informed that, at the Board meetings held during the year:
 - (i) Majority decisions were carried through; and
 - (ii) No dissenting views were expressed by any Board member on any of the subject matters discussed, that were required to be captured and recorded as part of the minutes.

3 Compliance mechanism

We further report that:

3.1 There are adequate systems and processes in the Company, commensurate with the Company's size and operations, to monitor and ensure compliance with applicable laws, rules, regulations and guidelines.

4 Specific events/ actions

- 4.1 During the year, the following specific events/ actions having a major bearing on the Company's affairs took place, in pursuance of the above referred laws, rules, regulations and standards :
 - (i) An aggregate of 1,46,000 Equity Shares of ₹ 1/- each were allotted for cash at the applicable exercise prices to eligible employees of the Company under Employees Stock Option Scheme 2021 - Plan A and Employees Stock Option Scheme 2021 - Plan B. Consequent to this, the Equity shares in the paid up capital of the Company stands increased from 8,66,63,060 to 8,68,09,060.
 - (ii) Members have accorded their approval at the 57th Annual General Meeting held on 10th August 2022 to amend Clause 10.2.3 and 10.2.4 of Employees Stock Option Scheme 2021 - Plan A and Employees Stock Option Scheme 2021 - Plan B respectively for treatment of options by the eligible employees who have been granted shares under the Scheme of the Company, and clause 11.7 on certificate from Secretarial Auditor.

For S. KRISHNAMURTHY & CO., Company Secretaries [Firm Unique Identification No. P1994TN045300] (Peer Review Certificate No.739/2020)

K. Sriram Partner Membership No: F6312 Certificate of Practice No: 2215 UDIN: F006312E000352977

Date : 22 May 2023 Place: Chennai

Annexure - A to Secretarial Audit Report of even date

To

The Members, **RAMCO INDUSTRIES LIMITED**, [*CIN: L26943TN1965PLC005297*] 47, PSK Nagar, Rajapalayam, Virudhunagar District -626 108

Our Secretarial Audit Report (Form MR-3) of even date for the financial year ended 31st March 2023 is to be read along with this letter.

1. Management's Responsibility:

The Company's management is responsible for maintenance of secretarial records, making the statutory/ regulatory disclosures/ filings and compliance with the provisions of corporate and other applicable laws, rules, regulations and standards.

2. Secretarial Auditors' Responsibility:

Our responsibility as a Secretarial Auditor is to express an opinion on the compliance with the applicable laws and maintenance of records based on our audit.

- 3. We have followed such audit practices and processes as we considered appropriate to obtain reasonable assurance about the correctness of the contents of the secretarial records and the audit was conducted in accordance with applicable auditing standards issued by The Institute of Company Secretaries of India. Those Standards require that the Auditor comply with statutory and regulatory requirements and plan and perform the audit to obtain reasonable assurance about compliance with applicable laws and maintenance of records.
- 4. While forming an opinion on compliance and issuing this report, we have also considered compliance related action taken by the Company after 31st March 2023 but before the issue of this report.
- 5. We have considered compliance related actions taken by the Company based on independent legal/ professional opinion obtained as being in compliance with law.
- 6. We have verified the secretarial records furnished to us on a test basis to see whether the correct facts are reflected therein. We also examined the compliance procedures followed by the Company on a test basis. We believe that the processes and practices we followed provide a reasonable basis for our opinion.
- 7. We have not verified the correctness and appropriateness of financial statements, financial records and books of accounts of the Company.
- 8. We have obtained the Management's representation about compliance of laws, rules and regulations and happening of events, wherever required.
- 9. Our Secretarial Audit report is neither an assurance as to the future viability of the Company nor of the efficacy or effectiveness with which the management has conducted the affairs of the Company.
- 10. Due to the inherent limitations of an audit including internal, financial and operating controls, there is an unavoidable risk that some misstatements or material non-compliances may not be detected, even though the audit is properly planned and performed in accordance with the Auditing Standards.

For S. KRISHNAMURTHY & CO., Company Secretaries

[Firm Unique Identification No. P1994TN045300] (Peer Review Certificate No.739/2020)

K. Sriram Partner Membership No: F6312 Certificate of Practice No: 2215 UDIN: F006312E000352977

Date: 22 May 2023 Place: Chennai

Annexure - 3

REPORT ON CORPORATE GOVERNANCE

Pursuant to Schedule V C of SEBI (LODR) Regulations, 2015

1. COMPANY'S PHILOSOPHY ON CODE OF GOVERNANCE

Since inception, Ramco Industries Limited assiduously following its self-determined goals on Corporate Governance. The object of the Company is to protect and enhance the value of all stakeholders of the Company viz. Shareholders, Creditors, Customers and employees. It strives to achieve these objectives through set of systems procedures, Policies, Practices and high standards in dealings and following business ethics in all its activities.

The Company believes in continuous up-gradation of technology to improve the quality of its production and productivity to achieve newer and better products for total customer satisfaction. The Company leverages the developments in the technology for better compliances and communication. The Company lays great emphasis on team building and motivation. A contended and well developed employee will give to the Company better work and therefore better profits. The Company has strong faith in innate and infinite potential of human resources. It believes in the creative abilities of the people who work for the Company and believes in investing in their development and growth as foundation for strong and qualitative growth of the Organization.

If there is no customer, there is no business. Customers' continued satisfaction and sensitivity to their needs are the Company's source of strength and security.

The Company also believes that as the Organization grows, the society and the community around it should also grow.

2. BOARD OF DIRECTORS

The Board of Directors of the Company is headed by the Chairman, Shri P.R. Venketrama Raja. Shri P.V. Abinav Ramasubramaniam Raja is the Managing Director. The Board consists of eminent persons with considerable professional expertise in various fields such as Administration, Banking, Law, Finance, Engineering, Information Technology, etc.

The Board had 8 Directors as on 31.03.2023 out of which 7 Directors were Non-Executive, including 4 Independent Directors. Independent Directors constitute 50% of the total strength of the Board of Directors as required under the Code of Corporate Governance. There are no pecuniary relationship or transaction of the Non-Executive Directors vis-à-vis the Company.

In accordance with Clause C(h)(i) and (ii) of Schedule V read with Regulation 34(3) of SEBI (Listing Obligations and Disclosure Requirements) Regulations, 2015 [LODR], the Board of Directors have identified the following Core Skills/Expertise/Competencies, required for Board Members in the context of Company's business and sectors, to function effectively.

- * Building Products Processing Technology
- Textile Technology
- * Information Technology
- * Strategy Management
- * Business Management
- * Banking and Financial Management
- * Project Management
- * Risk Management including Foreign Exchange Management
- * Industrial Relationship Management, including Environment, Health and Safety
- Legal Knowledge
- * Tax Planning and Management
- * General Administration
- * Knowledge on Economic Affairs
- Knowledge on Environmental Laws

The Skills/Expertise/Competencies available with the Directors have been furnished under the individual Director's profile.

DIRECTORS' PROFILE

SHRI P.R. VENKETRAMA RAJA

Shri P.R.Venketrama Raja, Chairman, has a Bachelor's Degree in Chemical Engineering from University of Madras and Masters in Business Administration from the University of Michigan, USA. He has been on the Board of the Company since 1992. He has more than 3 decades of Industrial Experience with specific knowledge in Textiles, Cement and Information Technology sectors.

As a Member of the Board, he is responsible for guiding the Company in establishment of new units, selection of process and equipments and adoption of latest technologies since 1992.

Skill/Expertise/Competency	Building Products Processing Technology, Textile Technology, Expert knowledge in Information Technology, Strategy Management, Business Management and Industrial Relationship Management	

Names of the listed entities in which Shri P.R. Venketrama Raja is a Director and his category of Directorship:

Name of the Company	Category of Directorship
The Ramco Cements Limited	Executive & Non-Independent
Ramco Systems Limited	Non-Executive & Non-Independent
Rajapalayam Mills Limited	Non-Executive & Non-Independent
The Ramaraju Surgical Cotton Mills Limited	Non-Executive & Non-Independent

SHRI P.V. ABINAV RAMASUBRAMANIAM RAJA

Shri P.V. Abinav Ramasubramaniam Raja, Managing Director, has Bachelor's degree in Science - Industrial Engineering from Northwestern University, Evanston, USA. He has been on the Board of the Company since June, 2017.

Skill/Expertise/Competency Industrial Engineering, S Information Technology	Strategy Management,	Business Management and
--	----------------------	-------------------------

Names of the listed entities in which Shri P.V. Abinav Ramasubramaniam Raja is a Director and his category of Directorship:

Name of the Company	Category of Directorship
Rajapalayam Mills Limited	Non Executive & Non Independent
Ramco Systems Limited	Whole Time Director & Non Independent

SHRI R.S. AGARWAL

Shri R.S. Agarwal, B.Sc., B.E. (Chemical Engineering) started his career in 1965 and after serving in various capacities with a leading paper mill of Northern India for 9 years and with Industrial Development Bank of India (IDBI) for 28 years, retired as Executive Director of IDBI.

While in service with IDBI, he had dealt with many subjects and projects including -

- * Member of "Satyam Committee" set up by Government of India in 1999-2000 for formulation of policy for textile industry and involvement in preparation of policy notes, detailed guidelines and implementation of "Technology Upgradation Fund (TUF)" introduced by the Ministry of Textiles, Government of India in April 1999.
- * Preparation of policy paper and guidelines on development of "Special Economic Zone" in the country for the Ministry of Commerce, Government of India in January 2002.
- * Head of the Infrastructure Finance Department and Project Appraisal Department of IDBI from February 1999 to March 2002, during which period about 30 large size power projects in the range of 250 MW to 500 MW were evaluated and sanctioned assistance by IDBI.

He has been on the Board of Ramco Industries Limited since 2008.

Skill / Expertise / Competency Banking and Financial Management, Project Management

Names of the listed entities in which Shri R.S.Agarwal is a Director and his category of Directorship:

Name of the Company	Category of Directorship
The Ramco Cements Limited	Non-Executive & Independent
Ramco Systems Limited	Non-Executive & Independent
Suryalakshmi Cotton Mills Limited	Non-Executive & Independent

SHRI S.S. RAMACHANDRA RAJA

Shri S.S. Ramachandra Raja, a Science Graduate and has been Director of the Company since 1992 extending valuable guidance.

Skill / Expertise / Competency	Textile Technology Business Management
--------------------------------	---

Name of the listed entity in which Shri S.S. Ramachandra Raja is a Director and his category of Directorship:

Name of the Company	Category of Directorship
Rajapalayam Mills Limited	Non-Executive & Non-Independent

SHRI N.K. SHRIKANTAN RAJA

Shri N.K. Shrikantan Raja, a Commerce graduate, has been Director of the Company since 1986 extending valuable guidance.

Skill / Expertise / Competency	Textile Technology
	Business Management

Names of the listed entity in which Shri N.K. Shrikantan Raja is a Director and his category of Directorship:

Name of the Company	Category of Directorship
The Ramaraju Surgical Cotton Mills Ltd.	Non-Executive & Non-Independent

SHRI V. SANTHANARAMAN

Shri V. Santhanaraman holds a degree in Commerce and CAIIB. He has served in the Banking Sector for the past four decades from 1970 to 2009. He was appointed as Probationary Officer in the year 1970 in Indian Bank and held various positions and appointed as General Manager in the year 1998 and held that position till 2006. He was appointed as Executive Director of Bank of Baroda in October, 2006 and retired in August 2009. He has been on the Board of Ramco Industries Limited since 2014.

Skill / Expertise / Competency	Banking and Financial Management, Risk Management including Fo	oreign
	Exchange Management	

Names of the listed entities in which Shri V. Santhanaraman is a Director and his category of Directorship:

Name of the Company	Category of Directorship	
Rajapalayam Mills Ltd.	Non-Executive & Independent Director	
The Ramaraju Surgical Cotton Mills Ltd.	Non-Executive & Independent Director	

SMT. JUSTICE CHITRA VENKATARAMAN (RETD.)

Smt. Justice Chitra Venkataraman (Retd.), a graduate in Economics from Ethiraj College, Chennai, and B.L. from Law College, Chennai, started her practice at Madras High Court. She specialised in Direct and Indirect tax laws. She was appointed as Government Pleader during the period 1991 to 1995 and thereafter as the Standing Counsel for Income Tax for about 10 years. She was elevated as Judge of Madras High Court in the year 2005 and retired in April 2014.

She has been on the Board of Ramco Industries Limited since 2015.

Skill / Expertise / Competency	Legal Knowledge, Tax Planning and Management
--------------------------------	--

Names of the listed entities in which Smt. Justice Chitra Venkataraman (Retd.) is a Director and her category of Directorship:

Name of the Company	Category of Directorship
The Ramco Cements Limited	Non-Executive & Independent
Lakshmi Machine Works Limited	Non-Executive & Independent
Super Sales India Limited	Non-Executive & Independent

SHRI AJAY BHASKAR BALIGA

Shri Ajay Bhaskar Baliga is a B. Tech in Chemical Engineering from the University of Madras and started his career as an Engineering Trainee in Shaw Wallace & Co in 1981. He is a veteran supply chain and manufacturing professional having over 38 years' experience in the Alco Beverages Industry.

He has been on the Board of Ramco Industries Limited from 27th July, 2021.

Skill / Expertise	/ Competency	General Management, Supply, Procurement & Sourcing, Regulatory &	
		Compliance, Innovation & Renovation, Operations Excellence, Technical,	
		Projects & Acquisitions within the Indian and global space.	

Name of the listed entities in which Shri Ajay Bhaskar Baliga is a Director and his category of Directorship:

Name of the Company Category of Directorship	
E.I.D. Parry (India) Limited	Non-Executive & Independent
Globus Spirits Limited	Additional Director (Non-Executive)

The Board of Directors have confirmed at the Meeting held on 22.5.2023 that all the above Independent Directors fulfill the conditions specified in LODR and are independent of the Management.

All the Independent Directors have registered themselves with the Independent Directors Data Bank, as required under Rule 6 of Companies (Appointment & Qualification of Directors) Rules, 2014 and exempted from passing the online proficiency self-assessment test, conducted by The Indian Institute of Corporate Affairs, except Shri Ajay Bhaskar Baliga, who passed the test on 29th October, 2020.

During the year under review, Eight Board Meetings were held, one each on 12.4.2022, 18.5.2022, 28.7.2022, 28.10.2022, 28.11.2022, 22.12.2022, 27.1.2023 and 24.3.2023.

Details of attendance of each Director at the Board Meetings held during the year are as follows:

SI. No	Name of the Director	Directorship*	No. of Board Meetings attended	Attendance at last AGM held on 10-08- 2022
1.	Shri P.R. Venketrama Raja (Chairman)- DIN : 00331406	P & NE	8	Yes
2.	Shri.P.V.Abinav Ramasubramaniam Raja Managing Director DIN : 07273249	P&E	8	Yes
3.	Shri S.S. Ramachandra Raja DIN : 00331491	NE	8	Yes
4.	Shri N.K. Shrikantan Raja DIN : 00350693	NE	8	Yes
5.	Shri R.S. Agarwal DIN : 00012594	NE & ID	8	Yes
6.	Shri V. Santhanaraman DIN : 00212334	NE & ID	8	Yes
7.	Smt. Justice Chitra Venkataraman [Retd.] DIN : 07044099	NE & ID	8	Yes
8.	Shri Ajay Bhaskar Baliga DIN : 00030743	NE & ID	8	Yes

* P- Promoter; E- Executive; NE - Non-Executive; ID - Independent Director

Other Directorships

The Number of other Boards or Board Committees in which the Director is a Member or Chairperson as on 31-03-2023 is given below:

Ne	Name of the Director	Other	Committee Positions **	
No	Name of the Director	Directorships *	Chairperson	Member
1.	Shri P.R. Venketrama Raja	8	4	2
2.	Shri P.V.Abinav Ramasubramaniam Raja	3	1	1
3.	Shri S.S. Ramachandra Raja	3	0	1
4.	Shri N.K. Shrikantan Raja	6	3	2
5.	Shri R.S. Agarwal	3	1	2
6.	Shri V. Santhanaraman	2	0	1
7.	Smt. Justice Chitra Venkataraman (Retd.)	3	0	3
8.	Shri Ajay Bhaskar Baliga	2	0	1

* Public Limited Companies, other than Ramco Industries Limited.

** Audit Committee and Stakeholders' Relationship Committee of Public Limited Companies, other than Ramco Industries Limited.

Disclosure of relationships between directors inter-se

Shri P.R. Venketrama Raja, Chairman is the father of Shri P.V. Abinav Ramasubramaniam Raja, Managing Director.

Shareholding of Directors in our Company :

SI.No.	Name of the Director	No. of Shares held
1.	Shri P.R. Venketrama Raja	62,20,655
2.	Shri P.V.Abinav Ramasubramaniam Raja	40,000
3.	Shri S.S. Ramachandra Raja	4,07,680
4.	Shri N.K. Shrikantan Raja *	16,373

* Also holds 17,067 shares in the name of N K Shrikantan Raja HUF

Details of familiarisation programme for Independent Directors

The details of the Familiarisation Programme for Independent Directors are available at the Company's website, at the following link at http://www.ramcoindltd.com/board_of_directors.html

The Board of Directors periodically review Compliance Reports pertaining to all Laws applicable to the Company. No noncompliance was reported during the year under review. The Board is also satisfied that plans are in place for orderly succession for appointment of Board of Directors and Senior Management.

A Code of Conduct has been laid out for all Members of the Board and Senior Management suitably incorporating the duties of Independent Directors as laid down in the Companies Act, 2013. The Code is available at the Company's website at the following link at http://www.ramcoindltd.com/file/CODE_OF_CONDUCT_FOR_BOD_AND_SMP_RIL.pdf

The minimum information to be placed before the Board of Directors at their meeting, as specified in Part A of Schedule II of SEBI (LODR) Regulations, 2015 have been adequately complied with.

3. AUDIT COMMITTEE

The terms of reference of the Audit Committee include:

- i) To review the reports of Internal Audit Department;
- ii) To review the Auditors' Report on the financial statements;
- iii) To review and approve the Related Party Transactions;
- iv) To review the Annual Cost Audit Report of the Cost Auditor;



- v) To review the Secretarial Audit Report of the Secretarial Auditor;
- vi) To review the strength and weakness of the internal controls and to provide recommendations relating thereto;
- vii) To generally assist the Board to discharge their functions more effectively.

(viii) To review the financial statements and any investments made by the Company/Subsidiary Companies.

In addition, the Audit Committee would discharge the roles and responsibilities as prescribed by LODR and Companies Act, 2013.

Composition:

The Audit Committee consists of the following Directors:

SI. No.	Name of the Director	No. of Meetings attended
1.	Shri R.S. Agarwal, Chairman of the Committee	5
2.	Shri P.R. Venketrama Raja	5
3.	Smt. Justice Chitra Venkataraman (Retd.)	5
4.	Shri V. Santhanaraman	5
5.	Shri Ajay Bhaskar Baliga	5

No. of Meetings held during the year	:	Five
Date of Meetings	:	18.5.2022, 28.7.2022, 28.10.2022, 22.12.2022, 27.1.2023

The Statutory Auditors, Chief Executive Officer, Chief Financial Officer and Head of Internal Audit Department are invitees to the Audit Committee Meetings. The Company Secretary is the Secretary to the Committee.

The representatives of the Cost Auditor and Secretarial Auditor are invited to attend the meeting of the Audit Committee when their reports are tabled for discussion.

Out of five members, four members of the Audit Committee are Independent Directors in compliance with the requirement of 2/3rd as stipulated in Regulation 18 (1) (b) of LODR.

4. NOMINATION AND REMUNERATION COMMITTEE

The Nomination and Remuneration Committee discharges the functions as envisaged for it by the Companies Act, 2013, LODR and functions as mandated by the Board of Directors from time to time. Based on the recommendation of Nomination and Remuneration Committee, the Board of Directors have approved a Nomination and Remuneration Policy for the Company. The Policy is to ensure that the level and composition of remuneration is reasonable, the relationship of remuneration to performance is clear and appropriate to the long term goals of the company.

In accordance with Regulation 5(2) of SEBI (Share Based Employee Benefits and Sweat Equity Shares) Regulations, 2021, the Company has designated the Nomination and Remuneration Committee as Compensation Committee for the purpose of Administration and Superintendence of the Company's Employee Stock Option Schemes, both present and future.

The complete details about the terms of reference for Nomination and Remuneration Committee and Nomination and Remuneration Policy are available at Company's website at the following link at http://www.ramcoindltd.com/Policies.html

Composition:

The Nomination and Remuneration Committee consists of the following Directors:

SI. No.	Name of the Director	No. of Meeting attended
1.	Shri R.S. Agarwal, Chairman of the Committee	2
2.	Shri N.K. Shrikantan Raja	2
3.	Shri V. Santhanaraman	2

No. of Meetings held during the year : Two

Date of the Meeting : 18.5.2022 and 15.2.2023

The Nomination and Remuneration Committee has laid down evaluation criteria for performance evaluation of Independent Directors, which will be based upon attendance, expertise and contribution brought in by the Independent Director at the Board and Committee Meetings, which shall be taken into account at the time of reappointment of respective Independent Director.

5. STAKEHOLDERS RELATIONSHIP COMMITTEE

Composition and Attendance of the Stakeholders Relationship Committee:

The Stakeholders Relationship Committee consists of the following Directors:

SI. No.	Name of the Director	No. of Meeting attended
1.	Shri P.R. Venketrama Raja Chairman of the Committee	1
2.	Shri N.K. Shrikantan Raja	1
3.	Smt. Justice Chitra Venkataraman (Retd.)	1

Name of Non-Executive Director heading the Committee	Shri P.R. Venketrama Raja
Name and Designation of Compliance Officer	Shri S. Balamurugasundaram Company Secretary & Legal Head
No. of complaint received during the year	Nil
Number not solved to the Satisfaction of shareholders	Nil
Number of pending complaints	Nil

No. of Meeting held during the year : One

Date of the Meeting: 27.1.2023

6. RISK MANAGEMENT COMMITTEE

The terms of reference of the Risk Management Committee include :

- 1. To formulate a detailed risk management policy which should include:
 - a) A framework for identification of internal and external risks specifically faced by the Company, in particular including financial, operational, sectoral, sustainability (particularly, ESG related risks), information, cyber security risks or any other risk as may be determined by the Committee.
 - b) Measures for risk mitigation including systems and processes for internal control of identified risks.
 - c) Business continuity plan.
- 2) To ensure that appropriate methodology, processes and systems are in place to monitor and evaluate risks associated with the business of the Company;
- To monitor and oversee implementation of the risk management policy, including evaluating the adequacy of risk management systems;
- 4) To periodically review the risk management policy, at least once in two years, including by considering the changing industry dynamics and evolving complexity;
- 5) To keep the Board of Directors informed about the nature and content of its discussions, recommendations and actions to be taken;
- 6) The appointment, removal and terms of remuneration of the Chief Risk Officer (if any) should be subject to review by the Risk Management Committee.

The Risk Management Committee shall coordinate its activities with other committees, in instances where there is any overlap with activities of such committees, as per the framework laid down by the board of directors.

Composition:

The Risk Management Committee consists of the following Directors:

SI. No.	Name of the Member No. of Meeting attend					
Members	of the Board					
1.	Shri P.R. Venketrama Raja, Chairman of the Committee 2					
2.	Shri V. Santhanaraman	2				
3.	Shri Ajay Bhaskar Baliga 2					
Non-Merr	Non-Member of the Board					
4.	Shri Prem G Shanker 2					

No. of Meetings held during the year : Two

Date of the Meeting : 27.9.2022 and 24.3.2023

The Company has a Risk Management Policy and Foreign Exchange Risk Management Policy and the same are disclosed in the Company's website and their weblink is - http://www.ramcoindltd.com/Policies.html

7. REMUNERATION OF DIRECTORS

At the Board Meeting held on 28.7.2022, the Sitting fees to Directors for attending the meetings of the Board and Committees thereof was increased to $\overline{\mathbf{x}}$ 60,000 per meeting from $\overline{\mathbf{x}}$ 40,000 per meeting.

There are no other pecuniary relationship or transactions of Non-Executive Directors vis-a-vis the Company, other than fees for attending Meetings of the Board and its Committees.

The details of remuneration paid for the Financial Year 2022-23 are as follows :-

A. Remuneration to Managing Director, Whole-time Director and/or Manager :

(In ₹)

SI.No.	Particulars of remuneration	Name of MD		Name of Manager	Total Amount	
		Shri P.V. Abinav Ramasubramaniam Raja	-	-		
1	Gross Salary					
	(a) Salary as per provisions contained in Section 17(1) of the Income Tax Act, 1961	2,16,00,000	-	-	2,16,00,000	
	(b) Value of Perquisites u/s 17(2) of the Income Tax Act, 1961	-	-	-		
2	Others - Commission	2,84,15,793	-	-	2,84,15,793	
3	Contribution towards Provident Fund	15,55,200	-	-	15,55,200	
4	Contribution towards Superannuation Fund	-	-	-		



SI.No.	Particulars of remuneration	Name of MD	Name of WTD	Name of Manager	Total Amount
5	Medical Reimbursement	-	-	-	-
6	Sitting Fee	Refer Item (B) below			
	Total (A)	5,15,70,993	-	-	5,15,70,993
	Ceiling as per the Act	See Not	e below		

Notes :

Shri P.V. Abinav Ramasubramaniam Raja, had been re-appointed as Managing Director of the Company for a period of five years with effect from 4.6.2022 by the Shareholders at their AGM held on 10.8.2022 at a remuneration equivalent to 5% of the net profits of the Company or M/s. Ramco Systems Limited (RSL) whichever is higher, by way of monthly salary, allowances, other perquisites / benefits and commission or in any other combination as recommended by the Nomination and Remuneration Committee and approved by the Board of Directors of the Company.

B. Remuneration to other Directors :

In ₹

					Na	me of the Directo	ors			
SI. No.	Particulars of Remuneration	Shri P.R. Venketrama Raja	Shri P.V. Abinav Rama subramaniam Raja	Shri S.S.Rama- chandra Raja	Shri N.K. Shrikantan Raja	Shri R.S. Agarwal	Shri V. Santhana raman	Smt. Justice Chitra Venkataraman (Retd.)	Shri Ajay Bhaskar Baliga	Total Amount
1	Independent Director	s								
	Fee for attending Board/ Committee Meetings	-		-	-	9,20,000	9,60,000	8,00,000	8,60,000	35,40,000
	Commission	-		-	-	-	-	-	-	-
	Others, please specify	-		-	-	-	-	-	-	-
	Total (1)	-		-	-	9,20,000	9,60,000	8,00,000	8,60,000	35,40,000
2	Other Non Executive	Directors								
	Fee for attending Board/ Committee Meetings	9,40,000		4,20,000	5,80,000				-	19,40,000
	Commission	-	-	-	-	-	-	-	-	
	Others, please specify	-		-	-	-		-	-	
	Total (2)	9,40,000	-	4,20,000	5,80,000	-	-	-	-	19,40,000
3	Fee for attending Board/ Committee Meetings	-	4,60,000	-						4,60,000
	Commission									
	Others, please specify	-	-	-	-	-	-	-	-	
	Total (3)	-	4,60,000	-	-	-	-	-	-	4,60,000
	Total (B) = (1+2+3)	9,40,000	4,60,000	4,20,000	5,80,000	9,20,000	9,60,000	8,00,000	8,60,000	59,40,000
	Overall Ceiling as per Section 197 per the Act Only Sitting fees is being paid to Directors which is not included in the ceiling as per Section 197 per the Act						197(2) of the Act			
	Total Managerial Remuneration (A+B)					5,75,10,993				

8. GENERAL BODY MEETINGS

i. Location and time, where last three AGMs held:

Year ended	Date	Time	Venue
31.03.2020	07.09.2020	11.45 A.M.	Held through Video Conferencing
31.03.2021	19.08.2021	11.30 A.M.	Held through Video Conferencing
31.03.2022	10.08.2022	11.30 A.M.	Held through Video Conferencing

ii. Details of Special Resolutions passed in the previous three Annual General Meetings

Date of the AGM	Subject Matter of the Special Resolution		
10.08.2022	Re-appointment of Shri P.V. Abinav Ramasubramaniam Raja as Managing Director for a further period of five years with effect from 4.6.2022. Re-appointment of Shri N.K. Shrikantan Raja (DIN:00350693) as a Director, liable to retire by rotation.		
19.08.2021	Issue of Securities under ESOS - 2021 - Plan A and Plan B		
07.09.2020	No Special Resolution was passed at the AGM		

- iii. No Special Resolution on matters requiring postal ballot was passed during the year under review.
- iv. No Special Resolution is proposed to be passed through Postal Ballot.

9. MEANS OF COMMUNICATION

The Un-audited Quarterly and Half yearly Financial Results and Audited Annual Results were published in English in Financial Express (All editions) and in Tamil in Makkal Kural (All editions in TN). The results were also displayed on the Company's website www.ramcoindltd.com.

All the financial results are provided to the Stock Exchanges and the same is also disseminated in the Company's website. Official News Releases whenever issued, will be displayed in Company's website.

10. GENERAL SHAREHOLDER INFORMATION

A	Annual General Meeting	On Thursday the 10 th August, 2023 at 11.30 A.M. through Video Conference/ other Audio Visual means
В	Financial Year	1st April 2022 to 31st March 2023
С	Dividend Payment date	10.08.2023 onwards
D	Name and Address of Stock Exchanges where the Company's Securities are Listed	BSE Limited P J Towers, Dalal Street, Mumbai 400001 National Stock Exchange of India Limited Exchange Plaza, Bandra Kurla Complex, Bandra (E), Mumbai - 400 051 The Annual Listing fees for the year 2023-24 had been paid to the Stock Exchanges
E	<u>Stock Code</u> BSE Limited National Stock Exchange of India Limited	532369 RAMCOIND EQ
F	Market Price Data	
G	Performance in Comparison to broad based indices	Enclosed as Annexure - A



Н	Whether the securities are suspended from trading	No
I	Registrar and Transfer Agents	M/s. Cameo Corporate Services Limited Subramanian Building No: 1, Club House Road, Chennai 600 002. Telephone No. : 044-2846 0390; Fax No.: 044-2846 0129 e-mail : cameo@cameoindia.com
J	Share Transfer System	For shares held in electronic mode, transfers are effected under the depository system of NSDL and CDSL. For shares held in physical mode, the transfers have been effected by Cameo till 31.3.2019. Vide Press Release No:51/2018 dt. 3.12.2018 of SEBI, only transmission or transposition of securities are eligible for processing in physical form with effect from 1.4.2019.
К	Distribution of Shareholding	Enclosed as Annexure - B
L	Dematerialisation of Shares & liquidity	As on 31 st March, 2023, 98.93% of the Company's Shares have been dematerialized. Regarding liquidity of our Company's shares, the details are available in Annexure - A
М	Outstanding GDRs/ ADRs/ Warrants or any convertible instruments, conversion date and likely impact on equity	Nil
N	Commodity Price Risk or Foreign Exchange Risk and Hedging Activities	The Currency rate movements are monitored closely for taking covers with respect to unhedged portions, if any.

O. PLANT LOCATIONS :

(a)		Building Products Division :		
	(i)	Fibre Cement Sheet Units :	1.	Karur, Karnataka
			2.	Maksi, Madhya Pradesh
			3.	Silvassa, U.T of Dadra & Nagar Haveli
			4.	Kharagpur, West Bengal
			5.	Ibrahimpatnam, Vijayawada, A.P.
			6.	Sinugra Village, Anjar Taluk, Gujarat
			7.	Gangaikondan, Tirunelveli Dist., Tamil Nadu
			8.	Bihiya, Bhojpur District, Bihar
(ii)	Fibre	e Cement Pressure Pipes unit:	Maks	i, Madhya Pradesh
(iii)	Calciu	m Silicate Board unit :	Arak	konam, Tamil Nadu/
			Kotp	utli, Rajasthan
(b)	Text	ile Division :	Raja	palayam, Tamil Nadu
	Cott	on Yarn Spinning unit		
(c)	Wind	farm Division :	1.	Tirunelveli and Coimbatore Districts, Tamil Nadu
			2.	Chitradurga and Hassan Districts, Karnataka
			3.	Kutch District, Gujarat

_ . .

P. Address of Corporate Office for Shareholders' Correspondence/ enquires

S. BALAMURUGASUNDARAM Company Secretary (Compliance Officer) & Legal Head Ramco Industries Limited "Auras Corporate Centre", VI Floor 98-A, Dr.Radhakrishnan Road Mylapore, Chennai - 600 004 Phone: 044-2847 8585; Fax: 044-2847 8597; e-mail : bms@ril.co.in

Q. Credit Rating :

The Company's Credit Rating agencies viz. ICRA and CRISIL have rated our borrowing programmes as follows :

				₹ in Lacs
Security	Outstanding as on 31.03.2023	Limit Amount	Rating	Rating Agency
Commercial Papers	-	10,000	A1+	CRISIL
Fund Based Facilities				
* Cash Credit/Short Term Loans/BC and other Facilities	26,134.64	40.000	A1+	
on-Fund Based Facilities 1,384.95			ICRA	
Long Term Loans from Banks	4,659.83	10,000	AA-	

* There is no change in rating in the current year

11. OTHER DISCLOSURES

- a. There are no materially significantly related party transactions made by the Company that may have potential conflict with the interests of the Company at large.
- b. There are no instances of non-compliance by the Company and no penalties or strictures were imposed on the Company by Stock Exchanges or SEBI or any Statutory Authority, on any matter related to Capital Markets, during the last three years.
- c. The Company has a Whistle Blower Policy, available at the Company's website and it is affirmed that no personnel has been denied access to the Audit Committee. The Policy is available at the following weblink :

http://www.ramcoindltd.com/file/WHISTLE_BLOWER_POLICY.pdf

d. The Company has complied with the Mandatory requirements. The status of adoption of the Non-Mandatory requirements is given below:

i. The Company's financial statements are with unmodified audit opinion for the year 2022-23.

- e. The Material Subsidiary Policy is disclosed in the Company's website and its weblink is http://www.ramcoindltd.com/files/MATERIAL_SUBSIDIARY_POLICY_ 2015.pdf
- f. The Related Party Transaction Policy is disclosed in the Company's website and its weblink is http://www.ramcoindltd.com/files/RELATED_PARTY_TRANSACTION_ POLICY_ RIL.pdf
- g. Commodity Price Risks and Commodity Hedging Activities : The Company has not undertaken any transaction in this regard.
- h. The Company has not raised any funds through Preferential Allotment or Qualified Institutions Placement.
- i. M/s. S. Krishnamurthy & Co., Company Secretaries, have certified that none of the Directors of the Company have been debarred or disqualified from being appointed or continuing as Directors of Companies by the Board/Ministry of Corporate Affairs or any such statutory authority.



- j. There has not been an occasion, where the Board had not accepted any recommendation of any Committee of the Board.
- k. Total fee paid to Statutory Auditors including subsidiaries.

The total fees for all the services paid by the Company on a consolidated basis to the Statutory Auditors is ₹ 12.03 lakhs.

M/s. Ramakrishna Raja and Co., Chartered Accountants, one of the Statutory Auditors of the Company, are the Statutory Auditors for M/s. Sudharsanam Investments Limited, Company's Wholly Owned Subsidiary. No other entity in the network firm or network entity of which the Statutory Auditor is a part has been hired for any services by our subsidiaries, apart from above.

I. Disclosure in relation to Sexual Harassment of Women at Workplace (Prevention, Prohibition and Redressal) Act, 2013.

Pursuant to Rule 8(5)(x) of Companies (Accounts) Rules, 2014, the Company has complied with the provisions relating to the constitution of Internal Complaints Committee under Sexual Harassment of Women at Workplace (Prevention, Prohibition and Redressal) Act, 2013.

а.	Number of complaints filed during the financial year	
b.	Number of complaints disposed of during the financial year	NIL
C.	Number of complaints pending as on end of the financial year	NIL

m. Disclosure by the Company and its subsidiaries of Loans and advances :

Name of the Lender	Recipient's Name	Aggregate amount given during the year - ₹ in lakhs	Outstanding as on 31.3.2023 ₹ in lakhs
Ramco Industries Limited	Sudharsanam Investments Limited	22.56	175.73

- 12. The Company has complied with the requirements of Corporate Governance Report of sub-paras (2) to (10) of Schedule V of SEBI (LODR) Regulations.
- 13. The extent to which the discretionary requirements specified in Part E of Schedule II have been adopted is given against Clause 11(d) above.
- 14. The Company has complied with the Corporate Governance requirements specified in Regulations 17 to 27 of LODR.

As required under Regulation 46(2)(b) to (i) of LODR, the following information have been duly disseminated in the Company's website.

- * Terms and conditions of appointment of Independent Directors
- * Composition of various committees of Board of Directors
- * Code of Conduct of Board of Directors and Senior Management Personnel
- * Details of establishment of Vigil Mechanism/Whistle Blower Policy
- * Criteria of making payments to Non-Executive Directors
- * Policy on dealing with Related Party Transactions
- * Policy for determining 'Material Subsidiaries'
- * Details of familiarization Programmes imparted to Independent Directors
- 15. The Company has no material subsidiary.
- 16. The Minutes of the Meeting of the Board of Directors of the unlisted subsidiaries are being placed before the Board of Directors of the Company.
- 17. The Management of the unlisted subsidiaries periodically brings to the notice of the Board, a statement on significant transactions and arrangements entered into by them.
- **18.** Senior Management Personnel discloses to the Board of Directors all material, financial and commercial transactions where they have personal interest that may have a potential conflict with the Company's interest, if any.
- 19. The Company submits quarterly compliance report on Corporate Governance to the Stock Exchanges, in the prescribed format within 21 days from the close of the quarter or within such time limit as extended by Securities and Exchange Board of India.



- 20. The various disclosures made in the Board's Report, may be considered as disclosures made under this report.
- 21. The Company has also the following Committees of Board of Directors :

Composition:

a. The Corporate Social Responsibility Committee consists of the following Directors:

CORPORATE SOCIAL RESPONSIBILITY COMMITTEE

SI. No.	Name of the Director	No. of Meeting attended
1	Shri P.R. Venketrama Raja Chairman of the Committee	2
2	Shri R.S. Agarwal	2
3	Shri P.V. Abinav Ramasubramaniam Raja	1

No. of Meetings held during the year : Two

Date of the Meetings : 12.4.2022 and 18.5.2022

22. DISCLOSURES WITH RESPECT TO UNCLAIMED SUSPENSE ACCOUNT (pursuant to Schedule V(F) of LODR)

No.	Details	No. of Shareholders	No. of Shares of ₹1/- each		
(1)	Aggregate number of shareholders and the outstanding shares in the suspense account lying at the beginning of the year;	5	8,480		
(2)	Number of shareholders who approached listed entity for transfer of shares from suspense account during the year;	-	-		
(3)	 (i) Number of shareholders to whom shares were transferred from suspense account during the year; 	-	-		
	(ii) Shares transferred to IEPF during the year	9	6,868		
(4)	Aggregate number of shareholders and the outstanding shares in the suspense account lying at the end of the year;	4	8,000*		
(5)	That the voting rights on these shares shall remain frozen till the rightful owner of such shares claims the shares				

*The diference of 480 shares represents shares transferred to IEPF on 6th April, 2023, the unclaimed dividend for the same was transferred to IEPFon 16th March, 2023.

23. DECLARATION SIGNED BY THE CHIEF EXECUTIVE OFFICER OF THE COMPANY AS PER SCHEDULE V(D) OF LODR, ON COMPLIANCE WITH THE CODE OF CONDUCT IS ANNEXED.

24. COMPLIANCE CERTIFICATE AS PER REGULATION 17(8) READ WITH PART B OF SCHEDULE II OF LODR, PROVIDED BY THE CHIEF EXECUTIVE OFFICER AND CHIEF FINANCIAL OFFICER IS ANNEXED.



DECLARATION

As provided under Schedule V (D) of the SEBI (Listing Obligations and Disclosure Requirements) Regulations, 2015, the Members of the Board of Directors and Senior Management Personnel have affirmed compliance with the Company's Code of Conduct for the year ended 31st March 2023.

For Ramco Industries Limited

Place : Chennai Date : 22nd May, 2023 Prem G Shanker Chief Executive Officer

То

The Board of Directors Ramco Industries Limited Rajapalayam

Certification under Regulation 17(8) of SEBI (LODR) Regulations

We hereby certify that -

- A. We have reviewed the financial statements and the cash flow statement for the year 2022-23 and that to the best of our knowledge and belief :
 - i. these statements do not contain any materially untrue statement or omit any material fact or contain statements that might be misleading;
 - ii. these statements together present a true and fair view of the company's affairs and are in compliance with existing accounting standards, applicable laws and regulations.
- B. There are, to the best of our knowledge and belief, no transactions entered into by the company during the year which are fraudulent, illegal or violative of the company's code of conduct.
- C. We accept responsibility for establishing and maintaining internal controls for financial reporting and that we have evaluated the effectiveness of internal control systems of the company pertaining to financial reporting and we have disclosed to the Auditors and the Audit Committee, deficiencies in the design or operation of such internal controls, if any, of which we are aware and the steps we have taken or propose to take to rectify these deficiencies.
- D. We have indicated to the Auditors and Audit Committee that
 - i. there are no Significant changes in the internal control over the financial reporting during the year;
 - ii. there are no significant changes in Accounting Policies, during the year;
 - iii. there are no instances of significant fraud of which we have become aware.

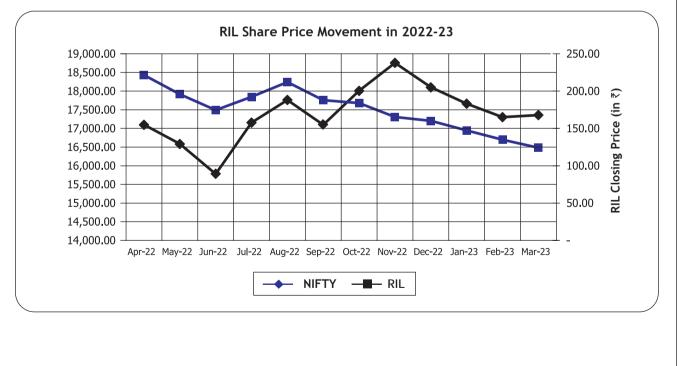
K.Sankaranarayanan Chief Financial Officer

Place : Chennai Date : 22nd May, 2023 Prem G Shanker Chief Executive Officer

STATISTICAL DATA - Share Price - High & Low - Traded Volume (During April, 2022 to March, 2023 in NSE and BSE)						
Mariah	NSE			BSE		
Month	High Price	Low Price	Qty. Traded	High Price	Low Price	Qty. Traded
April, 2022	246.85	211.85	13,36,647	246.00	212.05	1,45,035
May, 2022	224.00	180.65	7,17,159	223.20	181.75	2,19,374
June, 2022	206.00	166.00	13,88,034	206.50	166.00	75,788
July, 2022	194.90	169.80	13,09,149	194.90	170.00	1,08,306
August, 2022	217.50	185.05	13,91,007	218.65	186.00	1,01,126
September, 2022	224.00	178.80	16,52,707	224.20	185.70	1,23,046
October, 2022	198.70	179.50	9,57,377	199.00	179.35	70,766
November, 2022	185.00	160.05	18,50,170	184.60	160.50	1,34,487
December, 2022	175.00	152.10	22,39,760	174.95	152.15	1,82,692
January, 2023	167.90	142.00	15,53,231	167.80	143.15	1,51,900
February, 2023	148.95	131.50	11,67,233	149.05	132.00	1,35,069
March, 2023	140.00	117.35	25,52,102	140.05	117.50	3,79,716

Annexure - A

Share Price Movement - RIL vis-à-vis NSE's NIFTY



RAMCO INDUSTRIES LIMITED

Annexure-B

Pattern of Shareholding as on 31.03.2023

	Description	No. of Share- holders	%	No. of Shares (₹ 1/- each)	% to Capital
Α.	PROMOTERS HOLDING				
	Promoter & Promoter Group	19	0.06	4,67,69,821	53.88
В.	NON-PROMOTERS HOLDING				
1.	Mutual Funds & UTI	1	0.00	16,40,000	1.89
2.	Foreign Portfolio Investors (Corporate)	29	0.10	10,09,417	1.16
3.	F.Is / Banks	2	0.01	14,01,000	1.61
4.	Central/State Govt/s;	0	0.00	0	0.00
5.	Key Managerial Personnel	3	0.01	1,23,393	0.14
6.	Investor Education and Protection Fund	1	0.00	1,83,458	0.21
7.	Bodies Corporate	216	0.71	26,49,449	3.05
8.	Individual Shareholders holding nominal Share Capital :				
	i. Up to ₹ 2.00 Lakhs	28,739	94.68	1,86,80,207	21.52
	ii. In excess of ₹ 2.00 Lakhs	20	0.07	1,17,04,713	13.48
9.	Others-HUF/NRI/Clearing Members, employees, Foreign Portfolio Investors (Category III), RIL - Unclaimed shares demat suspense Account and Trusts	1.325	4.37	26,47,602	3.05
	Grand Total	30,355	100.00	8,68,09,060	100.00

* Based on PAN for Stock Exchange disclosures

Distribution of Shareholding as on 31.03.2023

Range (No. of Shares of ₹1 each)	No. of Share holders	%	No: of Shares (₹ 1/- each)	%
Upto - 500	26,838	86.60	26,72,535	3.08
501 to 1000	1,807	5.83	14,81,970	1.71
1001 to 2000	964	3.11	15,23,981	1.76
2001 to 3000	363	1.17	9,31,707	1.07
3001 to 4000	216	0.70	7,81,355	0.90
4001 to 5000	131	0.42	6,16,786	0.71
5001 to 10000	279	0.90	20,76,615	2.39
10001 & above	394	1.27	7,67,24,111	88.38
Total	30,992	100.00	8,68,09,060	100.00



Category of Shareholding as on 31.03.2023

Category	No. of Share Holders	%	No. of Shares held	%
Dematerialised Form :				
NSDL	12,134	39.15	5,98,79,863	68.98
CDSL	18,773	60.57	2,59,99,657	29.95
Physical Form	85	0.28	9,29,540	1.07
Total	30,992	100.00	8,68,09,060	100.00

Total Shareholders - 30,992 (after merging of 1st Holder PAN)

Annexure - 4

AUDITORS' CERTIFICATE

(under Schedule V(E) of LODR 2015)

This is to certify that we, the Auditors of M/s. RAMCO INDUSTRIES LIMITED, Rajapalayam, have reviewed the compliance by the Company of the conditions of Corporate Governance as stipulated in Schedule II of LODR 2015 and report that all the conditions contained therein have been complied with by the Company.

For S.R.S.V & Associates Chartered Accountants

Firm Registration No.: 015041S

G.Chella Krishna

Partner Membership No. 210474 3rd floor, Anmol Palani Building 88,G.N.Chetty Road T.Nagar, Chennai - 600 017. UDIN : 23210474BGYKFX3603

Place : Chennai Date : 22.05.2023 **For Ramakrishna Raja and Co.** Chartered Accountants Firm Registration No.: 005333S

C. Kesavan

Partner Membership No. 227833 1D, Shanthi Nikethan, Rathinasamy Nadar Road, Bibikulam, Madurai-625 002 UDIN : 23227833VGWCLP8696



Annexure - 5

CERTIFICATE ON DISQUALIFICATION OF DIRECTORS

[Pursuant to Regulation 34 (3) read with Schedule V Para C (10) (i) to the Securities and Exchange Board of India (Listing Obligations and Disclosure Requirements) Regulations, 2015]

То

The Members, **Ramco Industries Limited** [CIN: L26943TN1965PLC005297] 47, PSK Nagar, Rajapalayam, Virudhunagar District - 626 108

We hereby certify that, in our opinion, none of the below named Directors who are on the Board of Directors **RAMCO INDUSTRIES LIMITED** ("the Company") as on the 31st March 2023, have been debarred or disqualified from being appointed or continuing as directors of Companies by the Securities and Exchange Board of India (SEBI) or the Ministry of Corporate Affairs, Government of India (MCA):

S.NO	NAME OF THE DIRECTOR	NATURE OF DIRECTORSHIP	DIRECTOR'S IDENTIFICATION NUMBER
1	Poosapadi Ramasubrahmaneya Rajha Venketrama Raja	Chairman	00331406
2	Poosapadi Venketrama Raja Abinav Ramasubramaniam Raja	Managing Director (KMP)	07273249
3	Sinthalapadi Srirenga Raja Ramachandra Raja	Non - Independent Director	00331491
4	Nambur Krishnama Raja Shrikantan Raja	Non - Independent Director	00350693
5	Radhey Shyam Agarwal	Independent Director	00012594
6	Vaidyanathan Santhanaraman	Independent Director	00212334
7	Chitra Venkataraman	Independent Director	07044099
8	Ajay Bhaskar Baliga	Independent Director	00030743

We are issuing this certificate based on the following, which to the best of our knowledge and belief were considered necessary in this regard:

- 1. Information relating to the directors available in the official web site of MCA;
- 2. Disclosures / declarations / confirmations provided by the said directors to the Company;
- 3. Registers, records, forms and returns filed/ maintained by the Company; and
- 4. Information, explanation and representations provided by the Company, its officers and agents.

Management's responsibility

The management of the Company is responsible to ensure the eligibility of a person for appointment / continuation as a Director on the Board of the Company.

Our responsibility

Our responsibility is to express an opinion on this, based on our verification.

This certificate is neither an assurance as to the future viability of the Company nor of the efficacy or effectiveness of the process followed by the management of the Company with regard to appointment / continuation of a person as a Director of the Company.

For S. KRISHNAMURTHY & CO.,

Company Secretaries [Firm Unique Identification No. P1994TN045300] (Peer Review Certificate No.739/2020)

K. Sriram Partner Membership No: F6312 Certificate of Practice No: 2215 UDIN: F006312E000353604

Place: Chennai Date : 22 May 2023

RAMCO INDUSTRIES LIMITED

Annexure - 6

1 Brief outline on CSR Policy of the Company											
	CSR a	CSR activity will focus on the following activities that will positively impact the society at large									
	(a)								vironmentally s	ustainable m	anner, whi
	(b)			rectly take up programs that well-being of the local popu	benefit the communities in & a lace.	round its wor	rk locations and res	ults, over a	period of time,	in enhancin	g the quali
	(c)	To g	enerate, throu	ugh its CSR initiatives, a comm	nunity goodwill for RIL and help	reinforce a	positive & socially r	esponsible i	mage of RIL as a	a corporate e	entity.
2	Com	(c) To generate, through its CSR initiatives, a community goodwill for RIL and help reinforce a positive & socially responsible image of RIL as a corporate entity. Composition of CSR Committee									
	SI. No.		Nar	ne of Director	Designation/ Nature of Directorship		mber of meetings o nittee held during t		Number Committee a	of meetings ttended duri	
	1		P.R. Venketra mittee	ma Raja, Chairman of the	Chairman	(12	2 2.04.2022 & 18.05.2	2022)	(12.04.)	2 2022 & 18.05	.2022)
	2	Shri	P.V Abinav Ra	masubramaniam Raja	Managing Director		2			1	
				-		(1:	2.04.2022 & 18.05.2	2022)		12.04.2022)	
	3	Shri	R.S Agarwal		Independent Director		2	,		2	
			5			(12	2.04.2022 & 18.05.2	2022)	(12.04.)	2022 & 18.05	.2022)
3			web-link whe of the compa		ttee, CSR Policy and CSR proje	cts approved	by the Board are d	sclosed on		w.ramcoindl INVESTORS"	td.com/ -
ļ				pact assessment of CSR proj ibility Policy) Rules, 2014, if a	ects carried out in pursuance of applicable (attach the report)	of sub-rule (3	3) of rule 8 of the	Companies	Not applicable	9	
ō		tails of the amount available for set off in pursuance of sub-rule (3) of rule 7 of the Companies (Corporate Social responsibility Po						Policy) Rules, 2	014 and amo	unt requir	
	SI. No). F	inancial Year	Amount available for set-of	f from preceding financial years (in ₹) Lakhs	Amount required t	o be set-off	for the financial	year, if any (in ₹) Lakhs
	1		2021-22		-				27.61		
ò	Avera	age net	profit of the	company as per section135(5)	:						12,128
7	(a)	Two percent of average net profit of the company as per section 135(5):									242.
	(b)	Surplus arising out of the CSR projects or programs or activities of th				financial yea	rs:				
	(c)	Amount required to be set off for the financial year, if an			ear, if any						27.
	(d)	Total CSR obligation for the financial year (7a + 7b - 7c)									214.
3	(a)								I		
		Total	Amount Spen	t for the Financial Year							261
			-					Amount			
				Total Amount transferred to Unspent CSR Account as per		ection 135(6) Date of tr		Date of tra	ansfer	Not applicab	
		Amou	int Unspent				Name of t		Not applicab		
			Amount transferred to any fund specified under Sched		fund specified under Schedul	le VII as per second proviso to Amount					
		sect		section 135(5).	ection 135(5).		Date of tra	ansfer		or appriou.	
	(b)		Details of C	SR amount spent against ong	oing projects for the financial	vear:					
	. ,	(1)	SI. No			-		1	2	3	Total
		(1)	Name of the	Project				-	-	-	-
		(3)		ne list of activities in Schedule	e VII to the Act.			-	-	-	-
		(4)	Local area (Yes/ No).				-	-	-	-
		(5)	Location of t	the project		State		-	-	-	-
		(6)	Project dura	tion		District		-	-	-	-
		(7)	-	cated for the project				-	-		
		(7)		nt in the current financial Yea	r			-		-	-
		(9)		nsferred to Unspent CSR Acc	ount for the project as per			-	-	-	-
		(10)		lementation Direct (Yes/No).				-	-	-	-
		(11)		lementation - Through Impler	nenting Agency	Name		-	-	-	-
		(11)	I would be imp	ionicitation inioagn inpici							

49



	SI. No	Name of the	Item from the list of activities in schedule	Local area (Yes/ No)	Location of 1	the project.	Amount spent for the	Mode of Implementation	Mode of implemen implementing agen	
		Project	VII to the Act		State	District	Project ₹ In lakhs	Direct (Yes/No)	Name	CSR registration number
	1	NA	Ensuring Environmental sustainability, ecological balance, protection of flora and fauna, animal welfare etc	Yes	Tamilnadu	Virudhunagar	43.37	Yes	-	-
	2	NA	Eradication of Hunger, poverty, malnutrition making available safe drinking	Yes	Andhra Pradesh	Chithoor	42	No	Sri Balaji Arogyavaraprasad Scheme (SVIMS -Tirupathi)	CSR0001337 ⁻
			water, promotion of healthcare, including preventive healthcare	Yes	Andhra Pradesh	Krishna	0.15	Yes	-	-
			preventive neartheare	Yes	Tamilnadu	Virudhunagar	39.47	Yes	-	-
				Yes	Tamilnadu	Coimbatore	0.1	No	Donation For The United Orphanage For The Disabled Coimbatore	e
				Yes	West Bengal	Kharagpur	9.69	Yes	-	-
	3	NA	Promoting education,	Yes	Bihar	Bhojpur	2.1	Yes	-	-
			including Special Education and employment enhancing vocational skills especially	Yes	Dadra And Nagar Haveli and Daman & Diu	Silvassa	0.08	Yes	-	-
			among children,	Yes	Tamilnadu	Ranipet	0.32	Yes	-	-
			women, elderly and differently abled	Yes	Tamilnadu	Thiruvallur	17.52	Yes	-	-
			and livelihood enhancement projects	Yes	Tamilnadu	Virdhunagar	24.93	No	PACR Educationa Charity Trust -Building Renovat	
				Yes	Tamilnadu	Virdhunagar	2.33	Yes	-	-
				Yes	West Bengal	Kharagpur	10.82	Yes	-	-
	4	NA	Protection of national	Yes	Karnataka	Dharwad	4.67	Yes	-	-
			Heritage, Art and Culture, promotion and development of traditional arts, restoration of building and sites of historical importance	Yes	Pudhucherry	Pudhucherry	2	No	Sri Balaji Arogyavaraprasad Scheme (SVIMS -Tirupathi)	CSR00013371
				Yes	Tamilnadu	Virdhunagar	20.38	Yes	-	-
				Yes	Tamilnadu	Chennai	3.44	Yes	-	-
	5	NA	Rural Development	Yes	Bihar	Bhojpur	0.57	Yes	-	-
			Projects	Yes	AndhraPradesh	Krishna	1.72	Yes	-	-
				Yes	Tamilnadu	Chennai	1.53	Yes	-	-
	6	NA	Training to promote rural sports, national recognised sports, paraolympic sports etc.,	Yes	Tamilnadu	Chennai	11.8	No	44 th FIDE chess olympiad - 2022-committee for organising che olympiad	CSR0003384
				Yes	Tamilnadu	Chennai	22.85	Yes	-	-
			Total				261.84			
d)	Amour	t spent in	Administrative overheads							
e)	Amour	t spent on	Impact Assessment, if ap	plicable						
(f)			ent for the Financial Year ((8b+8c+8d+8	le)			(₹ in	lacs)	261.8
g)			or set-off, if any							
	(i)		cent of average net profit		iny as per section	135(5)		(₹ in		242.5
	(ii)		ount spent for the Financi					(₹ in		261.8
	(iii)		mount spent for the finance					(₹ in	lacs)	19.2
	(iv)	Surplus a	arising out of the CSR proj	ects or progra	ammes or activitie	es of the previou	s financial years	, if any	1	



) Details of Unspent CSR amount for the preceding three financial years								
		SI No			1	2	3	Total		
		Preceding financial year					·			
		Amoun	t transferred to Unspent CSR Account under section	n 135 (6)						
			t spent in the reporting financial year							
			t transferred to any fund specified under Schedule	Name of the Fund		Not a	oplicable			
			per section 135(6), if any	Amount						
				Date of Transfer						
		Amoun	t remaining to be spent in succeeding financial ye							
	(b)		of CSR amount spent in the financial year for ong		vear(s):					
	(5)	(1) SI No.			1	2	3	Tota		
		(2) Project ID					-			
		(3) Name of the Project								
		(4) Financial year in which the project was commenced								
		(f) Project duration								
		(6) Total amount allocated for the project				Not a	oplicable			
		(7)	Amount spent on the project in the reporting Fi							
		 (7) Amount spent on the project in the reporting Financial Year (8) Cumulative amount spent at the end of reporting Financial Year 								
		(0)	Status of the project- Completed /Ongoing		_					
0	In ca		eation or acquisition of capital asset, furnish the c	acquired throu	gh CSR spent in th	e financial vear (as	et-wise det			
ŀ	(a)					5		Not Applic		
	(-)	SI.No. Details of the Capital Assets			Date of acquis	ition/creation				
	ł				-					
ŀ	(1-)	-			-					
ŀ	(b)									
	(c)				,					
	ŀ	SI.No. Name of the entity/public authority with address			Details of capital assets registered					
-		-								
	(d)	Provide details of the capital asset(s) created or acquired (including complete address and loca								
	ŀ	SI.No.	Details of the Capital assets created/acquired		Address and Ic	ocation of capital	asset			
_					1					
1		cify the section1	reason(s), if the company has failed to spend tw 35(5)	p per cent of the average net profit as	135(5) of the towards CSR	Companies Act, during the year un d amount of Rs.2	vith the provisions 2013 and has spent der reivew, which is 14.95 lakhs after se	Rs.261.84 la over and ab		
lote	for p	oint 8 (g)	(v): Amount available for set off in succeeding financia	years of ₹ 46.89 lakhs include excess spent	during the year 2	021-22 of ₹ 27.61 la	khs.			
ac	e:(Chenna	ai	6d∕-			Sd/-			
a t	e : :	22.05.	2023 P.R.VENK	TRAMA RAJA		PREM	G SHANKER			
att				SR COMMITTEE CHIEF EXECUTIVE OFFICER						



Annexure - 7

Form AOC-2

[Pursuant to Clause (h) of Sub-Section (3) of Section 134 of the Act and Rule 8(2) of the Companies (Accounts) Rules, 2014]

1. Details of contracts or arrangements or transactions not at arm's length basis - NIL

2. Details of material contracts or arrangement or transactions at arm's length basis -

M/s. Raja Charity Trust who has been appointed as Sole Selling Agent by the Company has received commission of \gtrless **1079.45 lakhs** for the sales made through them of \gtrless **1,07,945.28 lakhs** during the year 2022-23 (as approved by Shareholders in the AGM held on 19.08.2021).

On behalf of the Board of Directors For RAMCO INDUSTRIES LIMITED

Place : Chennai Date : 22.05.2023 P.R. VENKETRAMA RAJA CHAIRMAN



Annexure - 8

CONSERVATION OF ENERGY, TECHNOLOGY ABSORPTION AND FOREIGN EXCHANGE EARNINGS AND OUTGO

In terms of Section 134(3)(m) of The Companies Act, 2013 read with Rule 8(3) of The Companies (Accounts) Rules, 2014, the following information is furnished for the year ended 31.03.2023.

(a)	Steps taken to reduce energy losses and save the power	1. Installed Nylon Fans for all Humidification Plant for Energy Saving.				
		2. Installation of New Kaeser 600 CFM Compressor for Energy Saving.				
(b)	The steps taken by the Company for utilising alternate sources of energy	Already the Company had invested on windmills to generate green energy for their captive consumption.				
(c)	The capital Investment on energy conservation equipments	Nil				
в. т	ECHNOLOGY ABSORPTION					
(i)	Efforts made in Technology Absorption	1. Installation of New Truetzeller Blowroom line with 8 Nos. TC5+1 No. LC361 Carding at A Mill.				
(ii)	The benefits derived like product improvement, cost	1. Energy Savings.				
	reduction, product development or import substitution	2. Improved Yarn Realisation.				
		3. Manpower Reduction.				
(iii)	Incase of Imported technology (imported during the last 3 years reckoned from the beginning of the financial year)	Nil				
	a. The details of technology imported					
	b. The year of Import					
	c. Whether the technology been fully absorbed					
	d. If not fully absorbed, areas where absorption has not taken place, and the reasons thereof; and					
(iv)	The expenditure incurred on Research and Development	Not Applicable				
C. F	OREIGN EXCHANGE EARNINGS AND OUTGO (pertaining to Cot	ton Yarn Division)				
(a)	Foreign exchange earned in terms of actual inflows during the year	₹ 3,104 Lakhs				
(b)	Foreign exchange out go during the year in the term of actual outflows	₹ 12,869 Lakhs				



ANNEXURE - 8

CONSERVATION OF ENERGY, TECHNOLOGY ABSORPTION AND FOREIGN EXCHANGE EARNINGS AND OUTGO

In terms of Section 134(3)(m) of The Companies Act, 2013 read with Rule 8(3) of The Companies (Accounts) Rules, 2014, the following information is furnished for the year ended 31/03/2023.

Α.	CONSERV	ONSERVATION OF ENERGY (Pertaining to Building Products Division)						
	(a)	The Steps taken or impact on conservation of energy	 Diesel being used for hot air generator is replaced with PNG at Bihiya The existing Mercury and Sodium vapour lamps are replaced with LED lamps in all plants in a phased manner. 					
	utilizing alternate sources of energy		 Wind energy has been efficiently utilized. 50 KW Solar Panel installed at Silvassa. 					
	(c)	The capital investment on energy conservation equipment's	₹ 180 Lakhs (Approx.)					
Β.	TECHNOI	LOGY ABSORPTION						
	5, 1		Part replacement of Asbestos with synthetic Fibre to mitigate the risk of scarcity of Asbestos fibre					
	(ii)	The benefits derived like product improvement, cost reduction, product development or import substitution	 Hilux XFR - Extra fire rated Calcium Silicate Boards - tested for Jet fire Resistance Test as per ISO 22899-1:2021. Hiluw Lite plant commissioned 					
			 2) Hilux Lite plant commissioned. 3) SABS certification attained for HICEM Boards. 					
			4) Partial replacement of imported pulp by Indigenous pulp					
			5) R&D Lab accredited for NABL certification as per ISO 17025:2017					
	(iii)	In case of imported technology (imported during the last 3 years reckoned from the beginning of the financial year)	NIL					
	(a)	The details of technology imported	NIL					
	(b)	The year of Import	NIL					
	(C)	Whether the technology been fully absorbed	NIL					
	(d)	If not fully absorbed, areas where absorption has not taken place, and the reasons thereof; and	NIL					
	(iv)	The expenditure incurred on Research and Development	₹ 61 Lakhs(Approx.)					

ANNEXURE - 9

1. Disclosures relating to remuneration under Section 197(12) of the Companies Act, 2013, read with Rule 5(1) of Companies (Appointment and Remuneration of Managerial Personnel) Rules, 2014

i. & ii. The ratio of the remuneration of each director to the median remuneration of the employees of the company and the percentage increase in remuneration of each Director, Chief Executive Officer, Chief Financial Officer, Company Secretary or Manager, if any, in the Financial Year 2022-23.

Name of the Director / KMP and Designation	Ratio of Remuneration of each Director / to median remunera-tion of employees	% increase in remunera tion in the financial year 2022-23
Shri P.R. Venketrama Raja	3.52:1	18%
Shri P.V.Abinav Ramasubramaniam Raja	195:1	(37%)
Shri S.S. Ramachandra Raja	1.57:1	31%
Shri N.K. Shrikantan Raja	2.17:1	21%
Shri R.S. Agarwal	3.44:1	5%
Shri V. Santhanaraman	3.59:1	4%
Smt. Justice Chitra Venkataraman (Retd.)	3.00:1	5%
Shri Ajay Bhaskar Baliga	3.22:1	115%
Shri Prem G Shanker (Chief Executive Officer)	188.4:1	44%
Shri K. Sankaranarayanan (Chief Financial Officer)	36.9:1	15%
Shri S. Balamurugasundaram (Company Secretary)	17.5:1	18%

iii. The percentage increase in the median remuneration was 2.55%.

- iv. There were 1,905 permanent employees on the rolls of the Company, as on 31st March 2023.
- v. Average percentage increase made in the salaries of employees other than the managerial personnel in the financial year i.e. 2022-23 was 7.50% and the increase in the managerial remuneration of KMP for the same financial year was 7%.
- vi. MD's remuneration is 5% of the profits of the Company for a period of 5 years, calculated in accordance with Section 198 of the Companies Act, 2013 and in case of inadequate profits, remuneration is based on Section II Part II of Schedule V of the Companies Act, 2013.
- vii. Remuneration to Chief Executive Officer, Chief Financial Officer and Company Secretary for FY 22-23, includes taxable perquistes upon exercise of stock options. Had the prequisite value of ESOS not been considered in FY 22-23, the percentage increase in remuneration would be 7% for each of them.
- vii. It is hereby affirmed that the remuneration paid is as per the remuneration policy for Directors, Key Managerial Personnel and other employees.

On behalf of the Board of Directors For RAMCO INDUSTRIES LIMITED

Place : Chennai Date : 22nd May, 2023 P.R. VENKETRAMA RAJA CHAIRMAN



Annexure - 10

COMPLIANCE CERTIFICATE

[Pursuant to Regulation 13 of the Securities and Exchange Board of India (Share Based Employee Benefits and Sweat Equity) Regulations, 2021]

То

The Members **Ramco Industries Limited**, [CIN: L26943TN1965PLC005297] 47, PSK Nagar, Rajapalayam, Virudhunagar District - 626 108

We S Krishnamurthy & Co., Company Secretaries, are the Secretarial Auditors of Ramco Industries Limited (hereinafter referred to as "the Company") having CIN L26943TN1965PLC005297 and having its registered office at 47, P.S.K Nagar, Rajapalayam, Virudhunagar District - 626 108.

The Company has implemented **Employee Stock Option Scheme 2021 Plan A (ESOS 2021 - Plan A) and Employee Stock Option Scheme 2021 Plan B (ESOS 2021 - Plan B)** (hereinafter referred to as "ESOS 2021") pursuant to the ESOS Regulations and the Resolutions passed by the members at the 56th Annual General Meeting of the Company held on 19th August 2021 (56th AGM), and 57th AGM held on 10th August, 2022 (57th AGM)

During the year ended 31st March 2023, the Company was required to comply with The Securities and Exchange Board of India (Share Based Employee Benefits and Sweat Equity) Regulations, 2021, in respect of ESOS 2021 (Plan A and Plan B).

MANAGEMENT RESPONSIBILITY

The Company's Management is responsible for **implementation of ESOS 2021 (Plan A and Plan B)**, including designing, maintaining records and devising proper systems to ensure compliance with the provisions of all applicable laws/ regulations and ensuring that the systems are adequate and are operating effectively.

OUR CERTIFICATE

We are issuing this certificate as required under Regulation 13 of ESOS Regulations on the implementation of the ESOS by the Company during the financial year ended 31st March 2023, based on our verifications, which included the following:

- 1. ESOS 2021 (Scheme and Plans) details received from the Company;
- 2. Articles of Association of the Company;
- 3. Resolutions passed by the Board of Directors;
- 4. Special resolutions passed by the members at the 56th AGM for approval of the Scheme
- Ordinary resolutions passed by the members at the 57th AGM for variation of the Scheme by amending Clauses 10.2.3 and 10.2.4 on treatment of options by the eligible employees who have been granted shares under the Scheme, and Clause 11.7 on Certificate from Secretarial Auditors;
- 6. Minutes of the meetings of the Nomination and Remuneration Committee (NRC), which has been designated by the Company as the "Compensation Committee" for the purpose of the ESOS Regulations and accordingly administers ESOS 2021;
- 7. Detailed terms and conditions of ESOS 2021 Scheme and Plans as approved by the NRC;
- 8. Bank Statements for the application money received under the ESOS 2021 Plans;
- 9. Statements filed with National Stock Exchange of India Limited (NSE) and BSE Limited (BSE) in accordance with Regulation 10;
- 10. Disclosures in the Board's Report for the financial year ended 31st March 2023;
- 11. Applicable provisions of ESOS Regulations, Companies Act, 2013 and Rules made thereunder; and
- 12. E-Forms filed with the Ministry of Company Affairs, intimations to NSE and BSE, Corporate Actions executed through Depositories and other relevant documents.

We hereby certify that, in our opinion and to the best of our information and based on the records furnished for our verification, the representations made and the explanations given to us by the Company, its officers and agents, the Company has, during the financial year ended 31st March 2023, implemented the Employee Stock Option Scheme 2021 Plan A and Employee Stock Option Scheme 2021 Plan B in accordance with the ESOS Regulations and the Resolutions passed on 19th August, 2021, and 10th August, 2022.

We further wish to state that our opinion regarding such compliance is neither an assurance as to the future viability of the Company nor of the efficiency or effectiveness with which the management has conducted the affairs of the Company during the said financial year.

For S. KRISHNAMURTHY & CO., Company Secretaries [Firm Unique Identification No. P1994TN045300] (Peer Review Certificate No.739/2020)

K. Sriram Partner Membership No: F6312 Certificate of Practice No: 2215 UDIN: F006312E000353626

Place: Chennai Date : 22 May 2023

BUSINESS RESPONSIBILITY & SUSTAINABILITY REPORT

SECTION A: GENERAL DISCLOSURES

I. Details of the listed entity

1	Corporate Identity Number (CIN) of the Listed Entity	L26943TN1965PLC005297
2	Name of the Listed Entity	RAMCO INDUSTRIES LIMITED
3	Year of incorporation	27 th January, 1965
4	Registered address	47, P.S.K. Nagar, Rajapalayam 626 108
5	Corporate office address	Auras Corporate Centre, 6 th floor, 98-A, Dr Radhakrishnan Salai, Mylapore, Chennai 600 004, Tamil Nadu
6	Email	bms@ril.co.in
7	Telephone	044 2847 8585
8	Website	www.ramcoindltd.com
9	Financial Year reported	1st April 2022 to 31st March 2023 FY (2022-23)
10	Name of the Stock Exchange(s) where shares are listed	BSE Limited & National Stock Exchange of India Limited
11	Paid up Capital - ₹ In crores	8.68
12	Name and contact details of the person who may be contacted in case of any queries on the BRSR report	<u>Shri.Preston Davis C, Head - EHS and C</u> 044 2847 8585 EXTN:3445 Email : cpd@ril.co.in
13	Reporting boundary - Are the disclosures under this report made on a standalone basis (i.e. only for the entity) or on a consolidated basis (i.e. for the entity and all the entities which form a part of its consolidated financial statements, taken together).	The disclosures under this report are made on a Standalone basis

II. Products/services

14. Details of business activities (accounting for 90% of the turnover):

S. No.	Description of MainActivity	Description of Business Activity	% of Turnover of the entity
1	Fibre Cement Sheet	Manufacture of Fibre Cement Boards, Insulation Boards of vegetables fibre, straw, or wood waste, agglomerated with cement & other mineral binders.	83.04

15. Products/Services sold by the entity (accounting for 90% of the entity's Turnover):

S. No.	Product/Service NIC Code				% of total Turnover contributed
		Group	Class	Sub Class	
1.	Preparation and Spinning of Cotton fibre including blended cotton	131	1311	13111	15.77
2.	Manufacture of Insulation Boards of vegetables fibre, straw or wood waste, agglomerated with cement & other mineral binders	239	2395	23956	83.04
3.	Electric power generation using other Non-Conventional sources	351	3510	35106	0.14



III. Operations

16. Number of locations where plants and/or operations/offices of the entity are situated:

Location	Number of plants	Number of offices	Total
National	10 - Building products division	-	10
	1 - Textile division (cotton Yarn)	-	1
International	2	1	3

17. Markets served by the entity:

a. Number of locations

Locations	Number
National (No. of States)	23
International (No. of Countries)	32

- b. What is the contribution of exports as a percentage of the total turnover of the entity? The contribution of exports to the turnover is 4.
- c. A brief on types of customers
 Project Associates, Trade Associates, Distributors and Direct project customers.

IV. Employees

- 18. Details as at the end of Financial Year:
 - a. Employees and workers (including differently abled):

C No	Particulars	Total	Ма	ale	Female				
S. No.	Particulars	(A)	No. (B)	% (B/A)	No. (C)	% (C/A)			
	EMPLOYEES								
1.	Permanent (D)	697	692	99	5	1			
2.	Other than Permanent (E)	-	-	-	-	-			
3.	Total employees (D+E)	697	692	99	5	1			
		WORKERS							
4.	Permanent (F)	1007	714	71	293	29			
5.	Other than Permanent (G)	1825	1825	100	-	-			
6.	Total workers (F + G)	2832	2539	90	293	29			

b. Differently abled Employees and workers:

C No	Deutionland	Total	Ma	ale	Female	
S. No.	Particulars	(A)	No.(B)	% (B/A)	No.(C)	% (C/A)
	DIFFERENTLY ABLEI	D EMPLOYE	ES			
1.	Permanent (D)	-	-	-	-	-
2.	Other than Permanent (E)	-	-	-	-	-
3.	Total differentlyabled employees (D + E)					
	DIFFERENTLY ABLE	D WORKER	s			
4.	Permanent (F)	-	-	-	-	-
5.	Other than Permanent (G)	-	-	-	-	-
6.	Total differentlyabled workers (F + G)	-	-	-	-	-

19. Participation/Inclusion/Representation of women

	Total	No. and percentage	of Females
	(A)	No. (B)	% (B/A)
Board of Directors	8	1	13
Key Management Personnel	3	-	-

20. Turnover rate for permanent employees and workers

	FY 2022-23				FY 2021-22	2	FY 2020-21			
	Male	Female	Total	Male	Female	Total	Male	Female	Total	
Permanent Employees	13.92%	0%	13.82%	10.07%	0%	10.02%	7.73%	25%	7.81%	
Permanent Workers #	10.10%	26.57%	15.62%	9.72%	22.01%	13.48%	10.77%	22.85%	14.30%	

No resignation for worker category

V. Holding, Subsidiary and Associate Companies (including joint ventures)

21. (a) Names of holding / subsidiary / associate companies / joint ventures

S. No.	Name of the holding/ subsidiary/associate companies /joint ventures(A)	Indicate	% of shares held by listed entity	Does the entity indicated at column A, participate in the Business Responsibility initiatives of the listed entity? (Yes/No)
1.	Sudharsanam Investments Limited	Subsidiary	100	The Business Responsibility initiatives of the holding company are applicable to the Subsidiary Company as well.
2.	Sri Ramco Lanka (Pvt.) Limited, Sri Lanka	Subsidiary	99.99	The Business Responsibility initiatives of the holding company are applicable to the Subsidiary Company as well.
3.	Sri Ramco Roofings Lanka (Pvt.) Limited, Sri Lanka	Subsidiary	1.27	The Business Responsibility initiatives of the holding company are applicable to the Subsidiary Company as well.
4.	The Ramco Cements Limited	Associate	21.36	No
5.	Rajapalayam Mills Limited	Associate	1.73	No
6.	Ramco Systems Limited	Associate	20.18	No
7.	Ramco Industrial and Technology Services Limited	Associate	1.05	No
8.	Madurai Trans Carrier Limited	Associate	17.17	No
9.	Lynks Logistics Limited	Associate	22.60	No

VI. CSR Details

- 22. (i) Whether CSR is applicable as per section 135 of Companies Act, 2013: Yes
 - (ii) Turnover (in ₹.) : 1,310.06 crores
 - (iii) Net worth (in ₹.) : 1,090.55 crores

VII. Transparency and Disclosures Compliances

23. Complaints/Grievances on any of the principles (Principles 1 to 9) under the NationalGuidelines on Responsible Business Conduct:

Stakeholder group from whom complaint isreceived	Grievance Redressal Mechanism in Place (Yes/No)	Curr	FY 2022-23 rent Financial Y	ear	Previ	FY 2021-22 Previous Financial Year			
	(If Yes, then provide web- link for grievance redress policy)	No of complaints filed during theyear	No of complaints pending resolution at close of the year	Remarks	No of complaints filed during the year	No of complaints pending resolution at close of the year	Remarks		
Communities	-	-	-	-	-	-	-		
Investors (other than shareholders)	-	-	-	-	-	-	-		
Shareholders	Yes	-	-	-	-	-	-		
Employees and workers	Yes	Nil	Nil	Nil	Nil	Nil	Nil		
Customers	Yes	Nil	Nil	Nil	Nil	Nil	Nil		
Value Chain Partners	-	-	-	-	-	-	-		
Other (please specify)	-	-	-	-	-	-	-		

24. Overview of the entity's material responsible business conduct issues

Please indicate material responsible business conduct and sustainability issues pertaining to environmental and social matters that present a risk or an opportunity to your business, rationale for identifying the same, approach to adapt or mitigate the risk along-with its financial implications, as per the following format

S. No.	Material issue identified	Indicate whether riskor opportunity (R/O)	Rationale for identifying the risk/opportunity	In case ofrisk, approach toadapt ormitigate	Financial implications of the risk or opportunity (Indicate positive omegative implications)
	-	-	-	-	-
	-	-	-	-	-

• At RIL, the sustainability focus areas will be determined through a thorough materiality analysis of the expectations and requirements of key stakeholder groups. This exercise will be carried out this financial year.

SECTION B: MANAGEMENT AND PROCESS DISCLOSURES

This section is aimed at helping businesses demonstrate the structures, policies and processes put in place towards adopting the NGRBC (National Guidelines on Responsible Business Conduct) Principles and Core Elements.

Questions							P 1		P 2	Р 3	P 4		P 5	Р 6	Р 7		P 8	Р 9
Policy and management processes																	·	
1. a. Whether your entity's policy/policies of core elements of the NGRBCs. (Yes/No)	cover	eacl	h pri	ncipl	e an	d its	Y		Y	Y	Y	,	Y	Y	Y		Y	Y
b. Has the policy been approved by the	Board	d? (Y€	es/N	o)			Y		Y	Υ	Y		Y	Υ	Y		Y	Y
c. Web Link of the Policies, if available : h	nttp:/	//ww	/w.ra	amcoi	ndlto	d.cor	n/po	licie	es.as	Х								
2. Whether the entity has translated thepolic	y into	o pro	cedu	ires. ((Yes/	No)	Y		Y	Υ	Y		Y	Υ	Y	,	Y	Y
3. Do the enlisted policies extend to your value	e chair	n par	rtner	rs? (Ye	es/No))	Y		Y	Υ	Y		Y	Υ	Y	,	Y	Υ
 Name of the national and internatio certifications/labels/ standards (e.g. Forest Council, Fairtrade, Rainforest Alliance, Truste (e.g. SA 8000, OHSAS, ISO, BIS) adopted by you mapped to each principle. 	Stewa a) sta	ardsh andar	nip rds	are s conc team revie funct	subje erne n rev ews t tions	ect t d ex iews he c in l	o ro terna the ompl ine v	utin al ag SOP liand with	e mo jenci of t ce of the	her s onitor es on he va the s SOP's e Mar	ing / peri- rious aid p s es	'eva odica fun oolici tabli	aluat al ba ctior ies fo shed	ion / isis. T is of ollow	' revi he ir the c ed by	iew nterr comp y the	by t nal a pany e var	he ud ar iou
5. Specific commitments, goals and targets entity with defined timelines, ifany.	set	by t	he	RIL w aspe						bility	stra	tegy	2030) that	will	focu	is on	ke
 Performance of the entity against the commitments, goals and targets along-with case the same are not met. 										ross I nancia					l be s	set ir	nterr	all
	ho hi	usino	220	Suct	ainak	ility	at D		o Ind	uetrio	c Lim	itod	ic		onsk	arino	d in	0
7. Statement by director responsible for th	G r denti	elate ity h	ed	foun grow succe enga	ding /s the ess li igem	philo e soc es in ent v	osoph iety ensui vith u	ny, " and ring us, f	Wes comi ourst orit	ustrie hould munit akeho is tha	belie y aro olders it wh	eve t und are ich p	that that consi iowei	shoul istent rs ead	d also ly sat ch of	orga ogro isfieo usa	aniza ow'. d in t t Rai	tio Ou he
responsibility report, highlighting ES challenges, targets and achievements (listed	G r d enti isclos	relate ity h sure)	ed as for	foun grow succe enga Indu	ding /s the ess lingem stries Pres 2847	phile e soc es in ent v s Lim ston 858!	bsoph iety ensurvith u ited f Davis 5 EX1	ny, " and ring us, f to st s C, FN:3	We s comi our st or it retch Head	hould nunit akeho is tha	belie y aro olders it wh ooten	eve t und are ich p tial t	that that consi iowei	shoul istent rs ead	the dalso lysat chof	orga ogro isfieo usa	aniza ow'. d in t t Rai	tio Ou hei
 Statement by director responsible for the responsibility report, highlighting ES challenges, targets and achievements (lister flexibility regarding the placement of this defined and oversight of the responsibility policy (ies). Does the entity have a specified Committed responsible for decision making on sustaination and sustaination and sustaination and sustaination and supervised the responsible for decision making on sustaination. 	G r d enti isclos onsibl e Bu tee o	relate ity h sure) le f usine	ed as for ess e Bo	foun grow succe enga Indu: Shri. 044 Ema pard/	ding /s the ess lingem stries Pres 2847 il: cp Dire	phile es soc es in s Lim ston 8589 od@ri ctor	bsoph iety ensurvith u ited f Davis 5 EXT il.co	ny, " and us, f to st s C, TN:3 .in	We s comi our st or it retch Head	hould munit akeho is tha our p	belie y aro olders it wh ooten	eve t und are ich p tial t d C	that that consi iowei	shoul istent rs ead	the dalso lysat chof	orga o gro isfieo us a neigh	aniza ow'. d in t t Rai	tio Ou hei mc
 Statement by director responsible for the responsibility report, highlighting ES challenges, targets and achievements (lister flexibility regarding the placement of this defined as the responsibility policy (ies). Details of the highest authority responsibility policy (ies). Does the entity have a specified Committee and the placement of t	G r d enti isclos onsibl e Bu tee o	relate ity h sure) le f usine	ed as for ess e Bo	foun grow succe enga Indu: Shri. 044 Ema pard/	ding /s the ess lingem stries Pres 2847 il: cp Dire	phile es soc es in s Lim ston 8589 od@ri ctor	bsoph iety ensurvith u ited Davis 5 EXT il.co	ny, " and us, f to st s C, TN:3 .in	We s compour st or it retch Heac 445	hould munit akeho is tha our p I - EH	belie y aro olders it wh poten S and Y	are dich p tial t	that that consi owe o sca	shoul istent rs ead ale ne	the d also ly sat ch of wer h	orga o gro isfiec us a neigh	aniza ow'. d in t t Ran its.	tio Ou hei mc
 Statement by director responsible for the responsibility report, highlighting ES challenges, targets and achievements (lister flexibility regarding the placement of this defined as the placement of the definition of the highest authority responsibility policy (ies). Does the entity have a specified Committed responsible for decision making on sustaination. No). If yes, provide details. 	G r d enti isclos onsibl e Bu tee o ability	relate ity h sure) le f usine of the y rela	ed as for ess e Bo ated	foun grow succe enga Indu: Shri. 044 Ema ard/ issue	ding vs the ess li gem stries 2847 il: cp Dire es? (Y	phile e soc es in ent v s Lim ston 858! od@r ctor ctor es /	bsophiety ensurvith u ited 1 Davis 5 EXT il.co.	ny, " and us, f to st s C, IN:3	We s compour st or it retch Head 445	hould munit akeho is tha our p I - EH Y Risk	belia y aro olders it wh ooten S and Y Mana	eve t und are ich p tial t d C	that that consi owe o sca	shoul istent rs eac ale ne Y	the d also ly sat ch of wer h	orga o gro isfiec us a neigh	aniza ow'. d in t t Ran its.	tio Ou hei mc
 Statement by director responsible for the responsibility report, highlighting ES challenges, targets and achievements (lister flexibility regarding the placement of this defined and oversight of the responsibility policy (ies). Does the entity have a specified Committed responsible for decision making on sustaination and sustaination and sustaination and sustaination and supervised the responsible for decision making on sustaination. 	G r d enti isclos onsible e Bu tee o ability	le f ity h le f usine of the y relation	ed as for ess e Bo ated	foun grow succe enga Indu: Shri. 044 Ema ard/ issue	ding /s the ess li gem . Pre: 2847 Dire Dire ess? (\ bus bus bus bus bus	phild e soc es in v s Lim ston 8589 od@r ctor ctor ctor es /	psophiety iety iety iety iety iety iety iety	ny, " and ring o us, f to st s C, in FN:3 .in duct	We s common store the second state of the seco	hould munit akeho is tha our p I - EH Y Risk	beliders y aroo olders t wh ooten S and Y Mana ompa requ	eve t und f s are c ich p tial t I C gem any: ency	that that consi ower o sca Y ent (/ (Ar Iy / J	shoul istent rs eac ale ne Y	the d also ly sat ch of wer h hittee ly/ Ha	orga o grc isfiec us a heigh e e alf y	niza ow'. d in t t Ran its. Y	tio Ou hei mc
 Statement by director responsible for the responsibility report, highlighting ES challenges, targets and achievements (lister flexibility regarding the placement of this defined and oversight of the Responsibility policy (ies). Does the entity have a specified Committee responsible for decision making on sustaination. If yes, provide details. Details of Review of NGRBCs (National Guide for the responsion of the responsion of the responsible for the responsible. 	G r d enti isclos onsible e Bu tee o ability	le f ity h le f usine of the y relation	ed as for ess e Bo ated	foun grow succ enga Indu: Shri. 044 Ema ard/ issue	ding /s the ess li gem . Pre: 2847 Dire Dire ess? (\ bus bus bus bus bus	phild e soc es in v s Lim ston 8589 od@r ctor ctor ctor es /	psophiety iety iety iety iety iety iety iety	ny, " and ring o us, f to st s C, in FN:3 .in duct	We s common store the second state of the seco	hould munit akeho is tha our p I - EH Y Risk	beliders y aroo olders t wh ooten S and Y Mana ompa requ	eve t und f s are c ich p tial t I C gem any: ency	that that consi ower o sca Y ent (/ (Ar Iy / J	shoul istent rs eac ale ne Y Y Comm	the d also ly sat ch of wer h hittee ly/ Ha	orga o grc isfiec us a heigh e e alf y	niza ow'. d in t t Ran its. Y	tio Ou hei mc
 Statement by director responsible for the responsibility report, highlighting ES challenges, targets and achievements (lister flexibility regarding the placement of this defined and oversight of the Responsibility policy (ies). Does the entity have a specified Committee responsible for decision making on sustaination. If yes, provide details. Details of Review of NGRBCs (National Guide for the responsion of the responsion of the responsible for the responsible. 	GG r d entii isclos	le f lusine f the on re Indi the	ed as for ess ated espoi icate Boa	foun grow succenga Indu: Shri. 044 Ema ard/ issue msible e whe p by C rd/ A	ding s the ess li gem stries 2847 Direc Direc e bus ether Direc ny o P	phild soc es in ent v s Lim ston 858! od@r ctor ctor rev tor / ther P	bosophiety ensuivith t ited 1 Davis 5 EXT i1.co. Y Com Com	ny, " and and us, f to st s C, FN:3 in duct was mit	We s common structure or it retch Heac 445 Y Y) by tee tee P	hould munit; akeho is tha our p 1 - EH Y Risk the C	belii y aro blders t wh poten S and S and Y Mana ompa requ Qua	eve t und are c ich p tial t d C gem any: ency rterl	that that consi ower o sca Y ent (/ (Ar sp y / A sp P	shoul istent rs eac ale ne Y Comn nnual Any o pecif	the d also data also also data also	orga o grcc isfiec us a heigh e alf y - pla	niza ow'. d in t t Ran ts. Y earl ease P	tio Ou hei mc y/



11. Has the entity carried out independent assessment/ evaluation of the working of its policies by an external	P1	P2	P3	Ρ4	Ρ5	P6	Ρ7	P8	Р9
agency? (Yes/No). If yes, provide name of the agency.	NO	NO	NO	NO	NO	YES	NO	NO	NO

12. If answer to question (1) above is 'No' i.e. not all Principles are covered by a policy, reasons to be stated:

Questions	P1	P2	P3	P4	P5	P6	P7	P8	P9
The entity does not consider the Principles material to its business (Yes/No)	-	-	-	-	-	-	-	-	-
The entity is not at a stage where it is in a position to formulate and implement the policies on specified principles (Yes/No)	-	-	-	-	-	-	-	-	-
The entity does not have the financial or/human and technical resources available for the task (Yes/No)	-	-	-	-	-	-	-	-	-
It is planned to be done in the next financialyear (Yes/No)	-	-	-	-	-	-	-	-	-
Any other reason (please specify)	-	-	-	-	-	-	-	-	-

SECTION C: PRINCIPLEWISE PERFORMANCE DISCLOSURE

This section is aimed at helping entities demonstrate their performance in integrating the Principles and Core Elements with key processes and decisions. The information sought is categorized as 'Essential' and 'Leadership'. While the essential indicators are expected to be disclosed by every entity that is mandated to file this report, the leadership indicators may be voluntarily disclosed by entities which aspire to progress to a higher level in their quest to be socially, environmentally, and ethically responsible.

PRINCIPLE 1: Businesses should conduct and govern themselves with integrity, and in a manner that is Ethical, Transparent and Accountable

- The first principle is about the governance structure of the organization. It should be based on ethical ways of doing business with integrity and accountability.
- It is based on the organization's need to be truthful and transparent to its stakeholders, and make all information, about the decisions taken on matters that affect them, accessible to them. This also emphasizes that the structure of governance is in line with the UN Sustainable Goal 16 for Peace, Justice, and Strong Institutions.
- The core elements of the principle are all about the way governance structure is to be made.

The governing structure of the organization should:

- Formulate a system of policies and procedures that promote the principle and prevent misuse by effective actions.
- Make sure that the principles of the guideline are made available, communicated, trained, and implemented in every function and operation of the organization.
- Encourage the implementation of this principle in the overall value chain of the business
- Transparently report and make available the information to all the stakeholders and affected parties. This information should cover the strategies, policies, procedures, practices, financial and non-financial performance, such as pollution, resource usage, affected environment and communities.
- Comply with all the legal and statutory requirements and obligations, facilitate fair competition, and treat stakeholders with equality and justice.
- Deal strictly with third parties that violate or dilute the principle.
- Have a system that identifies and avoids all kinds of conflicts of interests among the stakeholders.
- Have a system that prevents illegal and unfair practices and ensures actions against violations.
- Ensure timely payment of all taxes, levies, and duties relating to the business.

Under the Principles the company needs to disclose the details in Essential & Leadership Indicators.



Essential Indicators

1. Percentage coverage by training and awareness programmes on any of the Principles during the financial year:

Segment	Total number of training and awareness programmes held	Topics / principles covered under the training and its impact	%age of persons in respective category covered by the awareness programmes
Board of Directors	-	Nil	0%
Key Management Personnel	1	Awareness Programmes,	100%
Employees other than BOD and KMPs	2	Well-being Programmes, Regulatory Updates,	60%
Workers	5	Safety, ESG, Behavioural and Technical Programmes	60%

2. Details of fines / penalties /punishment/ award/ compounding fees/ settlement amount paid in proceedings (by the entity or by directors / KMPs) with regulators/ law enforcement agencies/ judicial institutions, in the financial year, in the following format (Note: the entity shall make disclosures on the basis of materiality as specified in Regulation 30 of SEBI (Listing Obligations and Disclosure Obligations) Regulations, 2015 and as disclosed on the entity's website):

	NGRBC Principle	Name of the regulatory/ enforcement agencies/judicial institutions	Amount (In INR)	Brief of the case	Has an appeal been preferred?
Penalty/ Fine	-	Nil	-	-	-
Settlement	-	Nil	-	-	-
Compounding fee	-	Nil	-	-	-

Non-Monetary

	NGRBC Principle	Name of the regulatory/ enforcement agencies/ judicial institutions	Brief of the case	Has an appeal been preferred?
Imprisonment	-	Nil	-	-
Punishment	-	Nil	-	-

3. Of the instances disclosed in Question 2 above, details of the Appeal/ Revision preferred in cases where monetary or nonmonetary action has been appealed.

Case Details	Name of the regulatory/ enforcement agencies/ judicial institutions
Nil	Nil
Nil	Nil
Nil	Nil

RAMCO INDUSTRIES LIMITED

4. Does the entity have an anti-corruption or anti-bribery policy? If yes, provide details in brief and if available, provide a web-link to the policy.

Yes, Anti-Corruption is governed under the Code of Conduct for Board of Directors and Senior Management Personnel and Whistle Blower Policy for establishing Vigil Mechanism. The Company's policies viz. Code of Conduct for Board of Directors and Senior Management Personnel and Whistle Blower Policy lay down the rules and procedures by which any stakeholder can report the actual or suspected improper activities of any kind, fraud and violation of company's code of conduct. The whistle blower policy extends to individuals who are in full time or part time employment with the company or its subsidiaries including those serving as consultants and contract/third party employees.

5. Number of Directors/KMPs/employees/workers against whom disciplinary action was taken by any law enforcement agency for the charges of bribery/ corruption:

Commont	Current Financial Year	Previous Financial Year
Segment	FY 2022 - 2023	FY 2021 - 2022
Board of Directors	Nil	Nil
Key Management Personnel	Nil	Nil
Employees other than BOD and KMPs	Nil	Nil
Workers	Nil	Nil

6. Details of complaints with regard to conflict of interest:

	Current Fin	ancial Year	Previous Financial Year FY 2021 - 2022		
Segment	FY 2022	2 - 2023			
	Number Remarks		Number	Remarks	
Number of complaints received in relation to issues of Conflict of Interest of the Directors	Nil		Nil		
Number of complaints received in relation to issues of Conflict of Interest of the KMPs	Nil		Nil		

Leadership Indicators

1. Awareness programmes conducted for value chain partners on any of the Principles during the financial year:

Total number of awareness programmes held	Topics / principles covered under the training	% of value chain partners covered (by value of business done with such partners) under the awareness programmes
2	Safety Systems	100% All the vendors who are having business in our Factory premises are educated on our various policies and statutory obligation.

2. Does the entity have processes in place to avoid/ manage conflict of interests involving members of the Board? If Yes, provide details of the same.

Yes, Ramco Industries Limited have a Code of Conduct for Board Members and Senior Management Personnel, Whistle Blower Policy for establishing Vigil Mechanism and Grievance redressal policy for redressal of all kinds of grievances.



PRINCIPLE 2: Businesses should provide goods and services in a manner that is sustainable and safe.

- The second principle is related to the UN Sustainable Goal 12 for production and consumption of resources.
- It focuses on protecting earth's natural resources by responsible consumption, efficient production creating value adding products with reduced impacts to the environment and society throughout the product life cycle from concept to disposal.
- The core idea is to have circularity in the operations to have material sustainability in the whole value chain and to Encourage resource-efficient and low carbon-emitting methods and technologies for the design and manufacture of products and services, lowering environmental and social impacts.
- Provide adequate and accurate information to the stakeholders about the impacts to the environment and society due to the product or service throughout the lifecycle from concept to disposal. This can be done though product labelling, company websites, advertisements, and promotional programs.
- Make efforts to take back the waste generated such as, the used packaging or the spent consumables, reuse or recycle, or dispose them without affecting the environment or people.
- As the core elements of Principle 2 mainly discuss about the efficient manufacturing of products, safety aspects and handling of goods, the company may give title of the policy relevant to goods & services and product safety.

Essential Indicators

1. Percentage of R&D and capital expenditure (capex) investments in specific technologies to improve the environmental and social impacts of product and processes to total R&D and capex investments made by the entity, respectively.

	Current Financial Year	Previous Financial Year	Details of improvements in	
	FY 2022 - 2023	FY 2021 - 2022	environmental and social impacts	
R & D	0.025	0.020	Energy saving lighting	
САРЕХ	0	0	arrangements, Green building constructions.	

2. Does the entity have procedures in place for sustainable sourcing? Yes

If yes, what percentage of inputs were sourced sustainably?

34.98%, Ramco Industries Limited follow sustainable procurement practices in which it sources materials locally and optimize distance and time travelled by raw materials, to reduce fuel consumption as well as emissions. Ramco Industries Limited have planned to declare after Sustainable Sourcing study from next year Ramco Industries Limited follow sustainable procurement practices in which it sources materials locally and optimize distance and time travelled by raw materials, to reduce fuel consumption as well as emissions. Ramco Industries Limited have planned to declare after Sustainable Sourcing study from next year.

3. Describe the processes in place to safely reclaim your products for reusing, recycling and disposing at the end of life, for (a) Plastics (including packaging) (b) E-waste (c) Hazardous waste and (d) other waste.

Plastics (including packaging) - Sold to Authorized recyclers.

E-waste - Buy back basis/Sold to Authorised recyclers.

Hazardous waste and other waste - Recycled in the production process.

4. Whether Extended Producer Responsibility (EPR) is applicable to the entity's activities: Yes

If yes, whether the waste collection plan is in line with the Extended Producer Responsibility (EPR) plan submitted to Pollution Control Boards?

Yes, EPR is applicable to Ramco Industries Limited. The Extended Producers Responsibility (EPR) framework (under the Plastic Waste Management Rules, 2016) lays down guidelines for the responsible management of managing plastic waste generated, with the larger aim of minimizing plastic litter in the environment.

Leadership Indicators

1. Has the entity conducted Life Cycle Perspective / Assessments (LCA) for any of its products (for manufacturing industry) or for its services (for service industry)? If yes, provide details: NO

NIC Code	Name of Product /Service	% of total Turnover contributed	Boundary for which the Life Cycle Perspective / Assessment was conducted	Whether conducted by independent external agency	Results communicated in public domain. If yes, provide the web-link.
239	Calcium Silicate Board, Fiber Cement board and non-asbestos Fiber cement corrugated sheets	18.20	Cradle-to-Gate	Yes. Thinkstep Sustainability Solutions Pvt. Ltd., Mumbai.	Yes. <u>S-P-</u> <u>01410 - Fibre</u> <u>cement product</u> (Greencor roofing <u>sheet, Hicem</u> <u>fibre cement</u> <u>board and</u> <u>Hilux calcium</u> <u>silicate board</u>) (environdec.com)

2. If there are any significant social or environmental concerns and/or risks arising from production or disposal of your products / services, as identified in the Life Cycle Perspective / Assessments (LCA) or through any other means, briefly describe the same along-with action taken to mitigate the same. No

Name of Product / Service	Description of the risk / concern	Action Taken
Nil	Nil	-

3. Percentage of recycled or reused input material to total material (by value) used in production (for manufacturing industry) or providing services (for service industry).

	Recycled or re-used input material to total material					
Name of Product / Service	Current Financial Year	Previous Financial Year				
	FY 2022 - 2023	FY 2021 - 2022				
Nil	Nil	-				

4. Of the products and packaging reclaimed at end of life of products, amount (in metric tonnes) reused, recycled, and safely disposed, as per the following format:

	Cu	rrent Financial Ye	ar	Previous Financial Year			
NIC Code		FY 2022 - 2023		FY 2021 - 2022			
	Re-used	Recycled	Safely Disposed	Re-used	Recycled	Safely Disposed	
-	-	-	-	-	-	-	

5. Reclaimed products and their packaging materials (as percentage of products sold) for each product category.

Indicate product category	Reclaimed products and their packaging materials as % of total products sold in respective category
-	-



PRINCIPLE 3: Businesses should respect and promote the well-being of all employees, including those in their value chains.

- The equity, dignity, and quality of life for the employees are the crux of this Principle and are related to the UN SDG 8 for Decent Work and Economic Growth.
- This covers all the people in the complete value chain, addressing all kinds of discrimination and encouraging diversity. The quality of life encompasses the whole family of the employee. There are ten core elements to the principle that covers both the organization and the entities in its value chain. Both entities must comply with the regulatory and statutory requirements, and further provide equal opportunity to all the employees during recruitment, promotions, appraisals, and exit from the organisation.
- The core idea is to Encourage collective bargaining, unions and associations, and have appropriate systems for grievance redressal, prevent child labour and slave labour in all forms, Support work life balance for all employees, provide a safe and hygienic place of work with provisions for gender specific requirements, provide required training and skill upgradation for the employees with access to learning opportunities.

Essential Indicators

					% of e	mployees cov	vered by				
Category	Total	Health Insurance		Accident Insurance		Maternity Benefits		Paternity Benefits		Day Care Facilities	
	(A)	Number (B)	% (B/A)	Number (C)	% (C/A)	Number (D)	% (D/A)	Number (E)	% (E/A)	Number (F)	% (F/A)
					Permanent	Employees					
Male	692	692	100	692	100	0	0	-	-	-	-
Female	5	5	100	5	100	5	100	-	-	-	-
Total	697	697	100	697	100	5	100	-	-	-	-
				Oth	er than Perm	anent Emplo	yees				
Male	-	-	-	-	-	-	-	-	-	-	-
Female	-	-	-	-	-	-	-	-	-	-	-
Total	-	-	-	-	-	-	-	-	-	-	-

1. (a) Details of measures for the well-being of employees:

(b) Details of measures for the well-being of workers:

		% of employees covered by									
	Tabal	Health Insurance		Accident	Accident Insurance		Maternity Benefits		Paternity Benefits		Facilities
	Total (A)	Number (B)	% (B/A)	Number (C)	% (C/A)	Number (D)	% (D/A)	Number (E)	% (E/A)	Number (F)	% (F/A)
					Permanent	Employees					
Male	714	714	100	714	100	-	-	-	-	-	-
Female	293	0	0	293	100	293	100	-	-	-	-
Total	1007	714	100	1007	100	293	100	-	-	-	-
				Oth	er than Perm	anent Emplo	yees				
Male	1825	0	-	1825	100	-	-	-	-	-	-
Female	0	0	-	-	-	-	-	-	-	-	-
Total	1825	0	-	1825	100	-	-	-	-	-	-



2. Details of retirement benefits, for Current FY and Previous Financial Year.

	Cu	rrent Financial Ye	ear	Previous Financial Year FY 2021 - 2022			
		FY 2022 - 2023					
Benefits	No. of employees covered as a % of total employees	No. of workers covered as a % of total workers	Deducted and deposited with the authority	No. of employees covered as a % of total employees	No. of workers covered as a % of total workers	Deducted and deposited with the authority	
PF	100%	100%	100%	100%	100%	100%	
Gratuity	100%	100%	100%	100%	100%	100%	
ESI	73 persons-100% coverable employees	942 persons 100% coverable workers	100%	97 persons-100% coverable staff	877 persons 100% coverable workers	100%	
Others - PIs Specify	-	-	-	-	-	-	

3. Accessibility of workplaces:

Are the premises / offices of the entity accessible to differently abled employees and workers, as per the requirements of the Rights of Persons with Disabilities Act, 2016? If not, whether any steps are being taken by the entity in this regard.

Yes - Have accessibility facility such as Wheelchair facility, Lift and means of access such as Pathways, Ramps, Signage, Pedestrian Crossing, etc.

4. Does the entity have an equal opportunity policy as per the Rights of Persons with Disabilities Act, 2016? If so, provide a web-link to the policy.

Yes. We have equal opportunity policy as per the rights of persons with Disabilities act 2016. Weblink - https://www.ramcoindltd.com/file/Investors/Policies/BR_Policy.pdf

5. Return to work and Retention rates of permanent employees and workers that took parental leave.

	Permanent	Employees	Permanent Workers		
	Return to work rate	Retention rate	Return to work rate	Retention rate	
Male	NA	NA	NA	NA	
Female	100%	100%	100%	100%	
Total	1	1	1	1	

6. Is there a mechanism available to receive and redress grievances for the following categories of employees and worker? If yes, give details of the mechanism in brief.

Gender	Yes/No (If Yes, then give details of the mechanism in brief)			
Permanent Employees				
Other than Permanent Employees	Vez	A grievance redressal process is followed t ensure all permanent and other employee		
Permanent Workers	Yes	and workers grievances are addressed and closed.		
Other than Permanent Workers				



	Cui	rrent Financial Yea	ar	Previous Financial Year FY 2021 - 2022			
		FY 2022 - 2023					
Category	Total employees / workers in respective category (A)	No. of employees / workers in respective category, who are part of association(s) or Union (B)	% (B/A)	Total employees / workers in respective category (C)	No. of employees / workers in respective category, who are part of association(s) or Union (D)	% (D/C)	
Total Permanent Employees	697	0	0	867	0	Not Applicab	
Male	692	0	0	853	0	Not Applicab	
Female	5	0	0	14	0	Not Applicab	
Total Permanent Workers	1007	266	0.26	1011	273	27.00	
Male	714	266	0.37	730	273	32.46	
Female	293	0	0	281	0	Not Applicabl	

7. Membership of employees and worker in association(s) or Unions recognised by the listed entity:

8. Details of training given to employees and workers:

		Current Financial Year in man hours FY 2022 - 2023					Previous Financial Year in man hours				
							FY 2021 - 2022				
Category	On Health and safet Total measures		-	On skill upgradation (D)					On skill upgradation		
	(A)	Number (B)	% (B/A)	Number (C)	% (C/A)		Number (E)	% (E/D)	Number (F)	% (F/D)	
		· · · · · ·		E	mployees						
Male	8700	1845	21.2	6855	78.79	2221	1569	70.64	652	29.36	
Female	8	3	37.5	5	62.5	14	7	50	7	50	
Total	8708	1848	21.22	6860	78,78	2235	1576	70.51	659	29.49	
					Workers						
Male	5046.5	3318.5	65.76	1728	34.24	668	616	92.22	52	7.78	
Female	2762	1230	44.53	1532	55.47	586	530	90.44	56	9.56	
Total	7808.5	4548.5	58.25	3260	41.75	1254	1146	91.39	108	8.61	



0	Details of performance and career development reviews of employees and wor	kori
9.	Details of perioringlice and career development reviews of employees and wor	Ker.

	Cur	rent Financial Ye	ar	Previous Financial Year FY 2021 - 2022			
Category		FY 2022 - 2023					
	Total(A)	Number (B)	% (B/A)	Total (C)	Number (D)	% (D/C)	
			Employees				
Male	692	657	94.94	881	723	82.07	
Female	5	5	100	16	16	100	
Total	697	662	94.98	897	739	82.39	
			Workers				
Male	714	714	100	730	730	100	
Female	293	293	100	281	281	100	
Total	1007	1007	100	1011	1011	100	

- 10. Health and safety management system:
 - A) Whether an occupational health and safety management system has been implemented by the entity? (Yes/ No). If yes, the coverage such system?

Yes. Our Health and Safety management system covers all our employees and workers. Also our Arakkonam plant has been certified as ISO 45001 company. HIRA is done by a qualified Safety manager who provides appropriate training to the concerned persons on a routine basis.

- B) What are the processes used to identify work-related hazards and assess risks on a routine and non-routine basis by the entity?
 - * Hazards and potential hazards identified and closed
 - * Near miss instances identified, recorded and corrective actions taken to eliminate hazards
 - * Safety committee meetings conducted on a regular basis and action taken on the risks and hazards identified and reported
- C) Whether you have processes for workers to report the work related hazards and to remove themselves from such risks. (Y/N): Yes
 - * Suggestion box available at our plant for the workers to report any hazards
 - * Near miss reporting system available in place to report any hazards
- D) Do the employees/ worker of the entity have access to non-occupational medical and healthcare services? (Yes/ No): Yes

Yes, the employees and workers are covered by the group Mediclaim policy.

11. Details of safety related incidents (Permanent Employees / Workers) :

Condor	Cotogory	Current Financial Year	Previous Financial Year	
Gender	Category	FY 2022 - 2023	FY 2021 - 2022	
Lost Time Injury Frequency Rate	Employees	0	0	
(LTIFR) (per one million-person hours worked)	Workers	0	0	
Total recordable work-related	Employees	0	0	
injuries	Workers	0	0	
	Employees	0	1	
No. of fatalities	Workers	0	3	
High consequence work-related	consequence work-related Employees		0	
injury or ill-health (excluding fatalities)	Workers	0	0	

12. Describe the measures taken by the entity to ensure a safe and healthy workplace.

The Company emphasises on Safety practises across the units. The company had implemented Safety Management System which provides guidelines to employees in their daily activities with the best Safety, Health and Environmental Standards. All new entrants (Permanent/ Contract/ etc.), have been imparted with Safety Induction Training programme covering all the Safety aspects. The main objective of Safety Department of the Company is to establish health and safety culture across the plant through awareness training and promotional activities. The company ensures all employees and workmen are undergone Safety Training.

13. Number of Complaints on the following made by employees and workers:

	Cur	rent Financial Y	'ear	Previous Financial Year			
	FY 2022 - 2023				FY 2021 - 2022		
	Filed during the year	Pending resolution at the end of year	Remarks	Filed during the year	Pending resolution at the end of year	Remarks	
Working Conditions	Nil	Nil	-	Nil	Nil	-	
Health & Safety	Nil	Nil	-	Nil	Nil	-	

14. Assessments for the year:

	Reclaimed products and their packaging materials as % of total products sold in respective category
Health and safety practices	100% Department of labour and factory Inspectorate conduct routine inspection at all our factories.
Working Conditions	100% Department of labour and factory Inspectorate conduct routine inspection at all our factories

15. Provide details of any corrective action taken or underway to address safety-related incidents (if any) and on significant risks / concerns arising from assessments of health & safety practices and working conditions.

Not applicable since no safety-related incidents and no significant concern arises.

Leadership Indicators

1. Does the entity extend any life insurance or any compensatory package in the event of death of Employees & Workers.

а	Employees	Yes
b	Workers	Yes

2. Provide the measures undertaken by the entity to ensure that statutory dues have been deducted and deposited by the value chain partners.

A declaration is taken from the value chain partners every month to ensure all the statutory dues that have been deducted are deposited.

3. Provide the number of employees / workers having suffered high consequence work- related injury / ill-health / fatalities (as reported in Q11 of Essential Indicators above), who have been rehabilitated and placed in suitable employment or whose family members have been placed in suitable employment:

	Total no. of affected	employees/ workers	No. of employees/workers that are rehabilitated and placed in suitable employment or whose family members have been placed in suitable employment		
	Current Financial Year	Previous Financial Year	Current Financial Year	Previous Financial Year	
	FY 2022 - 2023	FY 2021 - 2022	FY 2022 - 2023	FY 2021 - 2022	
Employees	0	1	0	0	
Workers	0	3	0	0	

RAMCO INDUSTRIES LIMITED

4. Does the entity provide transition assistance programs to facilitate continued employability and the management of career endings resulting from retirement or termination of employment? NO

5. Details on assessment of value chain partners

	% of value chain partners (by value of business done with such partners) that were assessed
Health and safety practices	Nil (Planned by next year)
Working Conditions	Nil (Planned by next year)

6. Provide details of any corrective actions taken or underway to address significant risks / concerns arising from assessments of health and safety practices and working conditions of value chain partners. NA

PRINCIPLE 4: Businesses should respect the interests of and be responsive to all its stakeholders

- The principle focuses on the fact that there are other stakeholders apart from investors, clients, and employees, and the organization has a responsibility towards the public at large, as the operations impact the natural resources, natural habitats, water bodies, communities etc.
- Organization has to take into account the expectations of all the interested parties to their business, both external and internal, and specifically to the affected vulnerable groups and communities.
- They have to reduce the adverse effects to any stakeholder from their products or services in any part of the life cycle.

The core elements cover:

- 1. Organisations should have system to disclose the impacts from their operations transparently to stakeholders.
- 2. Organisation should identify their stakeholders, both external and internal, determine the expectations of these interested parties, and devise their strategies accordingly to address them.
- 3. The benefits of the business should be passed on to the affected parties and the organisation is responsible to resolve any conflicts and grievances related to their operation with the affected parties with fair and just compensations and alternate arrangements.

Essential Indicators

1. Describe the processes for identifying key stakeholder groups of the entity.

Any individual and group of people, etc, who are impacted due to business operations and projects of the Company are the stakeholders. Any of such individual and group of people that adds value for business and have greater impact on the business are the key stakeholders for the Company. The key stakeholders inter alia include employees, shareholders/investors, distributors, customers, channel partners, research analyst, vendors, suppliers, regulators and government agencies.

The process for identification of such key stakeholders is of Qualitative nature. It is conducted in consultation with and feedback from different departments along with Senior Management and Board.



	Whether identified as Vulnerable & Marginalised Group (Yes/No)	Channels of communication (Email, SMS, Newspaper, Pamphlets, Advertisement, Community Meetings, Notice Board, Website), Others	Frequency of engagement (Annually/ Half yearly/ Quarterly / others - please specify)	Purpose and scope of engagement including key topics and concerns raised during such engagement
Employees	No	Multiple Channel - physical and digital	Daily	Follow up for SOPs and compliances with polices of the Company
Customers	No	Multiple Channel - physical and digital	Frequent and need based	Through Distributors and also direct interaction
Shareholders/ Investors	No	Mail Advertisements in Newspapers, Press Releases, AGM through Virtual Meeting and Website	Quarterly, Half- yearly, Annually and as and when needed	Announcing the financials results to the investors, Dividend, Annual Reports, General Meetings, educating and encouraging the shareholders to exercise their voting rights in shareholders' meetings, explaining the procedures for claiming the shares before they get transferred to IEPF and subsequently the procedures for claiming back the dividends and shares, so transferred to IEPF
Channel Partners and Key partners	No	Email/con-calls, meetings, Video - conferences	Frequent and need based	Purchase of Machines, Plastics Polymers, Consumables, Packing Materials etc.
Regulatory authorities	No	Email/Letters	Need based	Getting NOC's and Consent orders
Research Analysts	No	Mail	Review Meeting	Improvements
Communities and NGOs	No	Directly or through CSR Foundation	Frequent and need based	Support socially/by CSR Activities to satisfy needs of society/ communities

Leadership Indicators

- 1. Provide the processes for consultation between stakeholders and the Board on economic, environmental, and social topics or if consultation is delegated, how is feedback from such consultations provided to the Board.
 - i. Audit Committee: The committee is entrusted with the Business and Economic responsibility of the organization. The Audit Committee supervises the Company's financial reporting and disclosures ensuring timeliness and compliance with regulatory requirements.
 - ii. Nomination and Remuneration Committee: The committee recommends suitable persons for the post of Directors, Key Managerial Personnel, and their remuneration. The Board of Directors considers their recommendation and seek the approval of the shareholders for the appointment of Directors. This committee also lays down performance evaluation criteria for Independent Directors based on expertise and value offered and attendance at committee meetings.
 - iii. Stakeholders Relationship Committee: This committee oversees the timely and appropriate resolution of investor complaints. Members of this committee also formulate policies to service this stakeholder group.
 - iv. Risk Management Committee: The committee is responsible for reviewing and evaluating all business risks identified by the Company's management, including those pertaining to the environment. Members of this committee oversee the formulation of Ramco Industries Risk Management Policy and provide strategic direction to minimize potential risks. They also oversee the establishment, implementation, and monitoring of the organization's risk management system.



- v. CSR Committee: The Committee is entrusted with the social responsibility obligations of the company. This committee is responsible for developing and modifying the organization's CSR policy, as well as for identifying the CSR programs and related expenditure for Ramco Industries to undertake. The monitoring of CSR projects implemented including the financials is in the purview of this committee, as is keeping the Board updated of the organization's CSR activities.
- 2. Whether stakeholder consultation is used to support the identification and management of environmental, and social topics (Yes / No). If so, provide details of instances as to how the inputs received from stakeholders on these topics were incorporated into policies and activities of the entity: No

PRINCIPLE 5: Businesses should respect and promote human rights.

- The principle is based on the concept that the human rights are inherent to every human being, is non-negotiable, and not to be diluted in any manner for the sake of business.
- UN Guiding Principles on Business and Human Rights also consider the human rights as a responsibility of the business concerns and requires them to be responsible for any violation and take adequate steps to make sure that no human rights abuse happens because of their business operation.

There are five core elements to this Principle as below:

- The governing structure of the business should make sure that the human rights requirements in the Constitution of India and other laws prevailing in India along with the International Bill of Rights is communicated to its employees and collaborators, and if there is any potential for human rights impact, there should be relevant authority to handle them.
- The governing system of the organisation should have policies, structure and procedure to identify and mitigate any possible human rights violations from its operation.
- The organisation should adequately address mitigation of the human rights issues arising out of their operations and have effective corrective actions to avoid recurrence.
- Have promotional programs and drives across the value chain to educate the employees and raise awareness about the human rights violations and how it can happen from their operations.
- Effective grievance redressal mechanisms in place for all the affected groups and communities to raise their concerns to the organisation.

Essential Indicators

1. Employees and workers who have been provided training on human rights issues and policy(ies) of the entity :

We plan to impart training in the coming financial year -2023-24.

	C	urrent Financial Y	'ear	Previous Financial Year				
Category		FY 2022 - 2023			FY 2021 - 2022			
	Total (A)	On Human rights issues	Total (A)	Total (A)	On Human rights issues	Total (A)		
Employees								
Permanent Employees	-	Nil	-	-	NIL	-		
Other than permanent	-	Nil	-	-	NIL	-		
Total Employees	-	Nil	-	-	NIL	-		
			Workers					
Permanent Workers	-	Nil	-	-	NIL	-		
Other than permanent	-	Nil	-	-	NIL	-		
Total Workers	-	Nil	-	-	NIL	-		



Current Financial Year in man hours							Previous Financial Year in man hours				
		F	Y 2022 - 202	23			F	Y 2021 - 202	2		
Category Total (A)	Total	Equal to minimum Total wage			More than minimum wage		Equal to minimum wage		More than minimum wage		
	(A)	Number (B)	% (B/A)	Number (c)	% (C/A)	(D)	Number (E)	% (E/D)	Number (F)	% (F/D)	
					Employees						
Male	692	-	-	692	100	853	-	-	853	100	
Female	5	-	-	5	100	14	-	-	14	100	
Total	697	-	-	697	100	867	-	-	867	100	
					Workers						
Male	714	-	-	714	100	730	-	-	730	100	
Female	293	-	-	293	100	281	-	-	281	100	
Total	1007	-	-	1007	100	1011	-	-	1011	100	

2. Details of minimum wages paid to employees and workers

3. Details of remuneration/salary/wages

		Male	Female		
	Number	Median remuneration/ salary/ wages of respective category	Number	Median remuneration/ salary/wages of respective category	
Board of Directors	7	860000	1	800000	
Key Management Personnel	4	9023524		-	
Employees other than BoD and KMPs	875	552672	9	607261	
Workers	724	214159	293	110760	

4. Do you have a focal point (Individual/ Committee) responsible for addressing human rights impacts or issues caused or contributed to by the business?

We have dedicated committees such as Works Committee, Union of Association, Safety Committee and Sexual Harassment Committee, which acts as the focal point on this.

5. Describe the internal mechanisms in place to redress grievances related to human rights issues.

Works Committee and Union of Association they meet periodically or on need basis to address grievances related human rights



6. Number of Complaints on the following made by employees and workers.

	Cu	irrent Financial Ye	ar	Previous Financial Year				
		FY 2022 - 2023		FY 2021 - 2022				
Category	Filed during the year	Pending resolution at the end of year	Remarks	Filed during the year	Pending resolution at the end of year	Remarks		
Sexual Harassment	-	-		-	-			
Discrimination at workplace	-	-		-	-			
Child Labour	-	-		-	-			
Forced Labour/ Involuntary Labour	-	-		-	-			
Wages	-	-		-	-			
Other human rights related issues	-	-		-	-			

7. Mechanisms to prevent adverse consequences to the complainant in discrimination and harassment cases.

 The identity of the Aggrieved employee, Respondent, Witnesses, Statements, and other evidence obtained in the course of inquiry process, recommendations of the committees, action taken by the Employer is considered as confidential and not published or made known to anyone.

- 2) Reporting relationship between complainant and complainantee is diverted till the enquiry process is completed.
- 3) Management always pays special attention towards complainant working condition and career growth to ensure that there are no adverse consequences due to the complaint.
- 8. Do human rights requirements form part of your business agreements and contracts? : Yes

Yes. Statutory and regulatory requirement clauses stipulate regarding human values, child labour, equal remuneration and social security.

9. Assessments for the year:

	% of your plants and offices that were assessed (by entity or statutory authorities or third parties)
Sexual Harassment	100% through statutory compliance
Discrimination at workplace	100% through statutory compliance
Child Labour	100% through Internal complaints committee
Forced Labour/Involuntary Labour	100% through statutory compliance
Wages	100% through statutory compliance
Other - Please specify	100% through Grievance redressal mechanism

10. Provide details of any corrective actions taken or underway to address significant risks / concerns arising from the assessments at Question 9 above:

No risk/concern has arisen and there is no necessity for corrective action.

RAMCO INDUSTRIES LIMITED

Leadership Indicators

- 1. Details of a business process being modified / introduced because of addressing human rights grievances/complaints: No Grievance/complaints received and there was no necessity for modification of business process.
- 2. Details of the scope and coverage of any Human rights due diligence conducted: NIL
- 3. Is the premise/office of the entity accessible to differently abled visitors, as per the requirements of the Rights of Persons with Disabilities Act, 2016?

Yes. (As per legal requirements) All the premises of Ramco are accessible to differently abled visitors by means ramps and lifts.

4. Details on assessment of value chain partners:

	% of your plants and offices that were assessed (by entity or statutory authorities or third parties)
Sexual Harassment	100% All the vendors who are having business in our Factory premises are educated on our various policies and statutory obligation.
Discrimination at workplace	100% All the vendors who are having business in our Factory premises are educated on our various policies and statutory obligation.
Child Labour	100% All the vendors who are having business in our Factory premises are educated on our various policies and statutory obligation.
Forced Labour/Involuntary Labour	100% All the vendors who are having business in our Factory premises are educated on our various policies and statutory obligation.
Wages	100% All the vendors who are having business in our Factory premises are educated on our various policies and statutory obligation.
Other - Please specify	100% All the vendors who are having business in our Factory premises are educated on our various policies and statutory obligation.

5. Provide details of any corrective actions taken or underway to address significant risks / concerns arising from the assessments at Question 4 above:

No necessity for corrective action and there are no risk/concerns reported

PRINCIPLE 6: Businesses should respect and make efforts to protect and restore the environment

Essential Indicators

1. Details of total energy consumption (in Joules or multiples) and energy intensity:

Parameter	FY 2022 - 2023 (Current Financial Year)	FY 2021 - 2022 (Previous Financial Year)
Total electricity consumption (A)	192044	182441
Total fuel consumption (B)	145703	138418
Energy consumption through other sources (C)	-	-
Total energy consumption (A+B+C)	337747	320859
Energy intensity per rupee of turnover (Total energy consumption/ turnover in Rupees)	0.000026	0.000028
Energy intensity (optional) - the relevant metric may be selected by the entity	-	-

Note: Indicate if any independent assessment/ evaluation/assurance has been carried out by an external agency? (Y/N) If yes, name of the external agency. No



- 2. Does the entity have any sites / facilities identified as designated consumers (DCs) under the Performance, Achieve and Trade (PAT) Scheme of the Government of India? (Y/N) If yes, disclose whether targets set under the PAT scheme have been achieved. In case targets have not been achieved, provide the remedial action taken, if any. No
- 3. Provide details of the following disclosures related to water :

Parameter	FY 2022 - 2023 (Current Financial Year)	FY 2021 - 2022 (Previous Financial Year)
Water withdrawal by source (in kilolitres)		
(i) Surface water	100800	91728
(ii) Groundwater	446950	406725
(iii) Third party water	-	-
(iv) Seawater / desalinated water	-	-
(v) Others	-	-
Total volume of water withdrawal (in kilolitres) (i + ii + iii + iv + v)	547750	498453
Total volume of water consumption (in kilolitres)	547750	498453
Water intensity per rupee of turnover (Water consumed / turnover)	0.0000425	0.0000433
Water intensity (optional)-the relevant metric may be selected by the entity	-	-

Note: Indicate if any independent assessment/ evaluation/assurance has been carried out by an external agency? (Y/N) If yes, name of the external agency. No

- 4. Has the entity implemented a mechanism for Zero Liquid Discharge? If yes, provide details of its coverage and implementation. No
- 5. Please provide details of air emissions (other than GHG emissions) by the entity :

Parameter	Please specify unit	FY 2022 - 2023 (Current Financial Year)	FY 2021 - 2022 (Previous Financial Year)
NOx	µg∕m³	41.93	42.09
SOx	µg∕m³	21.08	21.06
Particulate matter (PM)	µg/m³	88.42	94.31
Persistent organic pollutants (POP)	µg/m³	54.39	57.96
Volatile organic compounds (VOC)		Not Applicable	Not Applicable
Hazardous air pollutants (HAP)		Not Applicable	Not Applicable
Others - please specify		Not Applicable	Not Applicable

Note: Indicate if any independent assessment/ evaluation/assurance has been carried out by an external agency? (Y/N) If yes, name of the external agency. No



6. Provide details of Greenhouse Gas Emissions (Scope 1 and Scope 2 emissions) & its intensity :

Parameter	Please specify unit	FY 2022 - 2023 (Current Financial Year)	FY 2021 - 2022 (Previous Financial Year)
Total Scope 1 emissions (Break-up of the GHG into CO2, CH4, N2O, HFCs, PFCs, SF6, NF3, if available)	Metric tonnes of CO2 equivalent	11957.64	11352.23
Total Scope 2 emissions (Break-up of the GHG into CO2, CH4, N2O, HFCs, PFCs, SF6, NF3, if available)	Metric tonnes of CO2 equivalent	38773.06	36058.95
Total Scope 1 and Scope 2 emissions per rupee of Turnover (in crores)		39.40	41.18
Total Scope 1 and Scope 2 emission intensity (optional) - the relevant metric may be selected by the entity	-	-	-

Note: Indicate if any independent assessment/ evaluation/assurance has been carried out by an external agency? (Y/N) If yes, name of the external agency. - YES (TUV-SUD)

7. Does the entity have any project related to reducing Green House Gas emission? If Yes, then provide details. - YES, Renewable sources (Wind, Solar).

8. Provide details related to waste management by the entity :

Parameter	FY 2022 - 2023 (Current Financial Year)	FY 2021 - 2022 (Previous Financial Year)
Total Waste generated (in metric tonnes)	1	l
Plastic waste (A)	85	83
E-waste (B)	0.020	0
Bio-medical waste (C)	0	0
Construction and demolition waste (D)	0	0
Battery waste (E)	0	0
Radioactive waste (F)	0	0
Other Hazardous waste. Please specify, if any. (G)	0	0
Other Non-hazardous waste generated (H). Please specify, if any. (Break-up by composition i.e. by materials relevant to the sector)	18	16
Total (A+B + C + D + E + F + G + H)	103	99
For each category of waste generated, total waste recove metric tonnes)	red through recycling, re-using o	r other recovery operations (i
(i) Recycled	All our wastes are either recycled or sent to authorised agency for further re-use/ Recovery options	All our wastes are eithe recycled or sent to authorise agency for further re-use Recovery options



Parameter	FY 2022 - 2023 (Current Financial Year)	FY 2021 - 2022 (Previous Financial Year)
(ii) Re-used	All our wastes are either recycled or sent to authorised agency for further re-use/ Recovery options	All our wastes are either recycled or sent to authorised agency for further re-use/ Recovery options
(iii) Other recovery operations	All our wastes are either recycled or sent to authorised agency for further re-use/ Recovery options	All our wastes are either recycled or sent to authorised agency for further re-use/ Recovery options
Total	-	-
For each category of waste generated, total waste disposed	by nature of disposal method (in	metric tonnes)
Category of waste	Not Applicable	Not Applicable
(i) Incineration	Not Applicable	Not Applicable
(ii) Landfilling	Not Applicable	Not Applicable
(iii) Other disposal operations	Not Applicable	Not Applicable

Note: Indicate if any independent assessment/ evaluation/assurance has been carried out by an external agency? (Y/N) If yes, name of the external agency. - No

9. Briefly describe the waste management practices adopted in your establishments. Describe the strategy adopted by your company to reduce usage of hazardous and toxic chemicals in your products and processes and the practices adopted to manage such wastes.

> Training on Waste management provided.

> Procedure available and followed for Waste disposal (Waste disposal program WDP)

10. If the entity has operations/offices in/around ecologically sensitive areas (such as national parks, wildlife sanctuaries, biosphere reserves, wetlands, biodiversity hotspots, forests, coastal regulation zones etc.) where environmental approvals / clearances are required, please specify details in the following format:

SI. No.	Location of operations/offices	Type of operations	Whether the conditions of environmental approval / clearance are being complied with? (Y/N) If no, the reasons thereof and corrective action taken, if any.
	NA	-	-
	NA	-	-
	NA	-	-

11. Details of environmental impact assessments of projects undertaken by the entity based on applicable laws, in the current financial year:

Name and brief details of project	EIA Notification No.	Date	Whether conducted by independent external agency (Yes / No)	Results communicated in public domain (Yes / No)	Relevant Web link
NA	-	-	-	-	-
NA	-	-	-	-	-
NA	-	-	-	-	-



- 12. Is the entity compliant with the applicable environmental law/ regulations/ guidelines in India; such as the Water (Prevention and Control of Pollution) Act, Air (Prevention and Control of Pollution) Act, Environment protection act and rules thereunder (Y/N). If not, provide details of all such non-compliances, in the following format: **YES**.
 - * The Tamil Nadu Groundwater (Development and Management) Act, 2003
 - * The Air (Prevention and Control of Pollution) Rules, 1982
 - * The Water (Prevention and Control of Pollution) Act, 1974 as amended in 1988
 - * The Water (Prevention and Control of Pollution) Rules, 1975
 - * The Environmental (Protection) Act, 1986 as amended in 1991
 - * The Environmental (Protection) Rules, 1986

SI. No.	Specify the law / regulation / guidelines which was not complied with	Provide details of the non- compliance	Any fines / penalties / action taken by regulatory agencies such as pollution control boards or by courts	Corrective action taken if any
	Nil			
	Nil			

Leadership Indicators

1. Provide break-up of the total energy consumed (in Joules or multiples) from renewable and non-renewable sources :

Parameter	FY 2022 - 2023 (Current Financial Year)	FY 2021 - 2022 (Previous Financial Year)
From renewable sources	·	
Total electricity consumption (A)	-	-
Total fuel consumption (B)	-	-
Energy consumption through other sources (C)	-	-
Total energy consumed from renewable sources (A+B+C)	-	-
From non-renewable sources	·	
Total electricity consumption (D)	-	-
Total fuel consumption (E)	-	-
Energy consumption through other sources (F)	-	-
Total energy consumed from non-renewable sources. (D+E+F)	-	-

Note: Indicate if any independent assessment/ evaluation/assurance has been carried out by an external agency? (Y/N) If yes, name of the external agency. No

2. Provide the following details related to water discharged:

Parameter	FY 2022 - 2023 (Current Financial Year)	FY 2021 - 2022 (Previous Financial Year)
Water discharge by destination and level of treatment (in ki	lolitres)	
(i) To Surface water	-	-
- No treatment	-	-
- With treatment - please specify level of treatment	-	-



Parameter	FY 2022 - 2023 (Current Financial Year)	FY 2021 - 2022 (Previous Financial Year)
(ii) To Groundwater	-	-
- No treatment	-	-
- With treatment - please specify level of treatment	-	-
(iii) To Seawater	-	-
- No treatment	-	-
- With treatment - please specify level of treatment	-	-
(iv) Sent to third parties	-	-
- No treatment	-	-
- With treatment - please specify level of treatment	-	-
(v) Others	-	-
- No treatment	-	-
- With treatment - please specify level of treatment	-	-
Total water discharged (in kilolitres)	-	-

Note: Indicate if any independent assessment/ evaluation/assurance has been carried out by an external agency? (Y/N) If yes, name of the external agency. - No

3. Water withdrawal, consumption, and discharge in areas of water stress (in kilolitres):

For each facility / plant located in areas of water stress, provide the following information:

- i) Name of the area
- ii) Nature of operations
- iii) Water withdrawal, consumption, and discharge :

Parameter	FY 2022 - 2023 (Current Financial Year)	FY 2021 - 2022 (Previous Financial Year)				
Water withdrawal by source (in kilolitres)						
(i) Surface water	-	-				
(ii) Groundwater	-	-				
(iii) Third party water	-	-				
(iv) Seawater / desalinated water	-	-				
(v) Others	-	-				
Total volume of water withdrawal (in kilolitres)	-	-				
Total volume of water consumption (in kilolitres)	-	-				
Water intensity per rupee of turnover (Water consumed / turnover)	-	-				
Water intensity (optional) - the relevant metric may be selected by the entity	-	-				



Parameter	FY 2022 - 2023 (Current Financial Year)	FY 2021 - 2022 (Previous Financial Year)
Water discharge by destination and level of treatment (in kilolitres)	F	
(i) Into Surface water	-	
- No treatment	-	
 With treatment - please specify leve treatment 	l of _	
(ii) Into Groundwater	-	-
- No treatment	-	-
 With treatment - please specify leve treatment 	l of _	-
(iii) Into Seawater	-	-
- No treatment	-	-
 With treatment - please specify leve treatment 	l of _	-
(iv) Sent to third parties	-	-
- No treatment	-	-
 With treatment - please specify leve treatment 	l of _	-
(v) Others	-	-
- No treatment	-	-
 With treatment - please specify leve treatment 	l of _	-
Total water discharged (in kilolitres)	_	-

Note: Indicate if any independent assessment/ evaluation/assurance has been carried out by an external agency? (Y/N) If yes, name of the external agency. No

4. Please provide details of total Scope 3 emissions & its intensity :

Parameter	Unit	FY 2022 - 2023 (Current Financial Year)	FY 2021 - 2022 (Previous Financial Year)
Total Scope 3 emissions (Break-up of the GHG into CO2, CH4, N2O, HFCs, PFCs, SF6, NF3, if available)	Metric tonnes of CO2 equivalent	-	-
Total Scope 3 emissions per rupee of turnover	Metric tonnes of CO2 equivalent	-	-
Total Scope 3 emission intensity (optional) - the relevant metric may be selected by the entity	Metric tonnes of CO2 equivalent	-	-

Note: Indicate if any independent assessment/ evaluation/assurance has been carried out by an external agency? (Y/N) If yes, name of the external agency. No

RAMCO INDUSTRIES LIMITED

- 5. With respect to the ecologically sensitive areas reported at Question 10 of Essential Indicators above, provide details of significant direct & indirect impact of the entity on biodiversity in such areas along-with prevention and remediation activities. NA
- 6. If the entity has undertaken any specific initiatives or used innovative technology or solutions to improve resource efficiency, or reduce impact due to emissions / effluent discharge / waste generated, please provide details of the same as well as outcome of such initiatives, as per the following format

SI. No.	Initiative undertaken	Details of the initiative (Web- link, if any, may be provided along-with summary)	Outcomeof the initiative
			 Reduction of resource utilization- Consumption of recycled material increased from 5% to 8% to reduce virgin materials usage
-	-	-	 Reduction of energy consumption- Day light Saving (by replacing few roofing sheets with transparent sheets)- energy savings Appr. 1078 kWh per day
			 Increased resource conservation- No. of rainwater harvesting collection points increased to 10 (10' depth and 4' dia.)

- 7. Does the entity have a business continuity and disaster management plan? Give details in 100 words/ web link.
 - OHS Coordinator is responsible for ensuring that an emergency preparedness program is implemented and maintained at RIL.
 - OHS Coordinator is responsible for ensuring that all aspects within the scope of RIL have been evaluated for Occupational Health and Safety (OH&S) requirements (impacts under emergency circumstances).
 - There is an Emergency Response Team (ERT) designated for handling Emergency preparedness and response activities, as defined in on-site emergency plan.
 - The Emergency Preparedness & Response Program consists of the following.
 - o Developing an emergency preparedness and response plan
 - o Emergency preparedness and response training
 - o Emergency preparedness and response verification
- 8. Disclose any significant adverse impact to the environment, arising from the value chain of the entity. What mitigation or adaptation measures have been taken by the entity in this regard. NIL
- Percentage of value chain partners (by value of business done with such partners) that were assessed for environmental impacts.
 NIL

PRINCIPLE 7: Businesses, when engaging in influencing public and regulatory policy, should do so in a manner that is responsible and transparent.

- The principle is based on the understanding that national and international legal frameworks have a very important effect on the businesses that operate within that area and decide their growth prospects in a significant manner.
- The principle does not forbid the organisation to work with government for policy formulations but reiterates that the organisation has a responsibility to be transparent.
- The core elements include:
- 1. The organisation should have a system of having complete public disclosure when in an advocacy role consistent with the NGRBC.
- 2. The industry associations and trade and commerce groups should be used to take up policy advocacy to the Government, especially in matters that affect the policies that relate to the organisation.

Essential Indicators

1. (a) Number of affiliations with trade and industry chambers/ associations: 8

(b) List the top 10 trade and industry chambers/ associations (determined based on the total members of such body) the entity is a member of/ affiliated to.

SI. No.	Name of the trade and industry chambers/ associations	Reach of trade and industry chambers / associations (State /National)
1	Indo-German Chamber of Commerce	National
2	Rajapalayam chamber of Commerce and Industry	National
3	The Southern India Chamber of Commerce & Industry	National
4	Indo Japan Chamber of Commerce and Industry	National
5	Indian Green Building Council	National
6	United States Green Building Council	National
7	Fibre Cement Products Manufacturers association	National
8	Fire and Safety Association of India	National

2. Provide details of corrective action taken or underway on any issues related to anti- competitive conduct by the entity, based on adverse orders from regulatory authorities.

Name of authority	Brief of the case	Corrective action taken
Nil	Nil	-

Leadership Indicators

1. Details of public policy positions advocated by the entity:

SI. No	Public policy advocated	Method resorted for such advocacy	Whether information available in public domain?	Frequency of Review by Board	Web Link, if available
-	-	-	-	-	-

PRINCIPLE 8: Businesses should promote inclusive growth and equitable development

- As the core elements of Principle 8 include the company should take appropriate actions to minimize any adverse impacts that it has on social, cultural and economic aspects of society, the company may give title of the policy relevant for Growth and Equitable Development.
- The principle is guided by Section 135 of the Companies Act, 2013 that calls for a specific focus on disadvantaged, vulnerable, and marginalized communities. The principle is also in line with the UN SDG 17 for Partnerships for sustainability. The large sections of the under privileged population in India face economic and social challenges which is detrimental to the inclusive growth in the country. The principle revolves around the concept that the economic prosperity, inclusive growth, and equitable development are related to each other.
- The core elements to this principle are as below:
- 1. The organisation should have systems in place to identify and address impacts to the social, cultural, and economic aspects of the people. This includes business created issues like, land acquisition and use and construction activities for new facilities.
- 2. The organisation should make efforts to bringing up creative products, technologies, and business concerns that help the marginalized communities to have well-being and a better quality of life.



- 3. Organisations when designing their CSR activities, should review the local and regional development priorities to help the marginalized groups and communities.
- 4. The organisation should take care to ensure that business induced displacement or relocation of communities does not happen, and in unavoidable cases, should make sure to have mutually agreed, participative, and informed negotiations to provide fair compensation to the affected people.

Essential Indicators

1. Details of Social Impact Assessments (SIA) of projects undertaken by the entity based on applicable laws, in the current financial year.

Name and brief details of project	SIA Notification No.	Date	Whether conducted by independent external agency	Results communicated in public domain	Relevant Web link
Vaccination room for primary health centre - Ibrahimpatnam, Vijayawada	-	-	No	Yes	Annual Reports (www.ramcoindltd.com)
Donated School Building (600 Sq, ft), Kharagpur	-	-	No	Yes	Annual Reports (www.ramcoindltd.com)

2. Provide information on project(s) for which ongoing Rehabilitation and Resettlement (R&R) is being undertaken by your entity.

SI. No.	Name of Project for which R&R is ongoing	State	District	No. of Project Affected Families (PAFs)	% of PAFs covered by R&R
Not Applicable					

3. Describe the mechanisms to receive and redress grievances of the community:

All the units have a designated CSR team to interact with the community at large and address any grievances by planning projects towards the same. The teams have a good rapport with all stakeholders like the community, district administration & political parties and work towards finding the best solution.

4. Percentage of input material (inputs to total inputs by value) sourced from suppliers:

	Current Financial Year	Previous Financial Year
	FY 2022 - 2023	FY 2021 - 2022
Directly sourced from MSMEs / small producers	FY 2022-23 = 9.69% -INR 89.07 Cr from MSME / Small producers out of total Purchase INR 919.5 Cr	FY 2021-22 = 10.77% -INR 73.05 Cr from MSME / Small producers out of total Purchase INR 678.29 Cr
Sourced directly from within the district and neighbouring districts	Within the State - 5.78% - INR 52.38 Cr and Neighbour state - 4% - INR 36.7 Cr	Within the State - 6.44% - INR 43.68 Cr and Neighbour state - 4.33% - INR 29.38 Cr

Leadership Indicators

1. Provide details of actions taken to mitigate any negative social impacts identified in the Social Impact Assessments (Reference: Question 1 of Essential Indicators above):

Details of negative social impact identified	Corrective action taken
NA	NA

2. Provide the following information on CSR projects undertaken by your entity in designated aspirational districts as identified by government bodies:

SI. No.	State	Aspirational District	Amount spent (In INR)
1	Andra Pradesh	Chithoor	42,00,000
2	Andra Pradesh	Krishna	1,87,124
3	Bihar	Bhojpur	2,66,154
4	Dadra and Nagar Havelil and Daman & Diu	Silvassa	7,962
5	Karnataka	Dharwad	4,67,015
6	Pudhucherry	Pudhucherry	2,00,000
7	Tamil Nadu	Chennai	39,62,823
8	Tamil Nadu	Coimbatore	10,000
9	Tamil Nadu	Ranipet	32,331
10	Tamil Nadu	Thiruvallur	17,51,699
11	Tamil Nadu	Virudhunagar	1,30,47,523
12	West Bengal	Kharagpur	20,51,561
		2,61,84,192	

- 3. (a) Do you have a preferential procurement policy where you give preference to purchase from suppliers comprising marginalized /vulnerable groups? No, Only for OEM parts
 - (b) From which marginalized /vulnerable groups do you procure? Nil
 - (c) What percentage of total procurement (by value) does it constitute? Nil
- 4. Details of the benefits derived and shared from the intellectual properties owned or acquired by your entity (in the current financial year), based on traditional knowledge:

SI. No.	Name of Project for which R&R is ongoing	Owned/ Acquired	Benefit shared	Basis of calculating benefit share
		Not Applicable		

5. Details of corrective actions taken or underway, based on any adverse order in intellectual property related disputes wherein usage of traditional knowledge is involved:

Name of authority	Brief of the case	Corrective action taken			
Not Applicable					



6. Details of beneficiaries of CSR Projects:

SI. No.	Name of Project for which R&R is	No. of persons benefitted	% of beneficiaries from vulnerable
	ongoing	from CSR projects	and marginalised groups
-	-	-	-

PRINCIPLE 9: Businesses should engage with and provide value to their consumers in a responsible manner

- As the core elements of Principle 9 include the company should minimize and mitigate any adverse impact of its goods and services on consumers, the natural environment and society at large, the company may give title of the policy relevant for Consumer Value Development.
- This Principle is related to the concept that the primary purpose of the business enterprise is to create wealth by producing quality products, or delivering services to the targeted customer, and keeping them satisfied to mutually benefit both the parties.
- The principle comprehends that the customer has a freedom of choice of the products and services, and hence the organisations will put their efforts to provide quality at affordable and reasonable process, that are easy to use and dispose of.
- It also aligns with the UN SDG-12 for responsible consumption and production, when is expects the business organisations to educate, make information available to the customers about the impacts of excessive usage of the products to their well-being, and to the society or the planet.

Following are elements for this principle as below:

- 1. Organisations should put in their efforts to reduce the negative impacts of their products and services on consumers, natural environment, and society at large.
- 2. When conceptualizing, designing, and marketing their products, the organisation should not, in any manner, prevent the freedom of choice and fair competition.
- 3. The organisation should transparently and accurately disclose all kinds of adverse impacts to the user, planet, society, on the biodiversity from their products. This may be done by labelling, marketing, or by providing information on their social media platforms.

Essential Indicators

1. Describe the mechanisms in place to receive and respond to consumer complaints and feedback.

* Call Centres offering dealer support, Email

* At the door replacement service by service team

2. Turnover of products and/ services as a percentage of turnover from all products/service that carry information about: ((Will be calculated and published by next year)

	As a percentage to total turnover
Environmental and social parameters relevant to the product	Action plan incorporated.
Safe and responsible usage	Action plan incorporated.
Recycling and/or safe disposal	Action plan incorporated.



3. Number of consumer complaints in respect of the following:

	Current Financial Year			Previous Financial Year		
C .		FY 2022 - 2023		FY 2021 - 2022		
Category	Received during	Pending resolution at end of year	Remarks	Received during	Pending resolution at end of year	Remarks
Data privacy	-	-		-	-	
Advertising	-	-		-	-	
Cyber-security	-	-		-	-	
Delivery of essential services	-	-		-	-	
Restrictive Trade Practices	-	-		-	-	
Unfair Trade Practices	-	-		-	-	
Other	75	0		53	0	

4. Details of instances of product recalls on account of safety issues:

Remarks	Number	Reason for recall
Voluntary recalls	-	-
Forced recalls	-	-

5. Does the entity have a framework/ policy on cyber security and risks related to data privacy? (Yes/No) If available, provide a web-link of the policy: Yes

Ramco Industries Limited has an internal framework to manage the risks related to cyber security. This will be made a full-fledged policy and made available.

6. Provide details of any corrective actions taken or underway on issues relating to advertising, and delivery of essential services; cyber security and data privacy of customers; re-occurrence of instances of product recalls; penalty / action taken by regulatory authorities on safety of products / services.

To reduce the impact of cyber-attacks on our business, we have Installed firewalls and threat monitoring systems with immediate response capabilities to mitigate identified threats. We also maintain system for the control and reporting of access to our critical IT system, which is subjected to periodical testing of access controls.

Leadership Indicators

1. Channels / platforms where information on products and services of the entity can be accessed (provide web link, if available).

We provide information about the product and services through our Website, Facebook and Instagram. Primary source of the information is available at our corporate website.

2. Steps taken to inform and educate consumers about safe and responsible usage of products and/or services.

Information regarding usage of product and end use applications are given in the respective Product catalogue, Website of the Company, etc. The information on proper usage of products is provided with live demonstrations to Applicators, Builders, Architects and Distributors.



3. Mechanisms in place to inform consumers of any risk of disruption/discontinuation of essential services.

The products and services offered by us does not constitute in the category of essential services and hence this disclosure is not applicable.

4. Does the entity display product information on the product over and above what is mandated as per local laws? (Yes/No/Not Applicable)

The required information is given on all the products of the Company as required by the applicable laws. Customer satisfaction survey and the feedback is a continuous process as the dealers are in constant touch with the customers to ensure that this is communicated transparently across the value chain.

5. Provide the following information relating to data breaches:

а	Number of instances of data breaches along-with impact	Nil
b	Percentage of data breaches involving personally identifiable information of customers	Nil

Note:

This document includes non-financial metrics that are subject to measurement uncertainties resulting from limitations inherent in the nature and the methods used for determining such data. The selection of different but acceptable measurement techniques, including estimation, can result in materially different measurements. The precision of different measurement and estimation techniques may also vary. This Report was published in May 2023. Ramco Industries reserves the right to update its measurement and estimation techniques and methodologies in the future.

INDEPENDENT AUDITOR'S REPORT

To the Members of RAMCO INDUSTRIES LIMITED

Report on the Audit of the Standalone Financial Statements

Opinion

We have audited the Standalone financial statements of **RAMCO INDUSTIRES LIMITED** ("the Company"), which comprise the Standalone balance sheet as at 31st March 2023, and the Standalone Statement of Profit and Loss, the Standalone Statement of changes in Equity and the Standalone Statement of cash flows for the year ended on that date, and notes to the standalone financial statements, including a summary of significant accounting policies and other explanatory information (herein after referred to as "the Standalone Financial Statements")

In our opinion and to the best of our information and according to the explanations given to us, the aforesaid standalone financial statements give the information required by the Companies Act 2013 ('the Act") in the manner so required and give a true and fair view in conformity with the accounting principles generally accepted in India, of the state of affairs of the Company as at March 31, 2023, and the profit and total comprehensive income, changes in equity and its cash flows for the year ended on that date.

Basis for Opinion

We conducted our audit in accordance with the Standards on Auditing (SAs) specified under section 143(10) of the Companies Act, 2013. Our responsibilities under those Standards are further described in the *Auditor's Responsibilities for the Audit of the Separate Financial Statements* section of our report. We are independent of the Company in accordance with the *Code of Ethics* issued by the Institute of Chartered Accountants of India together with the ethical requirements that are relevant to our audit of the separate financial statements under the provisions of the Companies Act, 2013 and the Rules there under, and we have fulfilled our other ethical responsibilities in accordance with these requirements and the Code of Ethics. We believe that the audit evidence we have obtained is sufficient and appropriate to provide a basis for our opinion.

Key Audit Matters

Key audit matters are those matters that, in our professional judgment, were of most significance in our audit of the separate financial statements of the current period. These matters were addressed in the context of our audit of the separate financial statements as a whole, and in forming our opinion thereon, and we do not provide a separate opinion on these matters. We have determined the matters described below to be the key audit matters to be communicated in our report.

S. No.	Key Audit Matter	Auditor's Response
1	Recognition and measurement of deferred taxes	Principal Audit Procedures
	The recognition and measurement of deferred tax items requires determination of differences between the recognition and the measurement of assets, liabilities, income and expenses in accordance with the Income Tax Act and other applicable tax laws including application of ICDS and financial reporting in accordance with Ind AS.	The key matter was addressed by performing audit procedures which involved assessment of underlying process and evaluation of internal financial controls with respect to measurement of deferred tax and assessment of the items leading to recognition of deferred tax in light of prevailing tax laws and applicable financial reporting standards.
	Assessment of Deferred Tax Assets is done by the management at the close of each financial year taking into account forecasts of future taxable results.	Furthermore we assessed the adequacy and appropriateness of the disclosures in the Standalone financial statements.
	We have considered the assessment of deferred tax liabilities and assets as a key matter due to the importance of management's estimation and judgment and the materiality of amounts.	
	(Refer to Note No. 4.4.4, 4.4.5, 4.4.6 and 4.4.7 to the Standalone Financial Statements)	



S. No.	Key Audit Matter	Auditor's Response
2	 Evaluation of uncertain Tax Position/ Other contingent liabilities The Company has material uncertain tax position in respect of possible or actual taxation disputes, litigations, claims and other contingent liabilities. The provisions are estimated using a significant degree of management judgment in interpreting the various relevant rules, regulations and practices and in considering precedents in various legal forums. (Refer to Note No. 39 to the Standalone Financial Statements) 	 Principal Audit Procedures The Audit addressed this Key Audit Matter by assessing the adequacy of tax Provisions by reviewing the management's underlying assumptions in estimating the tax provisions and the possible outcome of the disputes. We reviewed the significant litigations and claims and discussed with the Company's legal counsel, externa advisors about their views regarding the likely outcome and magnitude of and exposure to relevant litigation and claims. We also reviewed the relevant judgments and the opinion: given by the company's advisers, which were relied on by the management for such claims. Furthermore we assessed the adequacy and appropriateness of the disclosures in the Standalone financial statements.
3	Existence and impairment of Trade Receivables Trade Receivables are significant to the Company's financial statements. The Collectability of trade receivables is a key element of the company's working capital management, which is managed on an ongoing basis by its management. Due to the nature of the Business, the requirements of customers and various contract terms are in place, there is a risk that the carrying values may not reflective of their recoverable amounts as at the reporting date, which would require an impairment provision. Where there are indicators of impairment, the company undertakes assessment of the recoverability of the amounts. Given the magnitude and inherent uncertainty involved in the judgment, in estimating impairment assessment of trade receivables, we have identified this as a key audit matter. (Refer to Note No. 12 to the Standalone Financial Statements)	Principal Audit Procedures: We performed audit procedures on the assessment of trade receivables, which included substantive testing of revenue transactions, obtaining trade receivable external confirmations and testing the subsequent payments received. Assessing the impact of impairment on trade receivables requires judgment and we evaluated management's assumptions in determining the provision for impairment of trade receivables, by analyzing the ageing of receivables, assessing significant overdue individual trade receivables and specific local risks, combined with the lega documentations, where applicable. We also reviewed the system of obtaining monthly confirmation from the customers, which are kept in electronic mode by the company. We tested the timing of revenue and trade receivables recognition based on the terms agreed with the customers. We also reviewed, on a sample basis, terms of the contract with the customers invoices raised, etc., as a part of our audit procedures. Furthermore we assessed the adequacy and appropriateness of the disclosures in the Standalone financial statements.
4	Evaluation of Carrying value of Non-Current Investments: The Company has Non-Current Investments in unlisted subsidiaries, associates and other companies, amounting to ₹ 5,962.40 Lakhs as at 31 st March 2023 which is 14.92% of the total non-current investments of the company. The Company's investments in unlisted subsidiaries and associates are valued at Cost less any impairment. These investments are assessed for impairment when an indicator of impairment exists. The management assess annually the existence of impairment indicators of each unlisted investment and assessed that there is no impairment in the value of such investment as on Balance Sheet date. The processes and methodologies for valuation and identification of impairment in the value of investments of unlisted companies requires application of significant judgment by the Company. The judgment has to be made with respect to the timing, quantity and estimation of future discounted cash flows of the unlisted entities.	 Principal Audit Procedures: We examined the policies and methodologies used by the management to estimate the carrying value of each investment. We evaluated the assessment techniques for the forecasting the future cash flows and revenue estimates used by the management to assess the future prospect of the investees companies. We examined the report of the valuation experts furnished to us by the management for the valuation of the business to assess the investment value in unlisted companies. We reviewed and compared the estimates made by the management with the externally available industry data.



S. No.	Key Audit Matter	Auditor's Response
	It involves significant estimates and judgment by the management because of the inherent uncertainty involved in forecasting the investee's future performance and discounting future cash flows. We consider the valuation and assessment of impairment in value of such investments to be significant to the audit, because of the materiality of the value of investments in the separate financial statements of the Company and estimates and judgments involved in assessing the various unobservable valuation inputs like estimating the future cash flows. Accordingly, the valuation and assessment of impairment value in such investments of unlisted entities is determined to be key audit matter in our audit of the separate financials statement. (Refer to Note No. 8A and 8B to the Standalone Financial Statements)	

Information Other than the Standalone Financial Statements and Auditors' Report Thereon

The Company's Management and Board of Directors are responsible for the other information. The other information comprises the information included in the Company's annual report, Board's Report including Annexure to Board's Report, Business Responsibility Report, Corporate Governance and Report on CSR activities, and Shareholders information but does not include the standalone financial statements and our auditor's report thereon.

Our opinion on the standalone financial statements does not cover the other information and we do not express any form of assurance conclusion thereon.

In connection with our audit of the standalone financial statements, our responsibility is to read the other information and, in doing so, consider whether the other information is materially inconsistent with the standalone financial statements or our knowledge obtained during the course of our audit or otherwise appears to be materially misstated.

If, based on the work we have performed, we conclude that there is a material misstatement of this other information, we are required to report that fact. We have nothing to report in this regard.

Management's Responsibility for the Standalone Financial Statements

The Company's Management and Board of Directors are responsible for the matters stated in section 134(5) of the Act with respect to the preparation of these standalone financial statements that give a true and fair view of the state of affairs, profit or loss including other comprehensive income, changes in equity and cash flows of the Company in accordance with the Indian Accounting Standards (Ind AS) prescribed under Section 133 of Companies Act 2013 read with relevant rules issued there under and accounting principles generally accepted in India. This responsibility also includes maintenance of adequate accounting records in accordance with the provisions of the Act for safeguarding of the assets of the Company and for preventing and detecting frauds and other irregularities; selection and application of appropriate accounting policies; making judgments and estimates that are reasonable and prudent; and design, implementation and maintenance of adequate internal financial controls, that were operating effectively for ensuring the accuracy and completeness of the accounting records, relevant to the preparation and presentation of the standalone financial statements that give a true and fair view and are free from material misstatement, whether due to fraud or error.

In preparing the standalone financial statements, Management and Board of Directors are responsible for assessing the Company's ability to continue as a going concern, disclosing, as applicable, matters related to going concern and using the going concern basis of accounting unless management either intends to liquidate the Company or to cease operations, or has no realistic alternative but to do so.

Those Board of Directors are also responsible for overseeing the Company's financial reporting process.

Auditor's Responsibilities for the Audit of the Standalone Financial Statements

Our objectives are to obtain reasonable assurance about whether the standalone financial statements as a whole are free from material misstatement, whether due to fraud or error, and to issue an auditor's report that includes our opinion. Reasonable assurance is a high level of assurance, but is not a guarantee that an audit conducted in accordance with SAs will always detect a material misstatement when it exists. Misstatements can arise from fraud or error and are considered material if, individually or in the aggregate, they could reasonably be expected to influence the economic decisions of users taken on the basis of these standalone financial statements.

As part of an audit in accordance with SAs, we exercise professional judgment and maintain professional skepticism throughout the audit. We also:

- Identify and assess the risks of material misstatement of the standalone financial statements, whether due to fraud or error, design and perform audit procedures responsive to those risks, and obtain audit evidence that is sufficient and appropriate to provide a basis for our opinion. The risk of not detecting a material misstatement resulting from fraud is higher than for one resulting from error, as fraud may involve collusion, forgery, intentional omissions, misrepresentations, or the override of internal control.
- Obtain an understanding of internal controls relevant to the audit in order to design audit procedures that are appropriate in the circumstances. Under section 143(3)(i) of the Companies Act, 2013, we are also responsible for expressing our opinion on whether the company has adequate internal financial controls with reference to standalone financial statements in place and the operating effectiveness of such controls.
- Evaluate the appropriateness of accounting policies used and the reasonableness of accounting estimates and related disclosures made by management.
- Conclude on the appropriateness of management's use of the going concern basis of accounting and, based on the audit evidence
 obtained, whether a material uncertainty exists related to events or conditions that may cast significant doubt on the Company's
 ability to continue as a going concern. If we conclude that a material uncertainty exists, we are required to draw attention in our
 auditor's report to the related disclosures in the standalone financial statements or, if such disclosures are inadequate, to modify
 our opinion. Our conclusions are based on the audit evidence obtained up to the date of our auditor's report. However, future
 events or conditions may cause the Company to cease to continue as a going concern.
- Evaluate the overall presentation, structure and content of the standalone financial statements, including the disclosures, and whether the standalone financial statements represent the underlying transactions and events in a manner that achieves fair presentation.

Materiality is the magnitude of misstatements in the standalone financial statements that, individually or in aggregate, makes it probable that the economic decisions of a reasonably knowledgeable user of the standalone financial statements may be influenced. We consider quantitative materiality and qualitative factors in (i) planning the scope of our audit work and in evaluating the results of our work; and (ii) to evaluate the effect of any identified misstatements in the standalone financial statements.

We communicate with those charged with governance regarding, among other matters, the planned scope and timing of the audit and significant audit findings, including any significant deficiencies in internal control that we identify during our audit.

We also provide those charged with governance with a statement that we have complied with relevant ethical requirements regarding independence, and to communicate with them all relationships and other matters that may reasonably be thought to bear on our independence, and where applicable, related safeguards.

From the matters communicated with those charged with governance, we determine those matters that were of most significance in the audit of the standalone financial statements of the current period and are therefore the key audit matters. We describe these matters in our auditor's report unless law or regulation precludes public disclosure about the matter or when, in extremely rare circumstances, we determine that a matter should not be communicated in our report because the adverse consequences of doing so would reasonably be expected to outweigh the public interest benefits of such communication.

Other Matters

The Standalone Financial Statements includes financial performance of a foreign branch which reflects total assets of ₹ 164.86 Lakhs, total revenue of ₹ 21.41 Lakhs and net cash inflow amounting to ₹ 4.46 Lakhs for the year ended on 31^{st} March 2023, which was audited by independent auditors in accordance with the regulations of that country and whose report has been furnished to us and has been considered in the Standalone financial statements solely based on such audited financial statements.

Report on Other Legal and Regulatory Requirements

As required by the Companies (Auditor's Report) Order, 2020 ("the Order"), issued by the Central Government of India in terms of subsection (11) of section 143 of the Companies Act, 2013, we give in the Annexure A, a statement on the matters specified in paragraphs 3 and 4 of the Order, to the extent applicable.

As required by Section 143(3) of the Act, we report that:

- (a) We have sought and obtained all the information and explanations which to the best of our knowledge and belief were necessary for the purposes of our audit.
- (b) In our opinion, proper books of account as required by law have been kept by the Company so far as it appears from our examination of those books.
- (c) The reports on the accounts of the branch offices of the Company audited under Section 143(8) of the Act by branch auditors have been sent to us and have been properly dealt with by us in preparing this report.
- (d) The Standalone Balance Sheet, the Standalone Statement of Profit and Loss including Other Comprehensive Income, the Standalone Statement of Cash Flow dealt with by this Report are in agreement with the books of account.

- (e) In our opinion, the aforesaid standalone financial statements comply with the Indian Accounting Standards specified under Section 133 of the Act, read with Rule 7 of the Companies (Accounts) Rules, 2014.
- (f) On the basis of the written representations received from the directors as on 31st March, 2023 taken on record by the Board of Directors, none of the directors is disqualified as on 31st March, 2023 from being appointed as a director in terms of Section 164 (2) of the Act.
- (g) With respect to the adequacy of the internal financial controls over financial reporting of the Company and the operating effectiveness of such controls, refer to our Standalone Report in "Annexure B". Our report expresses an unmodified opinion on the adequacy and operating effectiveness of the company's internal financial control over financial reporting.
- (h) With respect to the other matters to be included in the Auditor's Report in accordance with the requirements of Section 197(16) of the Act, as amended.

In our opinion and to the best of our information and according to the explanations given to us, the remuneration paid by the Company to its directors during the year is in accordance with the provisions of section 197 of the Act.

- (i) With respect to the other matters to be included in the Auditor's Report in accordance with Rule 11 of the Companies (Audit and Auditors) Rules, 2014, in our opinion and to the best of our information and according to the explanations given to us:
 - i. The Company has disclosed the details of the pending litigations and its impact on the financial position in its standalone financial statements have been disclosed in Note No. 39.2.1 to 39.2.9 of the Disclosures forming part of the Standalone Financial Statements for the year ended 31st March 2023;
 - ii. The Company did not have any long-term contracts including derivative contracts for which there were any material foreseeable losses.
 - iii. There has been no delay in transferring amounts, required to be transferred, to the Investor Education and Protection Fund by the Company.
 - iv. (a) The Management has represented that, to the best of its knowledge and belief, no funds have been advanced or loaned or invested (either from borrowed funds or share premium or any other sources or kind of funds) by the Company to or in any other persons or entities, including foreign entities ("Intermediaries"), with the understanding, whether recorded in writing or otherwise, that the Intermediary shall, directly or indirectly lend or invest in other persons or entities identified in any manner whatsoever ("Ultimate Beneficiaries") by or on behalf of the Company or provide any guarantee, security or the like on behalf of the Ultimate Beneficiaries.
 - (b) The Management has represented that, to the best of its knowledge and belief, no funds have been received by the Company from any persons or entities, including foreign entities ("Funding Parties"), with the understanding, whether recorded in writing or otherwise, that the Company shall directly or indirectly, lend or invest in other persons or entities identified in any manner whatsoever ("Ultimate Beneficiaries") by or on behalf of the Funding Parties or provide any guarantee, security or the like on behalf of the Ultimate Beneficiaries.
 - (c) Based on the audit procedures performed that have been considered reasonable and appropriate in the circumstances, nothing has come to our notice that has caused us to believe that the representations under sub-clause (i) and (ii) of Rule 11(e), as provide under (a) and (b) above, contain any material mis-statement.
 - v. As stated in Note No. 54 to the Standalone financial statements, the final dividend proposed in the previous year, declared and paid by the company during the year is in accordance with Section 123 of the Act, as applicable. The Board of Directors of the Company have proposed final dividend for the current year which is subject to the approval of the members at the ensuing Annual General Meeting. The dividend declared is in accordance with section 123 of the Act to the extent it applies to declaration of dividend.
 - vi. Proviso to Rule 3(1) of the Companies (Accounts) Rules, 2014 for maintaining books of account using accounting software which has a feature of recording audit trial (edit log) facility is applicable to the Company with effect from 01st April 2023 and accordingly, reporting under Rule 11(g) of Companies (Audit and Auditors) Rules, 2014 is not applicable for the financial year ended 31st March 2023.

For M/s. SRSV & Associates Chartered Accountants Firm Registration No.: 015041S

G. CHELLA KRISHNA Partner Membership No.: 210474 UDIN: 23210474BGYKFV4732

Place: Chennai Date: 22nd May 2023 For M/s. Ramakrishna Raja and Co., Chartered Accountants Firm Registration No.: 005333S

> C. KESAVAN Partner Membership No.: 227833 UDIN: 23227833BGWCLL8969

"ANNEXURE A" TO THE INDEPENDENT AUDITOR'S REPORT

With reference to the Annexure A referred to in the Independent Auditor's Report to the members of company on the Standalone financial statements for the year ended 31st March 2023, we report the following:

- (i) (a) A. The company has maintained proper records showing full particulars, including quantitative details and situation of fixed assets.
 - B. The Company has maintained proper records showing full particulars of intangible assets.
 - (b) As explained to us, all the fixed assets have been physically verified by the management in a phased periodical manner, which in our opinion is reasonable, having regard to the size of the Company and nature of its assets. According to the information and explanations given to us, no material discrepancies were noticed on such physical verification.
 - (c) According to the information and explanation given to us and on the basis of the verification of the records of the company the title deeds of immovable properties of the Company are held in the name of the Company.

In respect of immovable properties taken on lease and disclosed as right of use assets in the Standalone financial statements, the lease agreements are in the name of company.

- (d) According to the information and explanations given to us and on the basis of our examination of the records of the Company, the Company has not revalued its property, plant and equipment (including right of use assets) or intangible assets or both during the year.
- (e) According to the information and explanations given to us and on the basis of our examination of the records of the Company, there are no proceedings initiated or pending against the Company for holding any Benami property under the Prohibition of Benami Property Transactions Act 1988 and rules made there under.
- (ii) (a) The management has conducted the physical verification of inventory at reasonable intervals.
 - (b) The discrepancies noticed on verification between the physical stocks and the books records were properly dealt with in the books of accounts and were not material.
 - (c) The Company has been sanctioned working capital limits in excess of five crore rupees from bankers on the basis of security of current assets and the quarterly statements filed with such banks are in agreement with the books of account of company.
- (iii) (a) The company has made investments in/provided guarantee /granted loans/ advances in the nature of loans during the year details of which are given below:

			₹ In Lakns
Particulars	Investments	Guarantees	Loans
Aggregate amount of Investments/Guarantees /Loans granted during the year			
(i) Subsidiaries & Associates	4,560.39	-	102.29
(ii) Other Companies	-	-	-
(iii) Others	-	-	34.86
Balance outstanding as at Balance Sheet date			
(i) Subsidiaries & Associates	39,790.40	-	1,175.73
(ii) Other Companies	181.08	4,629.00	-
(iii) Others	33.21	-	39.09

∓in Lokho

- (b) According to the information and explanations given to us and based on the audit procedures conducted by us, in our opinion, the investments made, guarantees provided, security given and the terms and conditions of the grant of all loans and advances in nature of loans and guarantees provided, prima facie, are not prejudicial to the interest of the company.
- (c) According to the information and explanations given to us and based on the audit procedures conducted by us, in our opinion, in respect of loans and advances in the nature of loans, where the schedule of repayment of principal and payment of interest has been stipulated, the repayments or receipts are regular.

RAMCO INDUSTRIES LIMITED

- (d) According to the information and explanations given to us and based on the audit procedures conducted by us, the Company has not granted loans repayable on demand without specifying any terms or period of repayment.
- (e) No loan granted by the Company which has fallen due during the year, has been renewed or extended or fresh loans granted to settle the over dues of existing loans given to the same parties.
- (f) The Company has not granted any loans or advance in the nature of loans either repayable on demand or without specifying any terms or period of repayment. Accordingly, Clause 3 (iii) (f) of the Order is not applicable to the Company.
- (iv) According to information and explanations given to us, the company has complied with the provisions of Section 186 of the Act in respect of loans granted, investments made and guarantees and securities provided, as applicable.
- (v) In our opinion and according to the information and explanations given to us, the company has not accepted any deposits or amounts which are deemed to be deposits during the year. Accordingly, reporting under this clause 3 (v) of the Order does not arise.
- (vi) The Central Government, under section 148 (1) of the Companies Act 2013 has specified maintenance of cost records and such accounts and records have been so made and maintained by the Company.
- (vii) (a) According to the records of the Company and information and explanations given to us, the company is regular in depositing undisputed statutory dues including provident fund, employees' state insurance, income-tax, duty of customs, duty of excise, goods and services tax, cess and any other statutory dues with the appropriate authorities. No undisputed amounts payable in respect of the above were in arrear as at 31st March 2023 for a period of more than six months from the date they become payable.
 - (b) As at 31st March 2023, according to the records of the Company, the following are the particulars of the disputed dues on account of Sales Tax, VAT Tax, Entry Tax Act, Goods and Services Tax Act, Electricity Act and Income Tax Act, which have not been deposited on account of dispute:

SI. No.	Name of the Statute	Forum where dispute is pending	Period to which it relates	31/03/2023	31/03/2022
1	Sales Tax Act	Appellate Authority	1986-87 to 1989-90	185.18	181.94
	VAT Act	Assistant/Deputy/Joint Commissioner Appeals	2005-06, 2014-15 & 2016-17	11.70	18.66
	Entry Tax	Assistant/Deputy/Joint Commissioner Appeals	2005-06 to 2008-09 & 2015-16	11.61	21.32
	CST Act	Assistant/Deputy/Joint Commissioner Appeals	2016-17	39.13	45.52
	GST Act	Assistant/ Deputy Commissioner	2017-18	14.88	-
	GST Act	Superintendent	2017-18	22.66	-
2	Electricity Act	High Court	2009-10 to 2022-23	554.40	527.35
3	Income Tax	Deputy Commissioner	1993-94,1994-95 & 2016-17	72.81	314.94
	Act	Commissioner Appeals	1991-92, 1992-93, 1994-95, 1995-96, 2008-09 to 2010-11, 2016-17 & 2017-18	1,538.71	858.27
		High Court	2006-07, 2007-08, 2011-12 & 2012-13	944.06	944.06
Total				3,395.14	2,912.06

₹ In Lakhs



- (viii) According to the Information and explanations given to us and on the basis of our examination of the records of the Company, the Company has not surrendered or disclosed any transactions, previously unrecorded as income in the books of account, in the tax assessments under Income tax act 1961 as income during the year.
- (ix) (a) Based on our audit procedures and according to the information and explanations given to us by the management, we are of the opinion that the company has not defaulted in repayment of loans or borrowings or in the payment of interest thereon to any lender.
 - (b) According to the information and explanations given to us and on the basis of our examination of the records of the Company, the Company has not been declared wilful defaulter by any bank or financial institution or other lender.
 - (c) In our opinion and according to the information and explanations given to us by the management, term loans were applied for the purpose for which the loans were obtained.
 - (d) According to the information and explanations given to us, and on an overall examination of the balance sheet of the Company, we report that funds raised on short term basis have not been used for long term purposes.
 - (e) According to the information and explanations given to us and on an overall examination of the Standalone financial statements of the Company, we report that the Company has not taken any funds from any entity or person on account of or to meet the obligations of its subsidiaries or associate companies as defined in the Act.
 - (f) According to the information and explanations given to us and the procedures performed by us, we report that the Company has not raised loans during the year on the pledge of securities held in its subsidiaries or associate companies as defined under the Act.
- (x) (a) According to the information and explanations given to us, and on the basis of our examination of the records of the Company, the Company has not raised moneys by way of initial public offer or further public offer (including debt instruments) during the year.
 - (b) In our opinion and according to the information and explanations given to us, and on the basis of our examination of the records of the Company, the Company has not raised funds by way of preferential allotment or private placement of shares or convertible debentures (fully, partially or optionally convertible) during the year.
- (xi) (a) Based on examination of the books and records of the Company and according to the information and explanations given to us, considering the principles of materially outlined in the Standards on Auditing, we report that no fraud by the Company or on the Company has been noticed or reported during the course of the audit.
 - (b) According to the information and explanations given to us, no report under sub-section (12) of Section 143 of the Act in form ADT-4 has been filed by the auditors as prescribed under Rule 13 of Companies (Audit and Auditors) Rules, 2014 with the Central Government.
 - (c) No whistle blower complaints received by the Company during the year. Accordingly, Clause 3 (xi) (c) of the Order is not applicable to the Company.
- (xii) According to the information and explanations given to us, the Company is not a Nidhi Company. Accordingly, clause 3 (xii) of the Order is not applicable to the Company.
- (xiii) In our opinion and according to the information and explanation given to us, all transactions with the related parties are in compliance with sections 177 and 188 of Companies Act, 2013 where applicable and the details have been disclosed in the Standalone Financial Statements, as required by the applicable accounting standards. (Refer to Note No. 44 to the Standalone Financial Statements)
- (xiv) (a) Based on information and explanations given to us and our audit procedures, in our opinion, the Company has an internal audit system commensurate with the size and nature of its business.
 - (b) We have considered the internal audit reports of the Company for the year under audit and till date.
- (xv) In our opinion and according to the information and explanations given to us, the Company has not entered into any non cash transactions with directors or persons connected to its Directors. Accordingly, provisions of Section 192 of the Act are not applicable to the Company.
- (xvi) (a) In our opinion and according to the information and explanations given to us, the Company is not required to be registered under Section 45-IA of the Reserve Bank of India Act, 1934.



- (b) The Company has not conducted any non-banking financial or Housing finance activities during the year.
- (c) The Company is not Core Investment Company (CIC) as defined in the regulations made by the Reserve Bank of India.
- (d) According to the information and explanations provided to us during the course of our audit, the Company does not have any Core Investment Companies (CICs).
- (xvii) The Company has not incurred cash losses in the current year and in the immediately preceding financial year.
- (xviii) There has been no resignation of the Statutory Auditors during the year.
- (xix) According to the information and explanations given to us and on the basis of the financial ratios, ageing and expected dates of realization of financial assets and payment of financial liabilities, other information accompanying the Standalone financial statements, our knowledge of the Board of Directors and management plans and based on our examination of the evidence supporting the assumptions, nothing has come to our attention, which causes us to believe that any material uncertainty exists as on the date of the audit report, that the Company is not capable of meeting its liabilities existing at the date of balance sheet as and when they fall due within a period of one year from the balance sheet date. We further state that our reporting is based on the facts up to the date of the audit report and we neither give any guarantee nor any assurance that all liabilities falling due within a period of one year from the balance sheet, will get discharged by the Company as and when they fall due.
- (xx) In our opinion and according to the information and explanations given to us, there is no unspent amount in respect of ongoing / other than ongoing projects towards Corporate Social Responsibilities (CSR) under sub-section (5) of Section 135 of the Act pursuant to any project under CSR. According clauses 3 (xx) (a) and 3 (xx)(b) of the Order are not applicable.
- (xxi) The reporting under clause 3(xxi) of the Order is not applicable in respect of audit of Standalone Financial Statements. Accordingly, no comment in respect of the said clause has been included in this report.

For M/s. SRSV & Associates Chartered Accountants Firm Registration No.: 015041S

G. CHELLA KRISHNA Partner Membership No.: 210474 UDIN: 23210474BGYKFV4732 For M/s. Ramakrishna Raja and Co., Chartered Accountants Firm Registration No.: 005333S

> C. KESAVAN Partner Membership No.: 227833 UDIN: 23227833BGWCLL8969

Place: Chennai Date: 22nd May 2023

"ANNEXURE B" TO THE INDEPENDENT AUDITOR'S REPORT OF EVEN DATE ON THE STANDALONE FINANCIAL STATEMENTS PREPARED IN ACCORDANCE WITH THE INDIAN ACCOUNTING STANDARDS OF RAMCO INDUSTIRES LIMITED.

Report on the Internal Financial Controls under Clause (i) of Sub-section 3 of Section 143 of the Companies Act, 2013 ("the Act") We have audited the internal financial controls over financial reporting of M/s. RAMCO INDUSTIRES LIMITED ("the Company") as of March 31, 2023 in conjunction with our audit of the standalone financial statements of the Company for the year ended on that date.

Management's Responsibility for Internal Financial Controls

The Company's management is responsible for establishing and maintaining internal financial controls based on the internal control over financial reporting criteria established by the Company considering the essential components of internal control stated in the Guidance Note on Audit of Internal Financial Controls Over Financial Reporting issued by the Institute of Chartered Accountants of India (ICAI). These responsibilities include the design, implementation and maintenance of adequate internal financial controls that were operating effectively for ensuring the orderly and efficient conduct of its business, including adherence to company's policies, the safeguarding of its assets, the prevention and detection of frauds and errors, the accuracy and completeness of the accounting records, and the timely preparation of reliable financial information, as required under the Companies Act, 2013.

Auditors' Responsibility

Our responsibility is to express an opinion on the Company's internal financial controls over financial reporting based on our audit. We conducted our audit in accordance with the Guidance Note on Audit of Internal Financial Controls Over Financial Reporting (the "Guidance Note") and the Standards on Auditing, issued by ICAI and deemed to be prescribed under section 143(10) of the Companies Act, 2013, to the extent applicable to an audit of internal financial controls, both applicable to an audit of Internal Financial Controls and, both issued by the Institute of Chartered Accountants of India. Those Standards and the Guidance Note require that we comply with ethical requirements and plan and perform the audit to obtain reasonable assurance about whether adequate internal financial controls over financial reporting was established and maintained and if such controls operated effectively in all material respects.

Our audit involves performing procedures to obtain audit evidence about the adequacy of the internal financial controls system over financial reporting and their operating effectiveness. Our audit of internal financial controls over financial reporting included obtaining an understanding of internal financial controls over financial reporting, assessing the risk that a material weakness exists, and testing and evaluating the design and operating effectiveness of internal control based on the assessed risk. The procedures selected depend on the auditor's judgment, including the assessment of the risks of material misstatement of the financial statements, whether due to fraud or error.

We believe that the audit evidence we have obtained is sufficient and appropriate to provide a basis for our audit opinion on the Company's internal financial controls system over financial reporting.

Meaning of Internal Financial Controls Over Financial Reporting

A company's internal financial control over financial reporting is a process designed to provide reasonable assurance regarding the reliability of financial reporting and the preparation of financial statements for external purposes in accordance with generally accepted accounting principles. A company's internal financial control over financial reporting includes those policies and procedures that (1) pertain to the maintenance of records that, in reasonable detail, accurately and fairly reflect the transactions and dispositions of the assets of the company; (2) provide reasonable assurance that transactions are recorded as necessary to permit preparation of financial statements in accordance with generally accepted accounting principles, and that receipts and expenditures of the company are being made only in accordance with authorizations of management and directors of the company; and (3) provide reasonable assurance regarding prevention or timely detection of unauthorized acquisition, use, or disposition of the company's assets that could have a material effect on the financial statements.

Inherent Limitations of Internal Financial Controls Over Financial Reporting

Because of the inherent limitations of internal financial controls over financial reporting, including the possibility of collusion or improper management override of controls, material misstatements due to error or fraud may occur and not be detected. Also, projections of any evaluation of the internal financial controls over financial reporting to future periods are subject to the risk that the internal financial control over financial reporting may become inadequate because of changes in conditions, or that the degree of compliance with the policies or procedures may deteriorate.



Opinion

In our opinion, and to the best of our information and according to the explanations given to us, the Company has, in all material respects, an adequate internal financial controls system over financial reporting and such internal financial controls over financial reporting were operating effectively as at March 31st, 2023, based on the internal control over financial reporting criteria established by the Company considering the essential components of internal control stated in the Guidance Note on Audit of Internal Financial Controls Over Financial Reporting issued by the Institute of Chartered Accountants of India.

For M/s. SRSV & Associates Chartered Accountants Firm Registration No.: 015041S

G. CHELLA KRISHNA Partner Membership No.: 210474 UDIN: 23210474BGYKFV4732

Place: Chennai Date: 22nd May 2023 For M/s. Ramakrishna Raja and Co., Chartered Accountants Firm Registration No.: 005333S

> C. KESAVAN Partner Membership No.: 227833 UDIN: 23227833BGWCLL8969

RAMCO INDUSTRIES LIMITED

BAL	ANCE SHEET AS AT 31st MAR 2023	Note No.	As at 31.03.2023 ₹ In Lakhs	As a 31.03.202 ₹ In Lakh
	ISSETS		(III Editio	
	ION-CURRENT ASSETS			
	roperty, Plant and Equipments	6-A	53,331.25	49,353.8
	Capital Work -in- Progress	6-C	1,128.78	1,735.2
	nvestment Property	7	57.05	58.3
	ntangible Assets	6-B	277.30	398.6
	inancial Assets	• -		
	nvestments in Subsidiaries and Associates	8-A	39,760.40	35,200.0
C	Other investments	8-B	214.29	4,481.0
	oans	9	1.175.73	1,234.2
	Other Financial Assets	9	865.85	762.9
C	Other Non - Current Assets	10	186.10	591.3
			96,996.75	93,815.5
C	URRENT ASSETS			
	nventories	11	55,648.27	36,752.1
	inancial Assets		· · · ·	
Т	rade Receivables	12	6,081.76	11,033.5
C	Cash and Cash Equivalents	13 A	820.64	594.0
	ank Balances other than Cash and Cash Equivalents	13 B	60.84	60.6
C	Other Financial Assets	14	164.70	174.7
C	Current Tax Assets		2,634.06	3,388.5
C	Other Current Assets	15	3,151.76	4,857.9
			68,562.03	56,861.6
Т	OTAL ASSETS		1,65,558.78	1,50,677.2
	QUITY AND LIABILITIES			
	HARE HOLDERS' FUND			
	quity Share Capital	16	868.09	866.6
	Other Equity	17	1,09,619.35	99,837.7
	otal Equity		1,10,487.44	1,00,704.3
	ION-CURRENT LIABILITIES			
	inancial Liabilities			
	lorrowings	18	3,063.53	1,472.0
	Other Financial Liabilities	19	216.37	218.4
	Deferred Tax Liability (Net)	20	5,306.44	6,513.9
L	Deferred Government Grants	21	98.13	107.9
			8,684.47	8,312.2
	inancial Liabilities	22	27 720 04	20.01/ 0
	Porrowings	22	27,730.94	20,916.0
	rade Payables	23	409.46	477.2
	Dues of Micro and Small Enterprises Dues of creditors other than Micro and Small Enterprises	23	1,858.06	2,544.4
	Other financial Liabilites	23	7,789.92	2,544.4 8,496.7
	Deferred Government Grants	24	9.77	0,490.7
	Other Current liabilities	25	4,334.07	4,092.7
	rovisions	25	4,254.65	5,123.5
Г		20	46,386.87	41,660.5
т	OTAL EQUITY & LIABILITIES		1,65,558.78	1,50,677.2
	ignificant Accounting Policies, Judgements and Estimates	1-5	.,,	.,50,077.2
	ee accompanying notes to the financial statements	6-57		

As per our Report Annexed

For M/s. SRSV & Associates Chartered Accountants Firm Registration No.: 015041S G. CHELLA KRISHNA Partner Membership No.: 210474 UDIN: 23210474BGYKFV4732 Place : Chennai Date : 22nd May, 2023 For M/s. Ramakrishna Raja and Co., Chartered Accountants Firm Registration No.: 005333S C. KESAVAN Partner Membership No.227833 UDIN: 23227833BGWCLL8969 For and on behalf of the Board

P.R. VENKETRAMA RAJA Chairman P.V. ABINAV RAMASUBRAMANIAM RAJA Managing Director PREM G SHANKER Chief Executive Officer K. SANKARANARAYANAN Chief Financial Officer S. BALAMURUGASUNDARAM Company Secretary & Legal Head

STATEMENT OF PROFIT & LOSS FOR THE PERIOD ENDED 31st MAR 2023

		Note No.	2022-23	2021-22
			₹ In Lakhs	₹ In Lakhs
		27	4 34 005 75	1 10 / 5/ 00
Revenue from operations		27	1,31,005.75	1,18,656.92
Other Income		28	2,449.83	2,704.16
Other Finance Income		29	459.26	85.38
Total Revenue			1,33,914.84	1,21,446.46
EXPENSES				
Cost of materials consumed		30	71,771.10	60,758.57
Cost of resale materials			1,141.03	41.19
Change in inventories of Finished Goods an	d Work in Progress	31	(332.29)	(2,487.71)
Employee benefit expenses		32	12,608.29	12,277.93
Finance costs		33	1,911.46	853.27
Depreciation and amortisation expenses		6	3,148.21	2,930.92
Other expenses		34	33,580.16	31,045.97
Total Expenses			1,23,827.96	1,05,420.14
Profit/(Loss) before exceptional items and	tax		10,086.88	16,026.32
Exceptional Items		36	307.48	-
Profit / (Loss) before Tax			10,394.36	16,026.32
Income Tax expenses		37		
Current Tax			2,032.41	4,482.54
Current Tax adjustments of earlier years			144.62	126.87
Net Current Tax Expenses			2,177.03	4,609.41
Deferred Tax			234.55	724.08
MAT Credit reversal of earlier year			383.79	-
Deferred tax adjustement of Earlier year			(1,985.46)	-
Total Tax Expenses			809.91	5,333.49
Profit / (Loss) for the year			9,584.45	10,692.83
Other Comprehensive income				
Item will not be reclassified to profit / (lo	oss) in subsequent period	ds:		
Actuarial Gain/(loss) on defined benefit o			106.52	(5.03)
Fair value gain/(loss) on Equity instrumer			542.06	(195.04)
Tax effect on Other Comprehensive Incom			88.41	22.72
Total Comprehensive income for the year			10,321.44	10,515.48
F	5 1 h			
Earnings per equity share of face value of a Basic & Diluted in Rupees	k i each		11.04	12.34
Significant Accounting Policies, Judgemer	ats and ostimatos	1-5	11.04	12.34
See accompanying notes to the financial		6-57		
	statements	0-57		
As per our Report Annexed			For and on behalf o	f the Board
			P.R. VENKETRAMA R. Chairman	AJA
For M/s. SRSV & Associates	For M/s. Ramakrishna		P.V. Abinav Ramasu	BRAMANIAM RAJA
Chartered Accountants Firm Registration No.: 015041S	Chartered Accountan Firm Registration No.		Managing Director	
G. CHELLA KRISHNA	C. KESAVAN		PREM G SHANKER	
Partner	Partner		Chief Executive Offi	
Membership No.: 210474	Membership No.2278		K. SANKARANARAYA	
UDIN: 23210474BGYKFV4732	UDIN: 23227833BGW0	CLL8969	Chief Financial Offic	
Place : Chennai			S. BALAMURUGASUN Company Secretary	
Date : 22 nd May, 2023			company secretary	a Legal Heau



STANDALONE CASH FLOW STATEMENT FOR THE YEAR ENDED 31.03.2023

		YEAR EI 2022- ₹ in La	-23	YEAR ENDED 2021-22 ₹ in Lakhs	
А	Cash flow from operating activities Profit Before Tax		10,394.36		16,026.32
	Adjusted for		10,574.50		10,020.32
	Loss on sale of assets	55.88		71.45	
	Depreciation	3,148.21		2,930.92	
	Impairment of Assets	48.21		14.63	
	Dividend Income	(1,573.72)		(2,206.85)	
	Profit on sale of assets	(331.87)		(20.69)	
	Fair value loss/(gain) on investments	0.30		(3.01)	
	Interest income	(459.26)		(85.38)	
	Employee Stock Option Expense	323.17		78.04	
	Cash flow arising out of Actuarial loss on defined benefit obligation	106.52		(5.03)	
	Finance Cost	1,911.46		853.27	
	Royalty receipts	(1,637.65)		(3,035.08)	
			1,591.25		(1,407.73)
	Operating profit before working capital changes		11,985.61		14,618.59
	Adjusted for				
	Trade and other receivables	4,951.75		(2,140.67)	
	Inventories	(18,896.09)		(3,348.27)	
	Trade payables	(754.16)		(1,956.41)	
	Other Current Assets	904.71		(5,347.15)	
	Other current Liabilities/financial liabilities	(1,281.77)		652.65	
			(15,075.56)		(12,139.85)
	Cash (used in) / generated from operations		(3,089.95)		2,478.74
	Taxes paid		(611.03)		(353.21)
Ne	et cash (used in) / generated from operating activities		(3,700.98)		2,125.53
В	Cash flow from Investing activities				
	Purchase of Plant, property and Equipment	(7,312.04)		(8,158.81)	
	Proceeds from Sale of Plant, property and Equipment	459.17		80.88	
	Adjustments in Assets	324.43		11.38	
	Proceeds from Sale of shares	4,808.48		-	
	Interest income	459.26		85.38	
	Dividend income	1,573.72		2,206.85	
	Changes in Capital WIP	606.42		1,673.06	
	Changes in Non Current Assets & Financial Assets	362.14		(309.61)	
	Loan given to Subsidiaries & Associates	-		(1,000.00)	
	Investment made in Equity shares of Associates	(4,560.39)		(6,133.04)	
	Royalty receipts	1,637.65		3,035.08	
Ne	et cash (used in) / from investing activities		(1,641.16)		(8,508.83)

	YEAR ENDED 2022-23 ₹ in Lakhs		YEAR ENDED 2021-22 ₹ in Lakhs	
C Cash flow from financing activities		15		.115
Proceeds from issue of equity shares, pursuant to exercise of Stock	5.09		_	
options			-	
Proceeds from Long Term Borrowing	3,187.79		361.53	
Repayment of Long Term Borrowings	(1,177.64)		(1,113.77)	
Proceeds from other Long Term Liabilites	(9.77)		(7.84)	
Proceeds from Short Term Borrowings	6,396.22		7,893.48	
Dividend paid	(866.63)		-	
Finance cost	(1,966.14)	-	(855.87)	
Net cash from / (used in) Financing activities		5,568.92		6,277.5
Net increase / (decrease) in cash and cash equivalents (A+B+C)		226.78		(105.77
Cash and cash equivalents as at the beginning of the period		654.70	_	760.4
Cash and Cash equivalents as at end of the period		881.48	_	654.7
				11,011.7
Short Term Borrowings		19,738.42		11,844.9
Current maturities of Long Term Debt		1,177.64		
Current maturities of Long Term Debt Interest accrued		1,177.64 33.96	_	1,046.7
Interest accrued			-	1,046.7 31.3
0		33.96	-	1,046.7 31.3
Interest accrued Sub-total Balance at the beginning of the year		33.96	-	1,046.7 31.3 15,278.2
Interest accrued Sub-total Balance at the beginning of the year Cash flows during the year	_	33.96 22,422.06	-	1,046.7 31.3 15,278.2 361.5
Interest accrued Sub-total Balance at the beginning of the year Cash flows during the year Proceeds from Long Term Borrowings		33.96 22,422.06 3,187.79	-	1,046.7 31.3 15,278.2 361.5 (1,113.77
Interest accrued Sub-total Balance at the beginning of the year Cash flows during the year Proceeds from Long Term Borrowings Repayment of Long Term Borrowings	_	33.96 22,422.06 3,187.79 (1,177.64)	-	1,046.7 31.3 15,278.2 361.5 (1,113.77 7,893.4 (850.67
Interest accrued Sub-total Balance at the beginning of the year Cash flows during the year Proceeds from Long Term Borrowings Repayment of Long Term Borrowings Proceeds from / (Repayment of) Short Term Borrowings (net)		33.96 22,422.06 3,187.79 (1,177.64) 6,396.22	-	1,046.7 31.3 15,278.2 361.5 (1,113.77 7,893.4
Interest accrued Sub-total Balance at the beginning of the year Cash flows during the year Proceeds from Long Term Borrowings Repayment of Long Term Borrowings Proceeds from / (Repayment of) Short Term Borrowings (net) Interest paid		33.96 22,422.06 3,187.79 (1,177.64) 6,396.22 (1,856.78)	-	1,046.7 31.3 15,278.2 361.5 (1,113.77 7,893.4 (850.67
Interest accrued Sub-total Balance at the beginning of the year Cash flows during the year Proceeds from Long Term Borrowings Repayment of Long Term Borrowings Proceeds from / (Repayment of) Short Term Borrowings (net) Interest paid Sub-total Cash flows during the year		33.96 22,422.06 3,187.79 (1,177.64) 6,396.22 (1,856.78)	-	1,046.7 31.3 15,278.2 361.5 (1,113.77 7,893.4 (850.67 6,290.5
Interest accrued Sub-total Balance at the beginning of the year Cash flows during the year Proceeds from Long Term Borrowings Repayment of Long Term Borrowings Proceeds from / (Repayment of) Short Term Borrowings (net) Interest paid Sub-total Cash flows during the year Non-cash changes Interest accrual for the year		33.96 22,422.06 3,187.79 (1,177.64) 6,396.22 (1,856.78) 6,549.59		1,046.7 31.3 15,278.2 361.5 (1,113.77 7,893.4 (850.67 6,290.5
Interest accrued Sub-total Balance at the beginning of the year Cash flows during the year Proceeds from Long Term Borrowings Repayment of Long Term Borrowings Proceeds from / (Repayment of) Short Term Borrowings (net) Interest paid Sub-total Cash flows during the year Non-cash changes Interest accrual for the year		33.96 22,422.06 3,187.79 (1,177.64) 6,396.22 (1,856.78) 6,549.59	-	1,046.7 31.3 15,278.2 361.5 (1,113.77 7,893.4 (850.67 6,290.5 853.2
Interest accrued Sub-total Balance at the beginning of the year Cash flows during the year Proceeds from Long Term Borrowings Repayment of Long Term Borrowings Proceeds from / (Repayment of) Short Term Borrowings (net) Interest paid Sub-total Cash flows during the year Non-cash changes Interest accrual for the year Balance as at the end of the year		33.96 22,422.06 3,187.79 (1,177.64) 6,396.22 (1,856.78) 6,549.59 1,911.46	-	1,046.7 31.3 15,278.2 361.5 (1,113.77 7,893.4 (850.67 6,290.5 853.2 1,472.0
Interest accrued Sub-total Balance at the beginning of the year Cash flows during the year Proceeds from Long Term Borrowings Repayment of Long Term Borrowings Proceeds from / (Repayment of) Short Term Borrowings (net) Interest paid Sub-total Cash flows during the year Non-cash changes Interest accrual for the year Balance as at the end of the year Long Term Borrowings		33.96 22,422.06 3,187.79 (1,177.64) 6,396.22 (1,856.78) 6,549.59 1,911.46 3,063.53	-	1,046.7 31.3 15,278.2 361.5 (1,113.77 7,893.4 (850.67 6,290.5 853.2 1,472.0 19,738.4
Interest accrued Sub-total Balance at the beginning of the year Cash flows during the year Proceeds from Long Term Borrowings Repayment of Long Term Borrowings Proceeds from / (Repayment of) Short Term Borrowings (net) Interest paid Sub-total Cash flows during the year Non-cash changes Interest accrual for the year Balance as at the end of the year Long Term Borrowings Short Term Borrowings		33.96 22,422.06 3,187.79 (1,177.64) 6,396.22 (1,856.78) 6,549.59 1,911.46 3,063.53 26,134.64	-	1,046.7 31.3 15,278.2 361.5 (1,113.77 7,893.4 (850.67

STANDALONE CASH FLOW STATEMENT FOR THE YEAR ENDED 31.03.2023

As	per	our	Report	Annexed
AS	per	our	Report	Annexed

For M/s. SRSV & Associates Chartered Accountants Firm Registration No.: 015041S G. CHELLA KRISHNA Partner Membership No.: 210474 UDIN: 23210474BGYKFV4732 Place : Chennai Date : 22nd May, 2023 For M/s. Ramakrishna Raja and Co., Chartered Accountants Firm Registration No.: 005333S C. KESAVAN Partner Membership No.227833 UDIN: 23227833BGWCLL8969 For and on behalf of the Board

P.R. VENKETRAMA RAJA Chairman P.V. ABINAV RAMASUBRAMANIAM RAJA Managing Director PREM G SHANKER Chief Executive Officer K. SANKARANARAYANAN Chief Financial Officer S. BALAMURUGASUNDARAM Company Secretary & Legal Head

RAMCO INDUSTRIES LIMITED

STATEMENT OF CHANGES IN EQUITY FOR THE YEAR ENDED 31ST MAR 2023

A. EQUITY SHARE CAPITAL

A. EQUITY SHARE CAPITAL	₹ In Lakhs
Balance as at 01-04-2021	866.63
Changes in Equity Share Capital during the year 2021-22	-
Changes in Equity for Prior Period Errors	-
Balance as at 31-03-2022	866.63
Changes in Equity Share Capital during the year 2022-23	1.46
Changes in Equity for Prior Period Errors	-
Balance as at 31-03-2023	868.09

B. OTHER EQUITY

For the period ended 31st MAR 2023

₹ In Lakhs

	Reserves and Surplus					Items of OCI			
Particulars	Share application money pending allotment	Capital Reserve	Employee Stock Option Reserve	Share premium	Retained earnings	General Reserve	FVTOCI- Equity	Actuarial (Loss)/ gain	Total
As at 01-04-2022	-	1,260.71	78.04	209.53	44,070.63	49,873.46	4,345.37	-	99,837.74
Profit for the period	-	-	-	-	9,584.45	-	-		9,584.45
Other comprehensive income	-	-	-	-	-	-	630.47	106.52	736.99
Total Comprehensive Income	-	-	-	-	9,584.45	-	630.47	106.52	10,321.44
Proceeds from issue of equity shares pursuant to exercise of Stock Options	5.09	-	-	-	-	-	-	-	5.09
Allotment of equity shares pursuant to exercise of Stock Options [Exercise price - Face Value]	(3.63)	-	-	404.84	-	-	-	-	401.21
Allotment of equity shares pursuant to exercise of Stock Options [Face Value]	(1.46)	-	-	-	-	-	-	-	(1.46)
Transfer to General Reserve from Retained Earnings	-	-	-	-	(1,500.00)	1,500.00	-	-	-
Transfer TO Retained Earnings from OCI reserve	-	-	-	-	4,910.19	-	(4,803.67)	(106.52)	-
Reserve created for ESOP granted during the year	-	-	323.17	-	-	-	-	-	323.17
Amount Credited pursuant to exercise of stock option upon allotment of equity shares	-	-	(401.21)	-	-	-	-	-	(401.21)
Cash dividends	-	-	-	-	(866.63)	-	-	-	(866.63
As at 31-03-2023	-	1,260.71	-	614.37	56,198.64	51,373.46	172.17	-	1,09,619.35



			Reserves a	nd Surplus			ltems o	of OCI	
Particulars	Share application money pending allotment	Capital Reserve	Employee Stock Option Reserve	Share premium	Retained earnings	General Reserve	FVTOCI- Equity	Actuarial (Loss)/ gain	Total
As at 01-04-2021	-	1,260.71	-	209.53	34,982.83	48,273.46	4,517.69	-	89,244.22
Profit for the period	-	-	-	-	10,692.83	-	-		10,692.83
Other comprehensive income	-	-	-	-	-	-	(172.32)	(5.03)	(177.35)
Total Comprehensive Income	-	-	-	-	10,692.83	-	(172.32)	(5.03)	10,515.48
Transfer to general reserve from Retained Earnings	-	-	-	-	(1,600.00)	1,600.00	-		-
Transfer to Retained Earnings from OCI reserve	-	-	-	-	(5.03)	-	-	5.03	-
Reserve created for ESOP granted during the year	-	-	78.04	-	-	-	-	-	78.04
Cash dividends	-	-	-	-	-	-	-		-
As at 31-03-2022		1,260.71	78.04	209.53	44,070.63	49,873.46	4,345.37	-	99,837.74

As per our Report Annexed

For M/s. SRSV & Associates Chartered Accountants Firm Registration No.: 015041S G. CHELLA KRISHNA Partner Membership No.: 210474 UDIN: 23210474BGYKFV4732 Place : Chennai Date : 22nd May, 2023 For M/s. Ramakrishna Raja and Co., Chartered Accountants Firm Registration No.: 005333S C. KESAVAN Partner Membership No.227833 UDIN: 23227833BGWCLL8969 For and on behalf of the Board

P.R. VENKETRAMA RAJA Chairman P.V. ABINAV RAMASUBRAMANIAM RAJA Managing Director PREM G SHANKER Chief Executive Officer K. SANKARANARAYANAN Chief Financial Officer S. BALAMURUGASUNDARAM Company Secretary & Legal Head

1. CORPORATE INFORMATION

Ramco Industries Limited is a Public Limited Company domiciled and headquartered in India and incorporated under the provisions of Companies Act 1956. The Registered office of the Company is located at No. 47 P.S.K Nagar, Rajapalayam - 626 108, Tamilnadu and corporate office of the company is located at "Auras corporate centre", VI Floor, 98A- Dr. Radhakrishnan Road, Mylapore, Chennai - 600 004, Tamil Nadu. The Company's shares are listed in BSE Limited and NSE Limited.

The Company is engaged in manufacture of Fiber Cement (FC) sheets and Calcium Silicate Boards (CSBs). The Company's segments are building products, Textiles and power generation from wind mills. The Company caters mainly to the domestic markets. The Company is also engaged in sale of surplus electricity generated from its windmills after meeting its captive requirements.

The financial statements of the Company for the year were approved and adopted by Board of Directors of the Company in their meeting dated 22.05.2023.

2. STATEMENT OF IND AS COMPLIANCE

The financial statements are prepared in accordance with Indian Accounting Standards (Ind AS) notified under section 133 of the Companies Act, 2013 read with Companies (Indian Accounting Standards) Rules 2015, as amended from time to time.

3. BASIS OF PREPARATION OF SEPARATE FINANCIAL STATEMENTS

- 3.1 The significant accounting policies used in preparing the financial statements are set out in Note No.4.
- 3.2 The Company has considered its operating cycle to be 12 months for the purpose of Current or Non-current classification of assets and liabilities.
- 3.3 An asset is classified as current when it is expected to be realised or intended to be sold or consumed in the normal operating cycle or held primarily for the purpose of trading or expected to be realised within 12 months after the reporting period or cash or cash equivalents unless restricted from being exchanged or used to settle a liability 12 months after the reporting period. All other assets are classified as non-current.
- 3.4 A liability is classified as current when it is expected to be settled in normal operating cycle or held primarily for the purpose of trading or due for settlement within 12 months after the reporting period or there is no unconditional right to defer the settlement of the liability for at least 12 months after the reporting period. All other liabilities are classified as non-current.
- 3.5 The financial statements are presented in Indian Rupees rounded off to the nearest Lakhs with two decimals. The amount below the round off norm adopted by the Company is denoted as ₹0.00 Lakhs.
- 3.6 The financial statements have been prepared on accrual basis under historical cost convention except for certain financial instruments (Refer Note No. 4.18 Accounting Policy for Financial Instruments) and defined benefit plan assets which are measured at fair value.
- 3.7 Previous year figures have been regrouped / restated, wherever necessary and appropriate.

4. SIGNIFICANT ACCOUNTING POLICIES

4.1 Inventories

- 1.1.1 Raw-materials, Stores & Spares, Fuel, Packing materials etc., are valued at cost, computed on a moving weighted average basis including the cost incurred in bringing the inventories to their present location and condition after providing for obsolescence and other losses or net realisable value whichever is lower. Inventories are usually written down to net realisable value, if the finished products, in which they will be used, are expected to be sold below cost. However, the inventories are considered to be realizable at cost, if the finished products, in which they will be used, are expected to be sold at or above cost.
- 4.1.2 Process stock is valued at moving weighted average cost including the cost of conversion with systematic allocation of production overheads, or net realisable value whichever is lower. Factory administration overheads to the extent attributable to bring the inventories to their present location and condition are also included in the valuation of Process stock.
- 4.1.3 Finished goods are valued at cost or net realisable value whichever is lower. Cost includes cost of conversion and other costs incurred in bringing the inventory to their present location and condition. Finished goods include stock-in-trade also which comprises cost of purchase and other cost incurred in bringing the inventories to the present location and condition. Cost is determined on a moving weighted average basis.

Net realisable value is the estimated selling price in the ordinary course of business less estimated costs of completion and estimated costs necessary to make the sale.

4.2 Cash Flow Statement

4.2.1 Cash flows are presented using indirect method, whereby profit / (loss) before tax is adjusted for the effects of transactions of non-cash nature and any deferrals or accruals of past or future cash receipts or payments.

- 4.2.2 Cash comprises cash on hand and demand deposits with banks. Cash equivalents are short-term balances with original maturity of less than 3 months, highly liquid investments that are readily convertible into cash.
- 4.2.3 Bank borrowings are generally considered to be financing activities. However, where bank overdrafts which are repayable on demand form an integral part of an entity's cash management, bank overdrafts are included as a component of cash and cash equivalents for the purpose of Cash flow statement.

4.3 Dividend distribution to Equity shareholders

Final dividend distribution to shareholders is recognised in the period in which the dividends are approved by the shareholders. Any interim dividend paid is recognised on approval by Board of Directors. Dividend together with applicable taxes (If any) is recognised directly in Equity.

4.4 Income Taxes

- 4.4.1 Current tax is the amount of tax payable on the taxable income for the year as determined in accordance with the applicable tax rates, the provisions of the Income Tax Act, 1961 and other applicable tax laws including the relevant transfer pricing regulations prescribed thereunder, read with applicable judicial precedents or interpretations, wherever relevant.
- 4.4.2 Minimum Alternate Tax (MAT) paid in accordance with the tax laws, which gives future economic benefits in the form of adjustment to future tax liability, is recognised as an asset viz. MAT Credit Entitlement, to the extent there is convincing evidence that the Company will pay normal Income tax and it is highly probable that future economic benefits associated with it will flow to the Company during the specified period. The Company reviews the "MAT Credit Entitlement" at each Balance Sheet date and writes down the carrying amount of the same to the extent there is no longer convincing evidence to the effect that the Company will pay normal Income tax during the specified period. The MAT Credit Entitlement being unused tax credits that are carried forward by the Company for a specified period, is grouped under Deferred Tax.
- 4.4.3 Current tax assets and liabilities are offset, when the Company has legally enforceable right to set off the recognised amounts and intends to settle the asset and the liability on a net basis.
- 4.4.4 Deferred tax is recognised using the balance sheet approach on temporary differences between the tax bases of assets and liabilities and their carrying amounts for financial reporting at the reporting date.
- 4.4.5 Deferred tax assets and liabilities are measured at the tax rates that are expected to apply in the year where the asset is realised or the liability is settled, based on tax rates (and tax laws) that have been enacted or substantively enacted at the reporting date.
- 4.4.6 Deferred tax assets and liabilities are offset if such items relate to taxes on income levied by same governing tax laws and the Company has legally enforceable right to set off current tax assets against current tax liabilities.
- 4.4.7 Both current tax and deferred tax relating to items recognised outside the Profit or Loss is recognised either in "Other Comprehensive Income" or directly in "Equity" as the case may be.

4.5 Property, Plant and Equipments (PPE)

4.5.1 PPEs are stated at cost of acquisition or construction (net of GST wherever eligible and applicable) less accumulated depreciation / amortisation and impairment losses if any, except freehold land which is carried at cost. The cost comprises of purchase price, borrowing cost if capitalisation criteria are met and directly attributable cost of bringing the asset to its working condition for the intended use.

Subsequent expenditures are recognised as a separate asset, as appropriate, only when it is probable that future economic benefits associated with the item will flow to the company and the cost of the item can be measured reliably.

Spares which meet the definition of PPE are capitalised from the date when it is available for use. Other expenses on fixed assets, including day-today repair and maintenance expenditure and cost of replacing parts that does not meet the capitalisation criteria are charged to the Statement of Profit and Loss for the period during which such expenses are incurred.

The company identifies the significant parts of plant and equipment separately which are required to be replaced at intervals. Such parts are depreciated separately based on their specific useful lives. The cost of replacement of significant parts are capitalised and the carrying amount of replaced parts are de-recognised. When each major inspection/overhauling is performed, its cost is recognised in the carrying amount of the item of property, plant and equipment as a replacement if the recognition criteria are satisfied. Any remaining carrying amount of the cost of the previous inspection/overhauling (as distinct from physical parts) is de-recognised.

Other expenses on fixed assets, including day-to-day repair and maintenance expenditure and cost of replacing parts that does not meet the capitalisation criteria in accordance with Ind AS 16 are charged to the Statement of Profit and Loss for the period during which such expenses are incurred.

Capital Expenditure on tangible assets for research and development is classified as PPE and is depreciated based on the estimated useful life. Other expenditure incurred for research and development are expensed under the respective heads of accounts in the year in which it is incurred.

4.5.2 The Company follows the useful lives of the significant parts of certain class of PPE on best estimate basis upon technical advice, as detailed below, that are different from the useful lives prescribed under Part C of Schedule II of the Companies Act, 2013:

Asset type	Useful life ranging from
Buildings	3 to 60 years
Plant and Machinery	5 to 25 years
Windmills	5 to 25 years

- 4.5.3 PPE acquired in full or part exchange for another asset are recorded at the fair market value or the net book value of the asset given up, adjusted for any balancing cash transaction. Fair market value is determined either for the assets acquired or asset given up, whichever is more clearly evident.
- 4.5.4 PPEs are eliminated from the financial statements on disposal or when no further benefit is expected from its use and disposal. Gains or losses arising from disposal, measured as the difference between the net disposal proceeds and the carrying amount of such assets, are recognised in the Statement of Profit and Loss. Amount received towards PPE that are impaired and derecognized in the financial statements, are recognized in Statement of Profit and Loss, when the recognition criteria are met.
- 4.5.5 Depreciation is the systematic allocation of the depreciable amount of an asset over its useful life on a straight line method. The depreciable amount for assets is the cost of an asset, or other amount substituted for cost, less 5% being its residual value or any value whichever is less.
- 4.5.6 Depreciation for PPE on additions is calculated on pro-rata basis from the date of such additions. For deletion/disposals, the depreciation is calculated on pro-rata basis up to the date on which such assets have been discarded / sold.
- 4.5.7 The residual values, useful lives and methods of depreciation of property, plant and equipment are reviewed at each reporting date and adjusted prospectively, if appropriate.

Capital Work in progress

- 4.5.8 Capital work in progress includes cost of property, plant and equipment under installation, under development including related expenses and attributable interest as at the reporting date.
- 4.5.9 Advances given towards acquisition / construction of PPE, outstanding as at the reporting date are disclosed as 'Capital Advances' under 'Other Non-Current Assets'.

4.6 Leases

4.6.1 The determination of whether an arrangement is, or contains, a lease is based on the substance of the arrangement at the inception date whether fulfilment of arrangement is dependent on the use of an underlying asset and the arrangement conveys the right to control the use of an identified asset for a period of time in exchange for consideration.

Company as a Lessee

- 4.6.2 The company recognises a right-of-use asset and a lease liability at the lease commencement date. The right-of-use asset is initially measured at cost, which comprises the initial amount of the lease liability adjusted for any lease payments made at or before the commencement date, plus any initial direct costs incurred and an estimate of costs to dismantle and remove the underlying asset or to restore the underlying asset or the site on which it is located, less any lease incentives received.
- 4.6.3 The right-of-use asset is subsequently depreciated using the straight-line method from the commencement date to the earlier of the end of the useful life of the right-of-use asset or the end of the lease term.
- 4.6.4 The estimated useful lives of right-of-use assets are determined on the same basis as those of Property Plant and Equipment. In addition, the right-of-use asset is periodically reduced by impairment losses, if any.
- 4.6.5 The Company presents right-of-use assets that do not meet the definition of investment property in 'Property, Plant and Equipment' and Lease liabilities in 'Financial Liabilities' in the Balance sheet.
- 4.6.6 The Company has opted not to recognise right-of-use assets and lease liabilities for short-term leases that have a lease term of 12 months or less. The company recognises the lease payments associated with these leases as an expense on a straight-line basis over the lease term.

Company as a Lessor

4.6.7 The lease arrangements where the risks and rewards incidental to ownership of an asset substantially vests with the Lessor are recognised as operating lease. Operating lease receipts are recognised in the Statement of Profit and Loss on straight line basis over the lease terms except where the payments are structured to increase in line with the general inflation to compensate for the expected inflationary cost increases. The Company do not have any finance leases arrangements.

4.7 Revenue Recognition

4.7.1 Revenue is recognised to the extent that it is probable that the economic benefits will flow to the Company and the revenue can be reliably measured.

4.7.2 Revenue from Operations

Sale of products

Revenue from product sales is recognised at the fair value of consideration received or receivable upon transfer of significant risks and rewards of ownership of goods which coincides with the delivery of goods. It comprises of invoice value of goods after deducting discounts, volume rebates and applicable taxes on sale including GST. The company provides discounts to customers on achievement of the performance criteria based on agreed terms and conditions. There is no significant financing component with regard to sale of products for the company as per Ind AS 115. The company do not have any non-cash consideration.

Project Revenue recognition

Contract revenue from Project activity on fixed price contracts is recognized when the outcome of the contract is ascertained reliably, contract revenue is recognized at cost of work performed on the contract plus proportionate margin, using percentage of completion method. Percentage of completion is determined based on work certified by the customer.

Power generated from Windmills

Power generated from windmills that are covered under wheeling & banking arrangement with TANGEDCO/BESCOM/PGVCL are consumed at factories and unutilized units are sold to concerned distribution companies. The monetary values of such power generated that are captively consumed are not recognised as revenue for the company.

Power generated from windmills that are covered under power purchase agreement with TANGEDCO /BESCOM/PGVCL are sold to State Electricity Boards at the rate fixed by respective State Electricity Regulatory Commissions and the income is recognised as Sale of surplus power generated from windmills.

Scrap sale

Scrap sale is recognised at the fair value of consideration received or receivable upon transfer of significant risk and rewards.

4.7.3 Other Income

- a. Interest income is recognised using the Effective Interest Rate (EIR) method. EIR is the rate that exactly discounts the estimated future cash payments or receipts over the expected life of the financial instrument or a shorter period where appropriate, the gross carrying amount of the financial asset or to the amortised cost of a financial liability.
- b. Dividend income is recognised when the Company's right to receive dividend is established.
- c. Rental income from lease on investment properties is recognised on a straight line basis over the term of the relevant lease.
- d. Value of Carbon credits are recognised when the Company's right to receive the same is established.

4.8 Employee Benefits

- 4.8.1 Short-term employee benefits viz., Salaries and Wages are recognized as an expense at the undiscounted amount in the Statement of Profit and Loss for the year in which the related service is rendered.
- 4.8.2 Defined Contribution Plan viz., Contributions to Provident Fund and Superannuation Fund are recognized as an expense in the Statement of Profit and Loss for the year in which the employees have rendered services.
- 4.8.3 The Company contributes monthly to Employees' Provident Fund & Employees' Pension Fund administered by the Employees' Provident Fund Organisation, Government of India, at 12% of employee's basic salary. The Company has no further obligations.
- 4.8.4 The Company also contributes for superannuation a sum equivalent to 15% of the eligible officer's annual basic salary. The company is remitting contribution for superannuation subject to maximum of ₹ 1.5 Lakhs per annum to Ramco Industries Limited Officer's Superannuation Fund administered by trustees and managed by LIC of India. There are no further obligations in respect of the above contribution plan.
- 4.8.5 The Company has its own Defined Benefit Plan viz., an approved Gratuity Fund. It is in the form of lump sum payments to vested employees on resignation, retirement, death while in employment or on termination of employment, for an amount equivalent to 15 days basic salary for each completed year of service. Vesting occurs upon completion of five years of continuous service. The Company makes annual contributions to "Ramco Industries Limited Employees' Gratuity Fund" administered by trustees and managed by LIC of India, based on the Actuarial Valuation by an independent external Actuary as at the Balance Sheet date using Projected Unit Credit method. The Company presents the entire compensated absences as 'Short-term provisions' since employee has an unconditional right to avail the leave at any time during the year.

- 4.8.6 The Company provides for expenses towards compensated absences provided to its employees. The expense is recognized at the present value of the amount payable determined based on an independent external actuarial valuation as at the Balance Sheet date, using Projected Unit Credit method.
- 4.8.7 Remeasurement of net defined benefit asset / liability comprising of actuarial gains or losses arising from experience adjustments and changes in actuarial assumptions are charged / credited to other comprehensive income in the period in which they arise and immediately transferred to retained earnings. Other costs are accounted in the Statement of Profit and Loss.

Employee Stock options

- 4.8.8 The employees of the Company are entitled for grant of stock options based on the eligibility criteria set out in ESOS 2021, as determined by Nomination & Remuneration committee (NRC). The fair value of the equity settled stock options granted to employees are measured by an independent valuer using Black-Scholes Model.
- 4.8.9 The fair value determined at the grant date of the option is expensed on a straight-line basis in the Statement of Profit and Loss as 'Employee Benefits Expense', over the vesting period of the option, based on the Company's estimate of stock options that will eventually vest, with a corresponding increase in equity.
- 4.8.10 At the end of each reporting period, the Company revises its estimate of the number of equity instruments expected to vest. The impact of the revision of the original estimates, if any, is recognised in Statement of Profit and Loss such that the cumulative expense reflects the revised estimate, with a corresponding adjustment to the Employee Stock Options Reserve.
- 4.8.11 When the options are exercised, the Company issues fresh issue of equity shares upon receipt of exercise price from the employees. The proceeds received are allocated to share capital upto the face value of shares issued, with any excess being accounted as Securities Premium in the Balance Sheet.
- 4.8.12 In case of forfeiture/lapse of stock option, which is not vested, then to such extent, expenses shall be reversed in Statement of Profit and Loss and if expires unexercised, the related balance standing to the credit of the Employee Stock Options Reserve Account is transferred within other equity.

4.9 Government Grants

- 4.9.1 This being in the nature of Government grants, which are recognised at fair value when the Company's right to receive the same is established with reasonable assurance.
- 4.9.2 In case of revenue related grant, the income is recognised on a systematic basis over the period for which it is intended to compensate an expense and is disclosed under "Other operating revenue" or netted off against corresponding expenses wherever appropriate. Receivables of such grants are shown under "Other Financial Assets".
- 4.9.3 Export benefits are accounted for in the year of exports based on eligibility and when there is no uncertainty in receiving the same. Receivables of such benefits are shown under "Other Financial Assets".

4.10 Foreign currency transactions

- 4.10.1 The financial statements are presented in Indian Rupees, which is also the Company's functional currency.
- 4.10.2 All transactions in foreign currency are recorded on initial recognition at their functional currency exchange rates prevailing on that date.
- 4.10.3 Monetary assets and liabilities in foreign currencies outstanding at the reporting date are translated to the functional currency at the exchange rates prevailing on the reporting date and the resultant gains or losses are recognised during the year in the Statement of Profit and Loss.
- 4.10.4 Non-monetary items which are carried at historical cost denominated at functional currency are reported using the exchange rates at the date of transaction.

Foreign Branch Operations

Income and expenditure transactions are translated to functional currency using monthly moving average exchange rate.

Monetary assets and liabilities of foreign branch as at the reporting date are translated to the functional currency at the exchange rates prevailing on the reporting date and the resultant gains or losses are recognised during the year in the Statement of Profit and Loss.

Non-monetary items of foreign branch are carried at historical cost denominated at functional currency and are reported using the exchange rates at the transaction date.

4.11 Borrowing Costs

4.11.1 Borrowing cost include interest computed using Effective Interest Rate method, amortisation of ancillary costs incurred and exchange differences arising from foreign currency borrowings to the extent they are regarded as an adjustment to the interest cost.

4.11.2 Borrowing costs that are directly attributable to the acquisition, construction, production of a qualifying asset are capitalised as part of the cost of that asset which takes substantial period of time to get ready for its intended use. The Company determines the amount of borrowing cost eligible for capitalisation by applying capitalisation rate to the expenditure incurred on such cost. The capitalisation rate is determined based on the weighted average rate of borrowing cost applicable to the general borrowings of the Company which are outstanding during the period, other than borrowings made specifically towards purchase of the qualifying asset. To the extent that funds are borrowed specifically for the purpose of obtaining a qualifying asset, the amount of borrowing cost eligible for capitalisation on that asset is determined as the actual borrowing costs incurred on that borrowing during the period less any income on the temporary investment of those borrowings. The amount of borrowing cost that the Company capitalises does not exceed the amount of borrowing cost incurred during that period. All other borrowings cost is expensed in the period in which they occur.

4.12 Earnings per Share

- 4.12.1 Net Profit / (Loss) after tax attributable to equity shareholders is divided by the weighted average number of equity shares including un-allotted bonus shares outstanding if any, during the year.
- 4.12.2 Diluted Earnings per share is calculated by dividing the profit/(loss) attributable to equity shareholders by the weighted average number of equity shares including un-allotted bonus shares outstanding during the year and potential equity shares arising out of employee stock options.
- 4.12.3 Where an item of income or expense which is otherwise required to be recognised in the Statement of Profit and Loss is debited or credited to Equity, the amount in respect thereof is suitably adjusted in Net profit for the purpose of computing Earnings per share.
- 4.12.4 The company do not have any potential equity shares.

4.13 Impairment of Non-Financial Assets

- 4.13.1 The carrying values of assets include property, plant and equipment, investment properties, cash generating units and intangible assets are reviewed for impairment at each Balance Sheet date, if there is any indication of impairment based on internal and external factors.
- 4.13.2 Non-financial assets are treated as impaired when the carrying amount of such asset exceeds its recoverable value. After recognition of impairment loss, the depreciation for the said assets is provided for remaining useful life based on the revised carrying amount, less its residual value if any, on straight line basis.
- 4.13.3 An impairment loss is charged to the Statement of Profit and Loss in the year in which an asset is identified as impaired.
- 4.13.4 An impairment loss is reversed when there is an indication that the impairment loss may no longer exist or may have decreased.

4.14 Provisions, Contingent Liabilities and Contingent Assets

- 4.14.1 Provisions involving substantial degree of estimation in measurement are recognised when there is a present obligation as a result of past events and it is probable that there will be an outflow of resources embodying economic benefits in respect of which a reliable estimate can be made.
- 4.14.2 Provisions are discounted if the effect of the time value of money is material, using pre-tax rates that reflects the risks specific to the liability. When discounting is used, an increase in the provisions due to the passage of time is recognised as finance cost. These provisions are reviewed at each Balance Sheet date and adjusted to reflect the current best estimates.
- 4.14.3 Insurance claims are accounted on the basis of claims admitted or expected to be admitted and to the extent that the amount recoverable can be measured reliably and it is reasonable to expect ultimate collection. Any subsequent change in the recoverability is provided for. Contingent Assets are not recognised.
- 4.14.4 Contingent liability is a possible obligation that may arise from past events and its existence will be confirmed only by occurrence or non-occurrence of one or more uncertain future events not wholly within the control of the Company or it is not probable that an outflow of resources embodying economic benefits will be required to settle the obligation and the same are not recognised but disclosed in the financial statements.

4.15 Intangible Assets

- 4.15.1 The costs of computer software acquired and its subsequent improvements are capitalised. Internally generated software is not capitalized and the expenditure is recognized in the Statement of Profit and Loss in the year in which the expenditure is incurred.
- 4.15.2 Intangible Assets are amortised over their estimated useful life on straight line method. The estimated useful lives of intangible assets are assessed by the internal technical team. Its accounting classification is given below:

Nature of Intangible assets	Estimated useful life	Amortisation of Intangible assets	Accounting classification
Computer software	3 - 6 years	Computer software	Depreciation & Amortisation

4.15.3 The intangible assets that are under development phase are carried at cost including related expenses and attributable interest, and are recognised as Intangible assets under development.

4.15.4 The residual values, useful lives and methods of depreciation of intangible asset are reviewed at each reporting date and adjusted prospectively, if appropriate.

4.16 Investment Properties

- 4.16.1 An investment in land or buildings both furnished and unfurnished, which are held for earning rentals or capital appreciation or both rather than for use in the production or supply of goods or services or for administrative purposes or sale in the ordinary course of business, are classified as investment properties.
- 4.16.2 Investment properties are stated at cost, net of accumulated depreciation and impairment loss, if any except freehold land which is carried at cost.
- 4.16.3 The company identifies the significant parts of investment properties separately which are required to be replaced at intervals. Such parts are depreciated separately based on their specific useful lives determined on best estimate basis upon technical advice. The cost of replacement of significant parts are capitalised and the carrying amount of replaced parts are de-recognised. Other expenses including day-to-day repair and maintenance expenditure and cost of replacing parts that does not meet the capitalisation criteria, are charged to the Statement of Profit and Loss for the period during which such expenses are incurred.

4.16.4 Depreciation on investment properties are calculated on straight-line method based on useful life of the significant components.

Asset type	Useful life ranging from
Buildings under Investment properties	30 to 60 years

- 4.16.5 Investment properties are eliminated from the financial statements on disposal or when no further benefit is expected from its use and disposal. Gains or losses arising from disposal, measured as the difference between the net disposal proceeds and the carrying amount of such investment properties, are recognised in the Statement of Profit and Loss. Amount received towards investment properties that are impaired and derecognized in the financial statements, are recognized in Statement of Profit and Loss, when the recognition criteria are met.
- 4.16.6 The residual values, useful lives and methods of depreciation of investment properties are reviewed at each reporting date and adjusted prospectively, if appropriate.

4.17 Operating Segments

Operating segment has been identified on the basis of nature of products and reported in a manner consistent with the internal reporting provided to Chief Operating Decision Maker.

The Company has three operating/reportable segments viz. building products, textile and wind power generation.

The inter-segment transfers of units of power from windmills are recognized at the applicable tariff rates of the electricity boards for the purpose of segment reporting as per the relevant accounting standard.

Costs are allocated to the respective segment based upon the actual incidence of respective cost. Unallocated items include general other income and expenses which are not allocated to any business segment.

4.18 Financial Instruments

- 4.18.1 A financial instrument is any contract that gives rise to a financial asset of one entity and a financial liability or equity instrument of another entity.
- 4.18.2 Financial assets and liabilities are offset and the net amount is presented in the Balance sheet when and only when the Company has a legal right to offset the recognised amounts and intends either to settle on a net basis or to realise the assets and settle the liabilities simultaneously.
- 4.18.3 The Company initially determines the classification of financial assets and liabilities. After initial recognition, no re-classification is made for financial assets which are categorised as equity instruments at FVTOCI and financial assets / liabilities that are specifically designated as FVTPL. However, other financial assets are re-classifiable when there is a change in the business model of the Company. When the Company reclassifies the financial assets, such reclassifications are done prospectively from the first day of the immediately next reporting period. The Company does not restate any previously recognised gains, losses including impairment gains or losses or interest.

Financial Assets

- 4.18.4 Financial assets comprises of investments in equity and mutual funds, trade receivables, cash and cash equivalents and other financial assets.
- 4.18.5 Investment in equity instrument and mutual funds are recognised based on the date of contract note where the transaction is entered through stock exchanges and based on date of allotment in respect of others.
- 4.18.6 Depending on the business model (i.e) nature of transactions for managing those financial assets and its contractual cash flow characteristics, the financial assets are initially measured at fair value and subsequently measured and classified at:
 - a) Amortised cost; or
 - b) Fair value through other comprehensive income (FVTOCI); or
 - c) Fair value through profit or loss (FVTPL)

Amortised cost represents carrying amount on initial recognition at fair value plus or minus transaction cost.

4.18.7 Financial assets are measured at FVTPL except for those financial assets whose contractual terms give rise to cash flows on specified dates that represents solely payments of principal and interest thereon, are measured as detailed below depending on the business model:

Classification	Business Model
Amortised cost	The objective of the Company is to hold and collect the contractual cash flows till maturity. In other words, the Company do not intend to sell the instrument before its contractual maturity to realise its fair value changes.
FVTOCI	The objective of the Company is to collect its contractual cash flows and selling financial assets.

Investment in equity of subsidiary and associates are carried at cost (i.e) previous GAAP carrying amount as the date of transition to Ind AS. The Company has exercised an irrevocable option at time of initial recognition to measure the changes in fair value of other equity investments at FVTOCI. Accordingly, the Company classifies its financial assets for measurement as below:

Classification	Name of Financial Assets
Amortised cost	Trade receivables, Loans and advances to subsidiary company, employees and related parties, deposits, IPA receivable, interest receivable, unbilled revenue and other advances recoverable in cash or kind.
FVTOCI	Equity investments in companies other than Subsidiary & Associate as an option exercised at the time of initial recognition.
FVTPL	Investments in mutual funds, forward exchange contracts.

- 4.18.8 Financial assets are derecognised (i.e) removed from the financial statements, when its contractual rights to the cash flows expire or upon transfer of the said assets. The Company also derecognises when it has an obligation to adjust the cash flows arising from the financial asset with third party and either upon transfer of:
 - a. significant risk and rewards of the financial asset, or
 - b. control of the financial asset

However, the Company continue to recognise the transferred financial asset and its associated liability to the extent of its continuing involvement, which are measured on the basis of retainment of its rights and obligations of financial asset. The Company has applied the de-recognition requirements prospectively.

- 4.18.9 Upon derecognition of its financial asset or part thereof, the difference between the carrying amount measured at the date of recognition and the consideration received including any new asset obtained less any new liability assumed shall be recognised in the Statement of Profit and Loss.
- 4.18.10 For impairment purposes, significant financial assets are tested on individual basis at each reporting date. Other financial assets are assessed collectively in groups that share similar credit risk characteristics. Accordingly, the impairment testing is done retrospectively on the following basis:

Name of Financial asset	Impairment testing methodology
Trade receivables	Expected Credit Loss model (ECL) is applied. The ECL over lifetime of the assets are estimated by using a provision matrix which is based on historical loss rates reflecting current conditions and forecasts of future economic conditions which are grouped on the basis of similar credit characteristics such as nature of industry, customer segment, past due status and other factors that are relevant to estimate the expected cash loss from these assets.
Other Financial assets	When the credit risk has not increased significantly, 12 month ECL is used to provide for impairment loss. When there is significant change in credit risk since initial recognition, the impairment is measured based on probability of default over the life time. If, in a subsequent period, credit quality of the instrument improves such that there is no longer a significant increase in credit risk since initial recognition, then the entity reverts to recognising impairment loss allowance based on 12 month ECL.

Financial Liabilities

- 4.18.11 Financial liabilities comprises of Borrowings from Banks, Trade payables, Derivative financial instruments, Financial guarantee obligation and other financial liabilities.
- 4.18.12 The Company measures its financial liabilities as below:

Measurement basis	Name of Financial liabilities
Amortised cost	Borrowings, Debentures, Trade payables, Interest accrued, Unclaimed / Disputed dividends, Security deposits and other financial liabilities not for trading,
FVTPL	Foreign exchange Forward contracts being derivative contracts do not qualify for hedge accounting under Ind AS 109 and other financial liabilities held for trading.

- 4.18.13 Financial guarantee contracts issued by the company are those contracts that require a payment to be made to reimburse the holder for a loss it incurs because the specified debtor fails to make a payment when due in accordance with the terms of a debt instrument. Transaction cost of financial guarantee contracts that are directly attributable to the issuance of the guarantee are recognised initially as a liability at fair value. Subsequently, the liability is measured at the higher of the amount of loss allowance determined as per impairment requirements of Ind AS 109 and the amount recognised less cumulative amortization.
- 4.18.14 Financial liabilities are derecognised when and only when it is extinguished (i.e) when the obligation specified in the contract is discharged or cancelled or expired.
- 4.18.15 Upon derecognition of its financial liabilities or part thereof, the difference between the carrying amount of a financial liability that has been extinguished or transferred to another party and the consideration paid including any non-cash assets transferred or liabilities assumed is recognised in the Statement of Profit and Loss.

4.19 Fair value measurement

- 4.19.1 Fair value is the price that would be received to sell an asset or paid to transfer a liability in an orderly transaction between market participants at the measurement date.
- 4.19.2 The fair value of an asset or a liability is measured using the assumptions that the market participants would use when pricing the asset or liability, assuming that the market participants act in the economic best interest.
- 4.19.3 All assets and liabilities for which fair value is measured are disclosed in the financial statements are categorised within fair value hierarchy based on the lowest level input that is significant to the fair value measurement as a whole. The fair value hierarchy is described as below:
 - Level 1: Unadjusted quoted prices in active markets for identical assets or liabilities.
 - Level 2: Valuation techniques for which the lowest level inputs that are significant to the fair value measurement are directly or indirectly observable.
 - Level 3: Valuation techniques for which the lowest level inputs that are significant to the fair value measurement are unobservable.
- 4.19.4 For assets and liabilities that are recognised in the Balance sheet on a recurring basis, the company determines whether transfers have occurred between levels in the hierarchy by reassessing categorisation at the end of each reporting period (i.e) based on the lowest level input that is significant to the fair value measurement as a whole.

- 4.19.5 For the purpose of fair value disclosures, the company has determined the classes of assets and liabilities based on the nature, characteristics and risks of the assets or liabilities and the level of the fair value hierarchy as explained above.
- 4.19.6 The basis for fair value determination for measurement and / or disclosure purposes is detailed below:

Investments in Equity / Mutual Funds

The fair value is determined by reference to their quoted prices at the reporting date. In the absence of the quoted price, the fair value of the equity is measured using valuation techniques.

Trade and other receivables

The fair value is estimated as the present value of the future cash flows, discounted at the market rate of interest at the reporting date. However, the fair value generally approximates the carrying amount due to the short term nature of such assets.

Forward exchange contracts

The fair value of forward exchange contracts is based on the quoted price if available; otherwise it is estimated by discounting the difference between contractual forward price and current forward price for the residual maturity of the contract using government bond rates.

Non-derivative financial liabilities

The fair value of non-derivative financial liabilities viz, soft loan from government, deferred sales tax liability, borrowings are determined for disclosure purposes calculated based on the present value of future principal and interest cash flows, discounted at the market rate of interest at the reporting date.

Financial guarantee obligation

The fair value of financial guarantee obligation with reference to loan availed by subsidiary/associates is determined on the basis of estimated cost involved in securing equivalent size of the guarantees from bank.

Investment Properties

The fair value is determined for disclosure purposes based on evaluation performed by an external technical team measured using the technique of quoted prices for similar assets in the active markets and further moderated by market corroborated inputs.

5. SIGNIFICANT ESTIMATES AND JUDGEMENTS

The preparation of the financial statements requires management to make judgements, estimates and assumptions that affect the reported amounts of revenues, expenses, assets and liabilities and the accompanying disclosures, and the disclosure of contingent liabilities. Actual results could vary from these estimates. The estimates and underlying assumptions are reviewed on an on-going basis. Revisions to accounting estimates are recognised in the period in which the estimate is revised if the revision effects only that period or in the period of the revision or future periods, if the revision affects both current and future years.

Accordingly, the management has applied the following estimates / assumptions / judgements in preparation and presentation of financial statements:

Property, Plant and Equipment, Intangible Assets and Investment Properties

The residual values and estimated useful life of PPEs, Intangible Assets and Investment Properties are assessed by technical team duly reviewed by the management at each reporting date. Wherever the management believes that the assigned useful life and residual value are appropriate, such recommendations are accepted and adopted for computation of depreciation/ amortisation. Also, management judgement is exercised for classifying the asset as investment properties or vice versa.

Revenue Recognition

Significant management judgement is exercised in determining the transaction price and discounts to customer which is based on market factors namely demand and supply. The Company offers credit period to customers for which there is no financing component.

Current Taxes

Calculations of income taxes for the current period are done based on applicable tax laws and management's judgement by evaluating positions taken in tax returns and interpretations of relevant provisions of law.

Deferred Tax Asset (Including MAT Credit Entitlement)

Significant management judgement is exercised by reviewing the deferred tax assets at each reporting date to determine the amount of deferred tax assets that can be retained / recognised, based upon the likely timing and the level of future taxable profits together with future tax planning strategies.

Contingent Liabilities

Management judgement is exercised for estimating the possible outflow of resources, if any, in respect of contingencies / claims / litigations against the Company as it is not possible to predict the outcome of pending matters with accuracy.

Impairment of Trade receivables

The impairment for financial assets are done based on assumptions about risk of default and expected loss rates. The assumptions, selection of inputs for calculation of impairment are based on management judgement considering the past history, market conditions and forward looking estimates at the end of each reporting date.

Impairment of Non-financial assets (PPE/Intangible Assets/Investment Properties)

The impairment of non-financial assets is determined based on estimation of recoverable amount of such assets. The assumptions used in computing the recoverable amount are based on management judgement considering the timing of future cash flows, discount rates and the risks specific to the asset.

Provisions

The timing of recognition requires application of judgement to existing facts and circumstances that may be subject to change. The litigations and claims to which the company is exposed are assessed by the management and in certain cases with the support of external experts. The amounts are determined by discounting the expected future cash flows at a pre-tax rate that reflects the current market assessments of the time value of money and the risks specific to the liability.

Defined Benefit Plans and Other long term benefits

The cost of the defined benefit plan and other long term benefits, and the present value of such obligation are determined by the independent actuarial valuer. Management believes that the assumptions used by the actuary in determination of the discount rate, future salary increases, mortality rates and attrition rates are reasonable. Due to the complexities involved in the valuation and its long term nature, this obligation is highly sensitive to changes in these assumptions.

Employee Stock Options

Significant management judgement is exercised in determination of the most appropriate valuation model, most appropriate inputs to the valuation model including the expected life of the share option, volatility, dividend yield, risk free rate and the number of options that are expected to vest as at the reporting date. Management believes that the assumptions used by the valuer are reasonable.

Fair value measurement of financial instruments

When the fair values of financial assets and financial liabilities could not be measured based on quoted prices in active markets, management uses valuation techniques including the Discounted Cash Flow (DCF) model, to determine its fair value the inputs to these models are taken from observable markets where possible, but where this is not feasible, a degree of judgement is exercised in establishing fair values. Judgements include considerations of inputs such as liquidity risk, credit risk and volatility.

Impairment of Investments in Subsidiaries /Associates

Significant management judgement is exercised in determining whether the investment in subsidiaries / associates are impaired or not is on the basis of its nature of long term strategic investments and business projections.

Interests in other entities

Significant management judgement is exercised in determining the interests in other entities. The management believes that wherever there is significant influence over certain companies belong to its group, such companies are treated as Associate companies even though it holds less than 20% of the voting rights.

			GROSS BLOCK	BLOCK		DE	EPRECIATION AN	DEPRECIATION AND AMORTISATION	N	NET BLOCK	ILOCK
Particulars	VEAD	As At 01_ADB_2022	Additions	Withdrawals/	As At 21_MAD_2022	As At 01_ADB_2022	For the year	Withdrawals/	As At	As At	As At 01-ADB-2022
	2022-23	2,289.43	21.93	-	2.311.36			-		2,311.36	2,289.43
Land - Freehold	2021-22	2,259.10	33.04	2.71	2,289.43	1	I	1	I	2,289.43	2,259.10
	2022-23	1,590.18	1	1	1,590.18	256.42	21.67	1	278.09	1,312.09	1,333.76
Land - Lease Hold	2021-22	1,583.89	I	(6.29)	1 ,590.18	232.35	21.67	(2.40)	256.42	1,333.76	1,351.54
	2022-23	18,845.64	1,080.43	1	19,926.07	6,917.37	475.33	1.32	7,391.38	12,534.69	11,928.27
BUILDINGS	2021-22	17,844.30	809.14	(192.20)	18,845.64	6,282.24	447.35	(187.78)	6,917.37	11,928.27	11,562.06
00	2022-23	20.68	1	1	20.68	19.65	1	1	19.65	1.03	1.03
kailway sidings	2021-22	20.68	1	1	20.68	19.65	I	1	19.65	1.03	1.03
	2022-23	59,876.54	5,124.55	1,155.46	63,845.63	29,935.15	1,778.34	875.22	30,838.27	33,007.36	29,941.39
PLANT & MACHINERY	2021-22	54,509.65	5,947.02	580.13	59,876.54	28,764.39	1,613.26	442.50	29,935.15	29,941.39	25,745.26
ELECTRICAL	2022-23	9,588.16	978.46	237.47	10,329.15	6,082.59	654.86	218.08	6,519.37	3,809.78	3,505.57
MACHINERY	2021-22	8,684.23	1,016.01	112.08	9,588.16	5,590.61	586.68	94.70	6,082.59	3,505.57	3,093.62
	2022-23	338.12	4.02	37.75	304.39	236.95	24.32	32.70	228.57	75.82	101.17
FURNITURE	2021-22	325.40	12.98	0.26	338.12	210.55	26.65	0.25	236.95	101.17	114.85
	2022-23	229.13	49.17	1.15	277.15	117.25	32.29	1.10	148.44	128.71	111.88
UFFICE EQUIPIMENTS	2021-22	169.15	64.60	4.62	229.13	97.72	23.84	4.31	117.25	111.88	71.43
	2022-23	442.85	41.92	78.05	406.72	301.51	28.49	73.69	256.31	150.41	141.34
VEMICLES	2021-22	436.32	56.21	49.68	442.85	317.89	25.38	41.76	301.51	141.34	118.43
TOTAL TANGIBLE	2022-23	93,220.73	7,300.48	1,509.88	99,011.33	43,866.89	3,015.30	1,202.11	45,680.08	53,331.25	49,353.84
ASSETS	2021-22	85.832.72	7.939.00	550.99	93.220.73	41,515.40	2.744.83	393.34	43.866.89	49,353.84	44,317.32

5 The carrying mount of movable fixed assets of the company have been hypothecated by the way of pari pass differ charge as security for Long Term Borrowings. $\hat{\boldsymbol{z}}$

(c)

6B INTANGIBLE ASSETS

COMPUTER	2022-23	2022-23 1,438.30	11.56	1	1,449.86	1,449.86 1,039.65	132.91	1	1,172.56	277.30	398.65
SOFTWARE	2021-22	1,218.49	219.81	-	1 ,438.30	853.56	186.09	'	1,039.65	398.65	364.93
TOTAL INTANGIBLE	2022-23	2022-23 1,438.30	11.56	1	1,449.86	1,449.86 1,039.65	132.91	1	1,172.56	277.3	398.65
ASSETS	2021-22	2021-22 1,218.49	219.81		1,438.30	853.56	186.09	'	1,039.65	398.65	364.93
Notos: The Commany has not revalued its Intennible Accet	tul ati ponlever +	tangihlo Accot cinc	cierce the Comment has admitted cost model as its accountion nation to an antise class of Internetial Accot in accordance with Ind AC 20	taciadontadicaet	modol as its acc	tot volice petitorio	a cutiro clace of	torachic Accet	in conclored di	00 30 Pal 4	

Notes: The Company has not revalued its intangible Asset since the Company has adopted cost model as its accounting policy to an entire class of Intangible Asset in accordance with Ind AS 38.

6C CAPITAL WORK-IN-PROGRESS

2022-23 1	,735.20	6,694.06	7,300.48	1,128.78		1			1,128.78	1,735.20
∞	,408.26	6,265.94	7,939.00	1,735.20	1	I	'	1	1,735.20	3,408.26

Notes: Refer Note No. 50 (b) for information relating to Ageing Schedule.

6D DEDUCTIONS / ADJUSTMENTS IN GROSS BLOCK OF PPE COMPRISES OF:

₹ In Lakhs

		2022-23			2021-22	
Particulars	Sale of Asset	Other Adjustment	Total	Sale of Asset	Other Adjustment	Total
LAND - FREEHOLD	-	-	-	-	2.71	2.71
LAND - LEASE HOLD	-	-	-	-	(6.29)	(6.29)
BUILDINGS	-	-	-	-	(192.20)	(192.20)
PLANT & MACHINERY	990.79	164.67	1,155.46	541.89	38.24	580.13
ELECTRICAL MACHINERY	259.22	(21.75)	237.47	92.77	19.31	112.08
FURNITURE	44.57	(6.82)	37.75	0.26	-	0.26
OFFICE EQUIPMENTS	1.21	(0.06)	1.15	4.62	-	4.62
VEHICLES	78.05	-	78.05	49.68	-	49.68
TOTAL TANGIBLE ASSETS	1,373.84	136.04	1,509.88	689.22	(138.23)	550.99

Note: Other Adjustments represent asets that were damaged / discarded and derecognised from financial statements since no future benefits is expected from its use or disposal.

7. INVESTMENT PROPERTY

GROSS BLOCK DEPRECIATION AND AMORTISATION NET BLOCK Particulars As At Withdrawals/ As At As At For the year Withdrawals/ As At As At As At Additions YEAR 01-APR-2022 31-MAR-2023 01-APR-2022 2022-23 31-MAR-2023 31-MAR-2023 01-APR-2022 Adjustments Adjustments 2022-23 2.71 2.71 2.71 2.71 LAND - FREEHOLD 2021-22 -2.71 -2.71 ----2.71 2022-23 LAND - LEASE 2 . -. 2 HOLD 2021-22 6.29 6.29 2.40 2.40 -3.89 --30.50 2022-23 84.84 84.84 29.18 1.32 54.34 55.66 . . BUILDINGS 277.04 2021-22 18.04 210.24 84.84 216.96 1.32 189.10 29.18 55.66 60.08 2022-23 87.55 87.55 29.18 1.32 30.50 57.05 58.37 TOTAL TANGIBLE ASSETS 2021-22 283.33 20.75 216.53 87.55 219.36 1.32 191.50 29.18 58.37 63.97

a. The Company measured all of its Investment Property at Cost in accordance with Ind AS 40.

b. The Company has no restrictions on the disposal of its investment properties and no contractual obligations to purchase, construct or develop investment properties or for repairs, maintenance and enhancements.

c. The fair valuation of the investment properties are valued by Registed Valuer, measured using the technique of quoted prices for similar assets in the active markets or recent price of similar properties in less active markets and adjusted to reflect those differences. All resulting fair value estimates for investment properties as given below are included in Level 2.

Information regarding income and expenditure of Investment property

₹ In Lakhs

	As at 31.03.2023 ₹ In Lakhs	As at 31.03.2022 ₹ In Lakhs
Rental Income from Investment Properties	19.10	38.06
Direct Operating Expenses	0.82	9.63
Profit arising from Investment Properties before Depreciation and indirect expenses	18.28	28.43
Less: Depreciation	1.32	1.32
Profit arising from Investment Properties	16.96	27.11
Fair Value of Investment property	2817.54	2,817.54

		Face	As at 31.	03.2023	As at 31.	03.2022
	Name of the Company	value per Share ₹	Number	Amount	Number	Amount
Α.	Quoted Investment - Fully paid Equity shares					
	The Ramco Cements Limited	1	5,04,75,795	15,838.87	5,04,75,795	15,838.8
	Rajapalayam Mills Limited	10	1,59,200	242.96	1,48,587	182.5
	Ramco Systems Limited	10	71,09,711	17,716.19	54,67,376	13,216.1
	Sub-Total (A)			33,798.02		29,237.63
	Unquoted Investment - Fully paid Equity shares Associate Companies					
	Ramco Industrial and Technology Services Ltd	10	50,000	5.00	50,000	5.0
	Madurai Trans carrier Ltd	1	3,09,00,000	309.00	3,09,00,000	309.0
	Lynks Logistics Limited	1	38,03,78,615	3,803.79	38,03,78,615	3,803.7
	Sub-Total			4,117.79		4,117.7
	Subsidiaries					
	Sudharsanam Investments Limited	10	42,50,000	425.00	42,50,000	425.0
	Sri Ramco Lanka (Private) Ltd, Srilanka	SLR 10	2,30,00,000	1,365.32	2,30,00,000	1,365.3
	Sri Ramco roofings Lanka (Private) Ltd, Srilanka	SLR 10	12,90,000	54.27	12,90,000	54.2
	Sub-Total			1,844.59		1,844.5
	Sub-Total (B)			5,962.38		5,962.3
	Total Investments in Subsidiaries and Associates C= (A+B)			39,760.40		35,200.0
	Aggregate Market Value of Quoted Investments			3,96,401.80		4,03,466.1
В.	Other Investment					
	Quoted Investment - Fully paid Equity shares (designated at FV	TOCI)				
	Indian Bank	10	1,391	4.01	1,391	2.1
	HDFC Limited	2	-	-	1,79,200	4,283.6
	HDFC Bank Limited	1	11,000	177.05	11,000	161.7
	Sub-Total (A)			181.06		4,447.4
	Investments in Mutual Funds (measured at FVTPL)					
	HDFC Mutual Fund	10	2,40,419	33.21	2,40,419	33.5
	Sub-Total (B)			33.21		33.5
	Total of Quoted Investments (A + B)			214.27		4,480.9
	Aggregate Market Value of Quoted Investments			214.27		4,480.9
C.	Other Unquoted Non-Current Investments, Non-Trade					
	Ramco Industries Employees Co-op Stores Limited		2,500	0.02	2,500	0.0
	Sub-Total (C) Total of Unquoted Investment			0.02		0.0
	Total Other Investments (A+B+C)			214.29		4,481.0

a. The Company has accounted for investments in Subsidiaries and Associates at Cost. Refer Note Nos. 43 (a) and 43 (b) for information on principal place of business / country of incorporation and company's interest / percentage of shareholding in the above subsidiaries and associates.

b. The carrying amount of Investment in Associates is tested for impairment in accordance with Ind AS 36. These investments are strategic and longterm in nature. Impairment testing is carried out for listed securities based on fair market value as per the stock exchange. However, in case of unlisted securities, impairment testing is carried out based on the recent trade transactions with third parties or DCF method or valuation report by an independent valuer provided by the investee, wherever applicable. Accordingly, no impairment is considered necessary as at the reporting date, except for a reduction in the investments by virtue of share of loss in associates in accordance with respective / applicable accounting standards.

c. During the year, the company has been allotted 10613 equity shares of Rajapalayam Mills Ltd under rights issue entitlement for ₹60.39 lakhs.

d. During the year, the company has been allotted 1642335 equity shares of Ramco Systems Limited under rights issue entitlement for ₹4,500.00 lakhs.

e. During the year, the company has sold 179200 equity shares of HDFC Limited for ₹ 4,808.46 lakhs.



	As at 31.03.2023 ₹ In Lakhs	As at 31.03.2022 ₹ In Lakhs
LOANS AND OTHER FINANCIAL ASSETS [Non Current]		
Loan given to related parties	1,175.73	1,234.23
Security deposit with Electricity Board	865.85	762.92
	2,041.58	1,997.15

a. The Company has not granted any loan or advance in the nature of loan to promoters, directors, KMPs and other related parties that are repayable on demand or without specifying any terms or period of repayment.

b. Loan given to related party represents loan given to our wholly owned subsidiary company, M/s.Sudharsanam Investments
 Ltd - ₹ 175.73 lakhs [PY: ₹ 234.23 lakhs] and to our Associate company, M/s. Lynks Logistics Limited - ₹ 1000.00 lakhs
 [PY: ₹ 1000.00 lakhs] [Refer Note No.: 45 (b) (7)].

10 OTHER NON CURRENT ASSETS

Unsecured and considered good		
Capital Advances	185.30	590.55
Advances to Others	0.80	0.80
	186.10	591.35

Capital Advances includes Advance paid for purchase of Land from related party of ₹ 105.42 lakhs [PY: NIL] [Refer Note No.: 45 (b) (4)]

11 INVENTORIES

9

Raw materials	39,414.24	21,252.85
Raw Materials in Transit	1,951.47	1,706.39
Work-in-progress	4,584.80	5,683.35
Finished goods	8,346.46	6,915.63
Stores and spares	1,255.38	1,175.72
Asset held for Sale	95.92	18.24
	55,648.27	36,752.18

a. Inventories are valued as per company's accounting policy. [Note No. 4.1 of Significant Accounting Policies]

b. The total carrying cost of inventories as at the reporting date has been hypothecated as security for Short term Borrowings.

c. During current year, some of the PPE with book value of ₹ 127.08 [PY: ₹ 31.89 lakhs] are impaired and the loss of impairment of ₹ 48.21 [PY: ₹ 14.63 lakhs] is accounted.

d. The Average Inventory Holding period stood at 131 days for the year ended 31.03.2023 (PY: 111 days) [Refer Note No.: 51]

		As at 31.03.2023 ₹ In Lakhs	As at 31.03.2022 ₹ In Lakhs
12	TRADE RECEIVABLES [Current]		
	Trade receivables, considered good - Unsecured	5,604.97	8,733.48
	Trade receivables, which have significant increase in Credit Risk	602.47	548.56
	Trade receivables, provision for Credit Risk	(602.47)	(548.56)
	Trade receivables, considered good -Unsecured - Related Parties	476.79	2,300.03
		6,081.76	11,033.51
	a. Trade receivables on account of goods are generally non-interest bearing and	are with terms of 30 to 45 c	lays.
	b. No trade receivable are due from directors or other officers of the company eit	her severally or jointly with	any other person
	c. Trade receivable from related parties represents Royalty receivable from our lakhs]- [Refer Note No. 45 (b) (1)].	r subsidiaries of ₹ 476.79 lak	khs [PY: ₹ 2300.03
			-
	lakhs]- [Refer Note No. 45 (b) (1)].	urity for Short term Borrowi	ngs.
13 A	lakhs]- [Refer Note No. 45 (b) (1)].d. The total carrying amount of trade receivables has been hypothecated as secure. Refer Note No. 47 and 50 (d) for information about risk profile of Trade Rece	urity for Short term Borrowi	ngs.
13 A	 lakhs]- [Refer Note No. 45 (b) (1)]. d. The total carrying amount of trade receivables has been hypothecated as secure. e. Refer Note No. 47 and 50 (d) for information about risk profile of Trade Receivables Ageing Schedule respectively. 	urity for Short term Borrowi	ngs. Management and
13 A	 lakhs]- [Refer Note No. 45 (b) (1)]. d. The total carrying amount of trade receivables has been hypothecated as secure. e. Refer Note No. 47 and 50 (d) for information about risk profile of Trade Receivables are specified. CASH AND CASH EQUIVALENTS 	urity for Short term Borrowi vivables under Financial Risk	ngs.
13 A	 lakhs]- [Refer Note No. 45 (b) (1)]. d. The total carrying amount of trade receivables has been hypothecated as secure. e. Refer Note No. 47 and 50 (d) for information about risk profile of Trade Receivables are secure. CASH AND CASH EQUIVALENTS Cash on Hand 	urity for Short term Borrowi vivables under Financial Risk 2.26	ngs. Management and 2.38 591.66
13 A	 lakhs]- [Refer Note No. 45 (b) (1)]. d. The total carrying amount of trade receivables has been hypothecated as secure. e. Refer Note No. 47 and 50 (d) for information about risk profile of Trade Receivables are secure. CASH AND CASH EQUIVALENTS Cash on Hand 	urity for Short term Borrowi eivables under Financial Risk 2.26 818.38 820.64 khs], held by the foreign bra	ngs. Management and 2.38 591.66 594.04 nch that operates
13 A	 lakhs]- [Refer Note No. 45 (b) (1)]. d. The total carrying amount of trade receivables has been hypothecated as secure. e. Refer Note No. 47 and 50 (d) for information about risk profile of Trade Receivables has been hypothecated as secure. CASH AND CASH EQUIVALENTS Cash on Hand Balance With Bank Current account a. Balance with Banks in Current account includes ₹ 152.78 lakhs [PY: 148.32 lak a country where there is no repatriation restriction with regard to Cash and Cash an	2.26 818.38 820.64 2.36 818.38 820.64 20.64 20.64 20.64 20.64 20.64 20.64	ngs. Management and 2.38 591.66 594.04 nch that operates d of the reporting
13 A 13 B	 lakhs]- [Refer Note No. 45 (b) (1)]. d. The total carrying amount of trade receivables has been hypothecated as secure. Refer Note No. 47 and 50 (d) for information about risk profile of Trade Receivageing Schedule respectively. CASH AND CASH EQUIVALENTS Cash on Hand Balance With Bank Current account a. Balance with Banks in Current account includes ₹ 152.78 lakhs [PY: 148.32 lak a country where there is no repatriation restriction with regard to Cash and Caperiod. b. Refer Note No. 47 for information about risk profile of Cash and Cash equivale 	2.26 818.38 820.64 2.36 818.38 820.64 20.64 20.64 20.64 20.64 20.64 20.64	ngs. Management and 2.38 591.66 594.04 nch that operates d of the reporting
	 lakhs]- [Refer Note No. 45 (b) (1)]. d. The total carrying amount of trade receivables has been hypothecated as secure. Refer Note No. 47 and 50 (d) for information about risk profile of Trade Receivageing Schedule respectively. CASH AND CASH EQUIVALENTS Cash on Hand Balance With Bank Current account a. Balance with Banks in Current account includes ₹ 152.78 lakhs [PY: 148.32 lak a country where there is no repatriation restriction with regard to Cash and Caperiod. b. Refer Note No. 47 for information about risk profile of Cash and Cash equivale 	2.26 818.38 820.64 2.36 818.38 820.64 20.64 20.64 20.64 20.64 20.64 20.64	ngs. Management and 2.38 591.64 594.04 nch that operate d of the reporting
	 lakhs]- [Refer Note No. 45 (b) (1)]. d. The total carrying amount of trade receivables has been hypothecated as secure. Refer Note No. 47 and 50 (d) for information about risk profile of Trade Receivables has been hypothecated as secure. CASH AND CASH EQUIVALENTS Cash on Hand Balance With Bank Current account a. Balance with Banks in Current account includes ₹ 152.78 lakhs [PY: 148.32 lak a country where there is no repatriation restriction with regard to Cash and Caperiod. b. Refer Note No. 47 for information about risk profile of Cash and Cash equivale 	urity for Short term Borrowi evables under Financial Risk 2.26 818.38 820.64 chs], held by the foreign bra ash equivalents as at the en-	ngs. Management and 2.3 591.6 594.0 nch that operate d of the reportin nagement.

14	OTHER FINANCIAL ASSETS [Current]		
	Security Deposit - Others	164.70	174.79
		164.70	174.79
15	OTHER CURRENT ASSETS		
	Tax Credit - Indirect Taxes	434.21	494.07
	Advance to Suppliers	1,761.99	3,615.20
	Advance to Employees	54.74	36.15
	Prepaid Expenses	491.67	656.95
	Insurance Claims Receivable	336.13	-
	Balance / Claims with Government Depts	32.36	45.19
	Other Current Assets	40.66	10.38
		3,151.76	4,857.94

Note: Tax Credit - Indirect taxes include un-utilised input tax credit availed under GST. These credits are available for set-off against Out put tax in the subsequent periods.

RAMCO INDUSTRIES LIMITED

NOTES ACCOMPANYING SEPARATE FINANCIAL STATEMENTS FOR THE YEAR ENDED 31ST MARCH, 2023

16 EQUITY SHARE CAPITAL

Particulars	As at 31-03-2023		As at 31-03-	2022
	No. of Shares	Amount	No. of Shares	Amount
Authorised Capital	20,00,00,000	2,000.00	20,00,00,000	2,000.00
Issued & Subscribed and Fully paid up shares of ₹1/- each	8,68,09,060	868.09	8,66,63,060	866.63

A. Reconciliation of the number of Shares

Number of Shares at the beginning	8,66,63,060	866.63	8,66,63,060	866.63
Shares allotted pursuant to exercise of Stock Options	1,46,000	1.46	-	-
Number of Shares at the end	8,68,09,060	868.09	8,66,63,060	866.63

B. Terms / Rights / Restrictions attached to Equity shares

The Company has one class of equity shares having a face value of $\overline{\mathbf{x}}$ 1/- each. Each shareholder is eligible for one vote per share held. The Company declares and pays dividend in Indian Rupees. In the event of liquidation of the company, the equity shareholders will be entitled to receive remaining assets of the company, after distribution of all preferential amounts. The distribution will be in proportion to the number of equity shares held by the shareholders.

C. The details of Shareholders holding more than 5% shares :

Name of the Shareholder	As at 31-03	-2023	As at 31-03-	2022
Name of the Shareholder	No. of Shares	% held	No. of Shares	% held
The Ramco Cements Ltd	1,33,72,500	15.40	1,33,72,500	15.43
Rajapalayam Mills Limited	84,01,680	9.68	84,01,680	9.69
Shri.P.R.Venketrama Raja	62,20,655	7.17	62,20,655	7.18
Smt.Nalina Ramalakshmi	62,50,655	7.20	62,50,655	7.21
Smt.Saradha Deepa	52,63,655	6.06	52,63,655	6.07
Shri Govindlal M Parikh*	52,57,181	6.06	51,56,145	5.95
	4,47,66,326	51.57	4,46,65,290	51.53

 * - Shri Govindlal M Parikh holding joinly with Smt. Chinmay G Parikh

D. Shareholding of Promoters

Promoter Name	Sharehold end of t	ing at the the year	% Change in Shareholding
	No of Shares	% of Total Shares	during the year
The Ramco Cements Ltd.	1,33,72,500	15.40	-
Ramco Management Pvt. Ltd.	18,98,800	2.19	-
The Ramaraju Surgical Cotton Mills Ltd.	1,35,880	0.16	-
Rajapalayam Mills Limited	84,01,680	9.68	-
Ramco Agencies Pvt. Ltd.	22,200	0.03	-
Ramco Pvt. Ltd.	39,600	0.05	-
RCDC Securities and Investments Pvt. Ltd.	43,000	0.05	-
Ramco Industrial and Technology Services Ltd.	90,000	0.10	-
Smt. Ramachandra Raja Chittammal	10,53,880	1.21	-
Smt. P.V. Srisandhya	42,400	0.05	-
Shri P.V. Abinav Ramasubramaniam Raja	40,000	0.05	-
Smt. Saradha Deepa	52,63,655	6.06	-
Shri P.R. Venketrama Raja	62,20,655	7.17	-
Smt. P.V. Nirmala	4,00,000	0.46	-
Shri N.R.K.Ramkumar Raja	89,640	0.10	-
Smt. Nalina Ramalakshmi	62,50,655	7.20	-
Shri S.R. Srirama Raja	2,43,000	0.28	-
Smt. R. Sudarsanam	30,77,276	3.54	-
Shri N.R.K. Ramkumar Raja HUF	85,000	0.10	-
	4,67,69,821	53.88	-

7 0	THER EQUITY	As at 31.03.2023 ₹ In Lakhs	As a 31.03.202 ₹ In Lakh
Ŭ	-		
A	Balance as at beginning and end of the year	1,260.71	1,260.7
	Represents the incentives received under "Kutch Development Scheme 2001" in respect of the State of Gujarat. The Scheme, inter-alia, stipulates investment of the amount equival the new project in the State of Gujarat within a period of 10 years from the date of comm	f Fibre Cement Plant ent to 50% of the Ince	at Anjar, Bhuj i entives availed
В	Employee Stock Options Reserve Balance as at beginning of the year Add: Reserve created for fair value of ESOPs recognised over the vesting period Less: Amount transferred to Securities premium pursuant to exercise of stock options	78.04 323.17 (401.21)	78.0
	Balance as at end of the year	-	78.0
	The share based payment reserve represent amount recognised towards the value of granted to employees under ESOS 2021.	equity-settled share	based paymen
С	Share premium Balance as at beginning and end of the year Amount transferred from Employees Stock Option Reserve pursuant to exercise of	209.53	209.
	Stock Options Amount transferred from Share Application money pending allotment pursuant to	401.21	
	exercise of Stock Options	<u> </u>	209.5
	Securities Premium was credited when shares are issued at a premium. The Company shares, to provide for premium payable on redemption of any redeemable preference s off preliminary expenses and to write off the expenses of or the commission paid or disc or debentures of the company.	shares or of any debe	entures, to wri
D	shares, to provide for premium payable on redemption of any redeemable preferences off preliminary expenses and to write off the expenses of or the commission paid or dis	shares or of any debe	entures, to wri y issue of shar 48,273.4
D	 shares, to provide for premium payable on redemption of any redeemable preferences off preliminary expenses and to write off the expenses of or the commission paid or discordebentures of the company. General Reserve Balance as at beginning of the year 	shares or of any debe count allowed on, an 49,873.46	entures, to wri y issue of shar 48,273.4 1,600.0
D	 shares, to provide for premium payable on redemption of any redeemable preferences off preliminary expenses and to write off the expenses of or the commission paid or distor debentures of the company. General Reserve Balance as at beginning of the year Add: Amount transferred from Retained Earnings 	49,873.46 1,500.00 51,373.46 , 2013 wherein a po	48,273.4 48,273.4 1,600.0 49,873.4 rtion of profit
	 shares, to provide for premium payable on redemption of any redeemable preferences off preliminary expenses and to write off the expenses of or the commission paid or distor debentures of the company. General Reserve Balance as at beginning of the year Add: Amount transferred from Retained Earnings Balance as at end of the year General Reserve represents the statutory reserve in accordance with Companies Act, apportioned to general reserve. Under Companies Act, 2013 transfer of any amount to of the Company. Retained Earnings 	49,873.46 1,500.00 51,373.46 , 2013 wherein a po General reserve is a	48,273.4 48,273.4 1,600.0 49,873.4 rtion of profit at the discretio
	 shares, to provide for premium payable on redemption of any redeemable preferences off preliminary expenses and to write off the expenses of or the commission paid or distor debentures of the company. General Reserve Balance as at beginning of the year Add: Amount transferred from Retained Earnings Balance as at end of the year General Reserve represents the statutory reserve in accordance with Companies Act, apportioned to general reserve. Under Companies Act, 2013 transfer of any amount to of the Company. Retained Earnings Balance as at beginning of the year Add: Profit for the year 	49,873.46 1,500.00 51,373.46 , 2013 wherein a po	48,273.4 48,273.4 1,600.(49,873.4 rtion of profit at the discretion 34,982.8
	 shares, to provide for premium payable on redemption of any redeemable preferences off preliminary expenses and to write off the expenses of or the commission paid or distor debentures of the company. General Reserve Balance as at beginning of the year Add: Amount transferred from Retained Earnings Balance as at end of the year General Reserve represents the statutory reserve in accordance with Companies Act, apportioned to general reserve. Under Companies Act, 2013 transfer of any amount to of the Company. Retained Earnings Balance as at beginning of the year Add: Profit for the year Add: Transfer from FVTOCI Reserve 	49,873.46 1,500.00 51,373.46 , 2013 wherein a po General reserve is a 44,070.63 9,584.45 4,910.19	48,273.4 48,273.4 1,600.0 49,873.4 rtion of profit at the discretion 34,982.1 10,692.1 (5.0
	 shares, to provide for premium payable on redemption of any redeemable preferences off preliminary expenses and to write off the expenses of or the commission paid or distor debentures of the company. General Reserve Balance as at beginning of the year Add: Amount transferred from Retained Earnings Balance as at end of the year General Reserve represents the statutory reserve in accordance with Companies Act, apportioned to general reserve. Under Companies Act, 2013 transfer of any amount to of the Company. Retained Earnings Balance as at beginning of the year Add: Profit for the year 	49,873.46 1,500.00 51,373.46 2013 wherein a po General reserve is a 44,070.63 9,584.45 4,910.19 58,565.27	48,273.4 48,273.4 1,600.0 49,873.4 rtion of profit at the discretion 34,982.1 10,692.1 (5.0
	 shares, to provide for premium payable on redemption of any redeemable preferences off preliminary expenses and to write off the expenses of or the commission paid or distor debentures of the company. General Reserve Balance as at beginning of the year Add: Amount transferred from Retained Earnings Balance as at end of the year General Reserve represents the statutory reserve in accordance with Companies Act, apportioned to general reserve. Under Companies Act, 2013 transfer of any amount to of the Company. Retained Earnings Balance as at beginning of the year Add: Profit for the year Add: Profit for the year Add: Transfer from FVTOCI Reserve Balance available for Appropriations Less: Appropriations Dividend Distributed 	49,873.46 (1,500.00) 51,373.46 (2013 wherein a po o General reserve is a 44,070.63 9,584.45 4,910.19 58,565.27 (866.63)	48,273.4 1,600.0 49,873.4 rtion of profit at the discretic 34,982.8 10,692.8 (5.0 45,670.0
	 shares, to provide for premium payable on redemption of any redeemable preferences off preliminary expenses and to write off the expenses of or the commission paid or distor debentures of the company. General Reserve Balance as at beginning of the year Add: Amount transferred from Retained Earnings Balance as at end of the year General Reserve represents the statutory reserve in accordance with Companies Act, apportioned to general reserve. Under Companies Act, 2013 transfer of any amount to of the Company. Retained Earnings Balance as at beginning of the year Add: Profit for the year Add: Transfer from FVTOCI Reserve Balance available for Appropriations Less: Appropriations 	49,873.46 (1,500.00) 51,373.46 (2013 wherein a po o General reserve is a 44,070.63 9,584.45 4,910.19 58,565.27 (866.63) (1,500.00)	48,273.4 1,600.0 49,873.4 rtion of profit at the discretic 34,982.8 10,692.8 (5.0 45,670.6
	 shares, to provide for premium payable on redemption of any redeemable preferences off preliminary expenses and to write off the expenses of or the commission paid or distor debentures of the company. General Reserve Balance as at beginning of the year Add: Amount transferred from Retained Earnings Balance as at end of the year General Reserve represents the statutory reserve in accordance with Companies Act, apportioned to general reserve. Under Companies Act, 2013 transfer of any amount to of the Company. Retained Earnings Balance as at beginning of the year Add: Profit for the year Add: Transfer from FVTOCI Reserve Balance available for Appropriations Less: Appropriations Dividend Distributed Amount transferred to General Reserve 	49,873.46 (1,500.00) 51,373.46 (2013 wherein a po o General reserve is a 44,070.63 9,584.45 4,910.19 58,565.27 (866.63)	48,273.4 1,600.0 49,873.4 1,600.0 49,873.4 rtion of profit at the discretic 34,982.8 10,692.8 (5.0 45,670.6 (1,600.00
E	 shares, to provide for premium payable on redemption of any redeemable preferences off preliminary expenses and to write off the expenses of or the commission paid or distor debentures of the company. General Reserve Balance as at beginning of the year Add: Amount transferred from Retained Earnings Balance as at end of the year General Reserve represents the statutory reserve in accordance with Companies Act, apportioned to general reserve. Under Companies Act, 2013 transfer of any amount to of the Company. Retained Earnings Balance as at beginning of the year Add: Transfer from FVTOCI Reserve Balance available for Appropriations Less: Appropriations Dividend Distributed Amount transferred to General Reserve Balance as at end of the year Retained Earnings represent the undistributed profits of the Company that has been retained by the Company, after transfer to other Reserve (FVTOCI Reserve) 	shares or of any debe count allowed on, an 49,873.46 1,500.00 51,373.46 2013 wherein a po 6 General reserve is a 44,070.63 9,584.45 4,910.19 58,565.27 (866.63) (1,500.00) 56,198.64	48,273.4 48,273.4 1,600.0 49,873.4 rtion of profit at the discretic 34,982.8 10,692.8 (5.0) 45,670.6 (1,600.0) 44,070.6
E	 shares, to provide for premium payable on redemption of any redeemable preference off preliminary expenses and to write off the expenses of or the commission paid or discor debentures of the company. General Reserve Balance as at beginning of the year Add: Amount transferred from Retained Earnings Balance as at end of the year General Reserve represents the statutory reserve in accordance with Companies Act, apportioned to general reserve. Under Companies Act, 2013 transfer of any amount to of the Company. Retained Earnings Balance as at beginning of the year Add: Profit for the year Add: Transfer from FVTOCI Reserve Balance available for Appropriations Less: Appropriations Dividend Distributed Amount transferred to General Reserve Balance as at end of the year Retained Earnings represent the undistributed profits of the Company that has been retained by the Company, after transfer to other Reserve Falance as at beginning of the year Retained Earnings represent the undistributed profits of the Company that has been retained by the Company, after transfer to other Reserve Balance as at beginning of the year 	A9,873.46 (1,500.00) (51,373.46) (2013 wherein a po (3) General reserve is a (44,070.63) (9,584.45) (4,910.19) (58,565.27) (866.63) (1,500.00) (56,198.64) (4,345.37)	48,273.4 1,600.0 49,873.4 rtion of profit at the discretic 34,982.8 10,692.8 (5.03 45,670.6 (1,600.00 44,070.6
E	 shares, to provide for premium payable on redemption of any redeemable preferences off preliminary expenses and to write off the expenses of or the commission paid or distor debentures of the company. General Reserve Balance as at beginning of the year Add: Amount transferred from Retained Earnings Balance as at end of the year General Reserve represents the statutory reserve in accordance with Companies Act, apportioned to general reserve. Under Companies Act, 2013 transfer of any amount to of the Company. Retained Earnings Balance as at beginning of the year Add: Transfer from FVTOCI Reserve Balance available for Appropriations Less: Appropriations Dividend Distributed Amount transferred to General Reserve Balance as at end of the year Retained Earnings represent the undistributed profits of the Company that has been retained by the Company, after transfer to other Reserve. Fair Value through Other Comprehensive Income Reserve (FVTOCI Reserve) 	49,873.46 1,500.00 51,373.46 , 2013 wherein a po General reserve is a 44,070.63 9,584.45 4,910.19 58,565.27 (866.63) (1,500.00) 56,198.64 4,345.37 736.99	48,273.4 48,273.4 1,600.0 49,873.4 rtion of profit at the discretic 34,982.8 10,692.8 (1,600.00 44,070.6 4,517.6 (177.38
E	 shares, to provide for premium payable on redemption of any redeemable preference off preliminary expenses and to write off the expenses of or the commission paid or discor debentures of the company. General Reserve Balance as at beginning of the year Add: Amount transferred from Retained Earnings Balance as at end of the year General Reserve represents the statutory reserve in accordance with Companies Act, apportioned to general reserve. Under Companies Act, 2013 transfer of any amount to of the Company. Retained Earnings Balance as at beginning of the year Add: Profit for the year Add: Transfer from FVTOCI Reserve Balance available for Appropriations Less: Appropriations Dividend Distributed Amount transferred to General Reserve Balance as at end of the year Retained Earnings represent the undistributed profits of the Company that has been retained by the Company, after transfer to other Reserve Falance as at beginning of the year Retained Earnings represent the undistributed profits of the Company that has been retained by the Company, after transfer to other Reserve Balance as at beginning of the year 	A9,873.46 (1,500.00) (51,373.46) (2013 wherein a po (3) General reserve is a (44,070.63) (9,584.45) (4,910.19) (58,565.27) (866.63) (1,500.00) (56,198.64) (4,345.37)	48,273.4 48,273.4 1,600.0 49,873.4 rtion of profit at the discretic 34,982.8 10,692.8 (5.0) 45,670.6 (1,600.0) 44,070.6

Fair Value through Other Comprehensive Income Reserve represents the balance in equity for items to be accounted in Other Comprehensive Income (OCI). The Company has opted to recognise the changes in the fair value of certain investments in equity instruments and remeasurement of defined benefit obligations in OCI. The Company transfers amounts from this reserve to Retained Earnings in case of actuarial loss / gain and in case of fair value recognition of equity instrument, the same will be transferred when the respective equity instruments are derecognised.

RAMCO INDUSTRIES LIMITED

NO	TES ACCOMPANYING SEPARATE FINANCIAL STATEMENTS F	OR THE YEAR ENDED 31 ST MAR	CH, 2023
18	BORROWINGS [NON CURRENT] Secured:	As at 31.03.2023 ₹ In Lakhs	As at 31.03.2022 ₹ In Lakhs
	Term Loan from Banks	3,063.53	1,472.04
		3,063.53	1,472.04
	a. Long term Borrowings from Banks are secured by pari-passu first c	harge on all movable Fixed Assets of th	e Company.
	b. The Long Term Borrowings from Banks are repayable in quarterly follows:	y installments. The year wise repayment	ent schedule is as
	2027-28	378.29	
	2026-27	796.94	-
	2025-26	796.94	
	2024-25	1,091.36	294.40
	2023-24	<u> </u>	1,177.64
		3,063.53	1,472.04
	c. The Company has used the borrowings from banks and financial in as at the reporting date.	stitutions for the specific purpose for v	which it was taken
	d. Registration, Modification and satisfaction of charges relating to the prescribed time or within the allowed extended time with pay		th the ROC, within
	e. Refer Note No. 47 for information about risk profile of borrowings	under Financial Risk Management.	
9	OTHER NON CURRENT FINANCIAL LIABILITIES		
	Lease land Rental Liability [refer note no 52]	216.37	218.41
		216.37	218.41
20	DEFERRED TAX LIABILITY (NET)		

20	DEFERRED TAX LIABILITY (NET)		
	Deferred Tax Liabilities		
	Tax effect on difference between book depreciation and depreciation under the Income Tax Act, 1961	5,819.61	7,798.84
	Tax effect on Fair Value measurement and Other Items allowable under the Income Tax Act, 1961	7.60	94.10
	Tax effect of Lease hold land	(40.94)	(55.42)
	Deferred Tax Assets		
	Tax effect -provision for Bonus and Leave encashment	(328.20)	(500.09)
	Unused MAT credit entitlement		(631.85)
	Disallowances under the Income Tax Act, 1961.	(151.63)	(191.66)
	Net Deferred Tax Liability	5,306.44	6,513.92
	Reconciliation of deferred tax Liabilities (net)		
	Opening balance as on 1 st April	6,513.92	4,169.36
	Tax (income)/Expense during the period recognised in statement of Profit and Loss	234.55	724.08
	MAT credit entitlement set off/ reversed	383.78	1,661.92
	Deferred tax adjustment for earlier year	(1,985.46)	-
	MAT Credit entitlement - Previous year tax adjustment	248.06	(18.72)
	Deferred Tax charge/(credit) on OCI recognised during the year	(88.41)	(22.72)
	Closing balance as on 31 st March	5,306.44	6,513.92

18,134.64

27,730.94

10,900.09

20,916.06

0.73

21	DEFERRED GOVERNMENT GRANTS [NON CURRENT]	As at 31.03.2023 ₹ In Lakhs	As at 31.03.2022 ≹ In Lakhs
	Deferred Government Grants	98.13	107.90
		98.13	107.90
22	BORROWINGS [CURRENT]		
	Secured:		
	Secured: Loan from banks	8,000.00	8,837.60
		8,000.00 1,596.30	8,837.60 1,177.64

NOTES ACCOMPANYING SEPARATE FINANCIAL STATEMENTS FOR THE YEAR ENDED 31ST MARCH, 2023

a.	Short term Borrowings from Banks (other than Current maturities of Long term borrowings) are secured by way of first pari
	passu hypothecation charge on trade receivables and inventories of the Company, present and future. The quarterly returns
	or statement filed by the Company with the banks or financial institutions are in agreement with the books of accounts.

- b. Loans and advances from Directors represents amount due to Managing Director, which carries an interest. Interest rate have quarterly rest and is equivalent to interest rate of Short term borrowings. The interest accrued and paid during the year amounts to ₹ 1.99 Lakhs. (PY: ₹ 4.43 Lakhs).
- c. The Company has used the borrowings from banks and financial institutions for the specific purpose for which it was taken as at reporting date.
- d. Refer Note No. 47 for information about risk profile of Trade payables under Financial Risk Management.

23 TRADE PAYABLES

Loan from banks

Loans and Advances from Directors

Trade Payables		
Dues of Micro and Small Enterprises	409.46	477.24
Dues of creditors other than Micro and Small Enterprises	1,832.00	2,381.83
Dues of Related parties	26.06	162.61
	2,267.52	3,021.68

- a. Trade payables are non-interest bearing and are normally settled in 10 to 30 days, except where credit term as per contractual obligation is more than 30 days.
- b. The dues to Micro and Small Enterprises as at 31-03-2023 is ₹ 409.46 lakhs (PY: ₹ 477.24 lakhs). This has been determined to the extent such parties have been identified on the basis of information available with the Company.
- c. The dues to related parties are not due more than 45 days. [Refer Note No. 45 (b) (2)]
- d. Refer Note No. 47 and 50 (a) for information about risk profile of Trade payables under Financial Risk Management and Ageing Schedule respectively.
- e. Provision for interest on delayed payment to MSME Suppliers ₹ 1.48 lakhs (PY ₹ 1.21 lakhs), included in Dues to MSME Suppliers.



		As at	As at
		31.03.2023	31.03.2022
		₹ In Lakhs	₹ In Lakh
24	OTHER FINANCIAL LIABILITIES [CURRENT]		
	Unpaid dividends	12.66	12.49
	Financial Guarantee Obligation	23.21	23.21
	Lease land Rental Liability [refer note no 52]	20.97	19.98
	Security Deposit from Customers	3,427.43	3,398.18
	Liability - Foreign exchange forward contracts	-	6.02
	Provision for Government Dues	882.86	822.49
	Other Outstanding Expenses	3,422.79	4,214.36
		7,789.92	8,496.73

b. Foreign exchange forward contracts are purchased to mitigate the fluctuations in foreign exchange rates with certain payables / receivables in foreign currencies.

c. The Company has recognised financial guarantee obligation at fair value towards the corporate guarantees issued to the bankers on behalf of Related parties, and the same is recognised as other income over the tenure of the corporate guarantee.

25 OTHER CURRENT LIABILITIES

Statutory Duties and Taxes recovery repayable	1,460.25	1,272.84
Advance received from Customers	2,873.82	2,819.89
	4,334.07	4,092.73

a. Advance from Customers are received in the normal course of business and adjusted against subsequent supplies.

26 PROVISIONS [CURRENT]

1,032.78	1,037.63
47.11	151.98
3,174.76	3,933.98
4,254.65	5,123.59
	47.11 3,174.76

a. The Company provides for expenses towards compensated absences provided to its employees. The expense is recognised at the present value of the amount payable determined based on an independent external actuarial valuation as at the Balance sheet date, using Projected Unit Credit method.

b. The company maintains Gratuity fund account in LIC of India. The Company provides for expenses towards Gratuity to its employees. The expense is recognised at the present value of the amount payable determined based on an independent external actuarial valuation as at the Balance sheet date, using Projected Unit Credit method.

26A	BREAKUP OF PROVISION FOR TAXATION		
	Opening balance	3,933.98	4,129.13
	Additions		
	Current year provisions	2,032.41	4,482.54
	Additional provision for Previous year (Net)	144.62	126.87
	MAT Credit availment	-	(1,661.92)
	Adjusted during the year		
	Adjusted due to assessment completion	(2,936.25)	(3,142.64)
	Closing balance	3,174.76	3,933.98

		2022-23 ₹ In Lakhs	2021-22 ₹ In Lakhs
R	EVENUE FROM OPERATIONS		
Sa	ale Revenue [refer note no 27 (b)]	1,28,772.78	1,15,134.21
0	ther operating revenue		
In	dustrial promotion assistance	10.38	44.95
Ro	byalty Income	1,637.65	3,035.08
	b work charges received	405.56	266.14
In 14	come from Wind power generation {Net of inter-divisional transfer of ₹ 165.89 lakhs (PY ₹ 1212.58 lakhs)}	179.38	176.54
		1,31,005.75	1,18,656.92
(b	 sales taxes, goods and services taxes and value added taxes are not economic result in increases in equity. Therefore, they have been excluded from revenue. b) Break up of Sale Revenue: Domestic sale manufactured goods 		
	Building Products	1,05,006.21	92,850.1
	Textile Products	16,758.24	9,635.2
	Domestic sale traded goods		
	Building Products	1,351.56	21.6
	Textile Products		
	Total domestic turnover goods	1,23,116.01	1,02,507.00
	Export sale manufactured goods		
	Building Products	2,416.53	1,919.54
	Textile Products	1,999.29	7,575.29
	Export sale traded goods		
	Building Products	-	0 400 0
	Textile Products	1,240.95	3,132.38
	Total export turnover goods	5,656.77	12,627.2
	Total revenue from sale of products	1,28,772.78	1,15,134.2
(C) Industrial Promotion Assistance from:		
	- Government of Rajasthan - ₹ 0.61 lakhs [PY - ₹ 35.18 lakhs]		
	- Deferred Grant recognised as income - ₹ 9.77 lakhs [PY- ₹ 9.77 lakhs]		
(d	I) Out of Royalty Income of ₹ 1637.65 lakhs, a sum of ₹ 1160.86 lakhs has beer Royalty income is due to lower revenue of Sri Lankan subsidiaries on account of		
(e	e) Out of 268.00 lakhs units [PY - 231.95 lakhs units] generated by our windmills, 5 sold to concerned state Electricity Board, 215.21 lakhs units [PY - 180.12 lakhs lakhs units [PY - 3.74 lakhs units] remain unadjusted.		
(-	takin units [FT - 5.74 takin units] Temain unaujusteu.		



		2022-23	2021-22
28	OTHER INCOME	₹ In Lakhs	₹ In Lakh
20	Dividend Income	1,573.72	45.10
	Dividend Income from Subsidiaries	-	2,161.7
	Profit on Sale of Assets	24.39	20.6
	Other Miscellaneous Income	851.72	449.7
	Carbon Credit	-	26.8
		2,449.83	2,704.1
	Other Miscellaneous Income includes Gain on Exchange fluctuation is ₹ 519 lakh	s [PY: ₹ 131 lakhs]	
29	OTHER FINANCIAL INCOME		
	Interest Income	459.26	85.38
30	COST OF MATERIALS CONSUMED		
	Material consumed for Building Products	58,999.44	48,322.8
	Material consumed for Textile Products	12,771.66	12,435.7
		71,771.10	60,758.5
31	CHANGE IN INVENTORIES OF FINISHED GOODS AND WORK IN PROGRESS		
	Closing Stock of Finished Goods	8,346.46	6,915.6
	Closing Stock of Process Stock	4,584.80	5,683.3
		12,931.26	12,598.9
	Opening Stock of Finished Goods	6,915.62	7,187.1
	Opening Stock of Process Stock	5,683.35	2,924.1
		12,598.97	10,111.2
	(Increase) / Decrease	(332.29)	(2,487.71
32	EMPLOYEE BENEFIT EXPENSES		
	For Employees Other than Directors		
	Salaries and wages	10,014.96	9,816.5
	Contribution to and provision for	500 70	504 (
	- Provident Fund	508.72	501.6
	- Gratuity Fund	153.63	152.6
	- Superannuation Fund	32.56 323.17	33.6 78.0
	Employees Stock Option Expenses Staff welfare	1,054.94	863.5
	For Directors	1,004.74	003.3
	Managing Director Remuneration (including commission)	500,16	813.0
	Contribution to Provident Fund and other funds	15.55	15.5
	Sitting Fees [Refer Note No. 45 (a) (22)]	4.60	3.2

Refer Note No. 41 & 42 for disclosures required under Ind AS 19 and Emplyees Stock Option schemes

NOTES ACCOMPANYING SEPARATE FINANCIAL STATEMENTS FOR THE YEAR ENDED 31ST MARCH, 2023 2022-23 2021-22 ₹ In Lakhs ₹ In Lakhs **FINANCE COSTS** 33 602.65 Interest on Bank borrowings 1,666.53 Others 244.93 250.62 1,911.46 853.27 a. Others includes Interest on Security deposit from Customers, Bank charges and Finance Charges. b. Refer Note No. 47 for information about risk profile of Finance Cost under Financial Risk Management. 34 **OTHER EXPENSES** Manufacturing Expenses Stores Consumed 2.869.39 2,663.25 Power & Fuel (net off power from Wind Mills) 7,400.93 6,140.15 Repairs & Maintenance - Building 300.43 262.44 Repairs & Maintenance - General 900.17 798.03 Repairs & Maintenance - Plant & Machinery 3.789.19 3,811.26 **Establishment Expenses** Repairs & Maintenance - Vehicle / Aircraft 686.40 362.79 Insurance 295.09 270.45 Travelling expenses 769.80 453.04 Rates & Taxes 514.09 405.68 Exchange fluctuation in foreign currency loss 0.66 293.20 Mark to Market Loss on Inventories 13.46 Rent 185.91 175.11 Printing & Stationery 51.58 42.43 **Communication Expenses** 54.29 51.26 21.66 Donation [Refer Note No. : 34 (a)] 83.95 Corporate Social Responsibility [Refer Note No. : 34 (b)&(c)] 261.84 202.36 Legal & Consultancy Expenses 460.76 436.97 55.88 Loss on Sale of Assets 71 45 Impairment on Assets 48.21 14.63 Sitting fees to Non Executive Directors [Refer Note No.: 44 (a) (22)] 54.80 46.40 Audit Fees & Expenses [Refer Note No. : 35] 24.55 18.98 Selling & Distribution Expenses 1,079.45 944.15 Agency Commission Advertisement Expenses 341.87 271.66 Impairment Allowance / (Reversal) for Trade Receivables 86.09 110.04 Bad Debts Written off 5.21 3.39 Transportation and Handling Expenses 12,836.96 12,007.68 **Miscellaneous Expenses** 795.10 781.61 33,580.16 31,045.97 34 (a) DONATION Donation to Educational Trust / Institutions 75.03 Donation to Chief Minister's Relief Fund 6.00 2.92 Donation to Trusts, promoting Arts, Culture, Education, sports 21.66 83.95 21.66



	2022-23 ₹ In Lakhs	2021-2 ₹ In Lakh
4 (b) CORPORATE SOCIAL RESPONSIBILITIES		
Health care	87.03	99.3
Art and culture	30.48	36.7
Poverty, hunger, malnutrition	4.28	4.3
Training to promote sports	34.66	10.1
Rural development projects	3.83	6.6
Environmental sustainability	43.37	17.4
Education	58.09	26.8
Livelihood enhancement projects		0.4
Socio-economic inequalities	0.10	0.2
Animal welfare	-	0.2
	261.84	202.3
Details of CSR expenditure are furnished in Annexure 6 of the Director's	report.	
4 (c) CORPORATE SOCIAL RESPONSIBILITIES		
(a) Amount Required to Spent during the year	242.56	190.8
(b) Shortfall/(excess) amount spent during previous year	(27.61)	(16.10
(c) Net Obligation to be spent during the year	214.95	174.7
(d) Amount of Expenditure incurred during the year	261.84	202.3
(e) Shortfall / (excess) at the end of the year	(46.89)	(27.6
(f) Total of previous years shortfall	-	,
(g) Reason for shortfall	-	
(h) Nature of CSR activities [Refer Note No.: 34 b]		
(i) Details of related party transactions [Refer Note No.: 45 (a) (5)]	24.93	
 (j) Provision is made with respect to a liability incurred by entering into contractual obligation 	o a -	
5 AUDIT FEES AND EXPENSES		
1. Statutory Auditors:		
a. for Statutory audit	10.00	7.0
b. for Taxation matters	1.50	1.0
c. for Certification work and other related fee	2.62	2.4
d. for Other fee and reimbursement of expenses	4.93	3.0
2. Cost Auditor:		
a. for Cost audit	2.50	2.5
3. Secretarial Auditor		
a. for Secretarial Audit	3.00	3.0
	24.55	18.9
6 EXCEPTIONAL ITEMS		
Profit on Sale of Assets	307.48	
	307.48	

		2022-23 ₹ In Lakhs	2021-22 ₹ In Lakh
,	INCOME TAX EXPENSES		
	Reconciliation of Tax Expenses and Accounting Profit		
	Accounting Profit before Income Tax	10,394.36	16,026.32
	At India's statutory Income Tax Rate of 2022-23: 25.168% (2021-22 : 34.944%)	2,616.05	5,600.24
	Effects of:		
	Tax effects on differences between book depreciation and depreciations under the Income Tax act, 1961	(285.22)	(759.03
	Profit/(loss) on Sale of Property, Plant and equipment	(69.46)	17.7
	Dividend from Foreign Company	-	(755.40
	Tax effect on Long Term Capital Gain	148.14	
	Tax Impact on overseas branch	0.06	
	Other non-deductible expenses (timing Difference)/adjustment	61.05	160.0
	Other Deduction claimed	(438.21)	(158.75
	Net effective income tax under Regular method (A)	2,032.41	4,104.8
	B. 115BBD Tax working (Spl rate of Tax)		
	Dividend from Foreign Company-	-	
	(2021-22: 17.472%)		2,161.7
	Net effective income tax u/s 115BBD (B)		377.7
	Income Tax Under MAT		
	Accounting Profit before Income Tax	-	16,026.3
	At India's statutory Income Tax Rate of 2021-22: 17.472%	-	2,800.1
	Adjustments as per Income Tax		20.5
	Net effective income tax (C)		2,820.6
	Tax applicable higher of (A and B) or C	2,032.41	4,482.5
	Previous year tax adjustment	144.62	126.8
		2,177.03	4,609.4
	Deferred Tax Recognised in the Statement of Profit and Loss		
	Tax effect on difference between book depreciation and depreciation under the Income Tax Act, 1961	201.94	754.9
	Tax effect on Fair Value measurement and other non deductible expenses	32.61	(30.86
		234.55	724.0
	MAT Credit		
	Income Tax excluding Interest - Payable in MAT	-	2,820.6
	Income tax expense under Regular Method	2,032.41	4,482.5
	MAT Credit utilisation (Restircted to available MAT credit)	<u> </u>	1,661.9
	Balance Income Tax Payable	2,032.41	2,820.6

As per Section 115BAA in the Income Tax Act, 1961, the Company has an irrevocable option of shifting to a lower tax rate and simultaneously forgo certain tax incentives, deductions and accumulated MAT credit. In view of the overall tax benefits available under Section 115BAA, the Company has opted for shifting to new tax regime from FY 2022-23, during the year. Consequently, the Company has restated the net deferred tax liability as at 01-04-2022 in accordance with the reduced rate by crediting ₹ 1985 Lakhs to the Statement of Profit and Loss during the year.



			₹ In Laki		
38	COMMITMENTS	As at 31-03-2023	As at 31-03-2022		
	Estimated amount of contracts remaining to be executed on capital account and not provided for (Net of Capital Advances)	4,704.06	7,412.12		
			₹ In Laki		
39	CONTINGENT LIABILITIES	As at 31-03-2023	As at 31-03-2022		
39.1	Guarantees given by the bankers on behalf of company	524.13	445.01		
	Letters of Credits to the extent, bills not accepted	341.76	1,888.76		
	 (a) Export Promotion Scheme - Export obligations (over and above base average export to be maintained at ₹ 4,302 Lakhs per year) against the import licenses taken for import of capital goods under the Export Promotion on Capital Goods Scheme and Advance License scheme for import of raw material. 	3,457.00	778.00		
	(b) Duty amount involved under EPCG Scheme.	188.00	130.00		
	(c) Duty amount involved under Advance License Scheme	680.00	1,647.00		
39.2	Demands / Claims not acknowledged as Debts in respect of matters in appeals relating to -				
	Income Tax (Ref Note 39.2.1 and 39.2.2)	2,610.30	2,168.37		
	VAT & Input Tax Credit, CST (Ref Note 39.2.3 and 39.2.4)	-	-		
	Entry tax (Refer 39.2.5)	-	-		
	GST (Refer 39.2.6)	23.33	-		
	Other demands (Ref Note 39.2.7 to 39.2.8)	291.87	291.87		

- 39.2.1 Income tax demand amounting to ₹ 3,786.30 Lakhs (PY ₹ 3,252.64 Lakhs) have been disputed by the company and the company has preferred appeals before appellate authorities in respect of various disallowances in assessments and the appeals are pending. Out of this demand ₹ 1,176.00 Lakhs (PY ₹ 1,084.27 Lakhs) is provided in books of accounts. Balance amount of ₹ 2,610.30 Lakhs (PY ₹ 2,618.37 Lakhs) is not acknowledged as Debts by company. In the opinion of the Management, there may not be any further tax liability with regard this contingent liability and due to this no provision has been considered necessary.
- 39.2.2 Govt. has announced in the Budget 2020-21 that a new Direct tax Vivad se Vishwas (VSV) Scheme be launched. Under this scheme taxpayer would be required to pay only the amount of the disputed taxes. The taxpayer will get a full waiver of interest and penalty on comply with Scheme conditions. The Company has opted for this scheme for six assessment year (AY 2001-02, to AY 2005-06 and AY 2012-13) for settling the disputes which were pending for very long time and got Assessment completed for all the afore said AY and received refund of ₹ 147.60 Lakhs as per the scheme.
- 39.2.3 Sales tax demand amounting to ₹ 263.10 Lakhs (PY ₹ 283.92 Lakhs) have been disputed by the company and the company has preferred appeals before appellate authorities in respect of various disallowances in several assessments and the appeals are pending. Above amount is fully provided in the books of accounts.
- 39.2.4 The Company had put up a plant in Silvassa in The Union Territory of Daman, Diu, Dadra and Nagar Haveli in the year 1998 and availed VAT and CST exemption for the period of 15 years ending on March 2013 based on a certificate of exemption given by appropriate authority in exercise of powers conferred on it by relevant provision of the CST Act, 1956. This power of granting exemption was withdrawn with retrospective effect by an amendment in Finance Act 2002 and the sales tax department has followed it up by issuing a circular for compulsory production of concessional tax forms for availing CST exemption. The differential sales tax liability for the year 1998 to the year 2002 works out to ₹ 37 Crores. However, the Company was not in receipt of any demand from the appropriate authority. Aggrieved by the department circular and as an additional precaution, the Company had filed an appeal with Bombay High Court and the Bombay High Court has quashed the circular issued by the Commercial tax department, Silvassa, The Union Territory of Daman, Diu, Dadra and Nagar Haveli thereby allowing continuance of CST exemption even after amendment of relevant provision of CST Act, 1956 by the Finance Act, 2002. But the department of Commercial Tax, Silvassa has preferred an appeal against the Bombay High Court order before the Honourable Supreme Court and the adjudication and the court hearing is in process pending final disposal by the Honourable Supreme Court.

Based on the decision of Bombay High Court and interpretations of other relevant provisions, the Company has been legally advised that there will not be any demand likely to be raised or if the demand is raised it is likely to be deleted or substantially reduced and accordingly no provision is considered necessary.

39.2.5 Entry tax demand amounting to ₹ 19.48 Lakhs (PY ₹ 29.19 Lakhs) have been disputed by the company and the company has preferred appeals before appellate authorities in respect of this disallowances and the appeal are pending. This demand ₹ 19.48 Lakhs (PY ₹ 29.19 Lakhs) is provided in books of accounts.

The Government of West Bengal enacted "The West Bengal Tax on Entry of goods into Local Areas Act, 2012" and writ petitions was filed by RIL challenging the validity of the said Act. The Calcutta High Court passed order on 20.04.2017 stating that it is no longer retains the jurisdiction over the subject writ petition and directed "West Bengal Taxation tribunal" to decide the case. The Company has filed additional petition with "West Bengal Taxation tribunal" during the FY 2018-19. The Hon'ble West Bengal Tribunal passed order dated 25.03.2022, stating that the State of West Bengal had no legislative competence to introduce Sections 5 and 6 (Entry tax) of the West Bengal Finance Act, 2017 and declared the said provisions to be ultra vires and unconstitutional.

The company has paid and expensed the said tax upto May 2013 from its inception. Company also made provision in the book of accounts for the above tax for \gtrless 295.37 Lakhs for the period from June 2013 to Jun 2017. Provision has been made in the books of accounts for interest to the extent of \gtrless 569.59 Lakhs (Previous year \gtrless 498.70 Lakhs)

- 39.2.6 GST demands amounting to ₹ 38.54 Lakhs (PY ₹ 0.99 Lakhs) have been disputed by the Company has preferred appeals before Deputy Commissioner/Assistant Commissioner/Superintendent in respect of various disallowances in assessment and audit and the appeals are pending. Out of this total demand ₹ 15.21 Lakhs (PY ₹ 0.99 Lakhs) is provided in books of accounts and balance amount of ₹ 23.33 Lakhs (PY ₹ NIL) is not acknowledged as Debts by Company. In the opinion of the Management, there may not be any further tax liability with regard this contingent liability and due to this no provision has been considered necessary.
- 39.2.7 In respect of the electricity matters relating to our Textile Division, the Company has filed appeals / writ petition for ₹ 291.87 Iakhs (PY: ₹ 291.87 Iakhs) against various subject to the matter of the appeal and the same is pending with TamiInadu Electricity Regulatory Commission (TNERC) / Honourable High Court / Honourable Supreme Court for resolution. The Company is confident of resolving the matter in its favour and hence no provision is made in the books of accounts.
- 39.2.8 Under Tamil Nadu Electricity Regulatory Commission (Renewable Energy Purchase Obligations) Regulations 2010, consumers owning grid connected captive power generating plants and open access consumers with a sanctioned demand of more than 2 MVA are obligated to consume a minimum of 0.5% of their energy requirements from solar sources. The non-complainants are required to purchase Renewable Energy Certificates (REC) from markets @ 1 REC per 1,000 units of shortage or deposit an equivalent amount in a separate designated fund. Even though the Company is consuming wind energy generated from its own wind farms, it has been excluded for reckoning the obligatory consumption, since the Company has wheeling and banking arrangement with TNEB. Aggrieved, the Company including other affected producers have approached the Honourable High court of Madras and obtained an interim stay against the implementation of the said regulation.
- 39.2.9 The Company received a notice from the Department of Revenue Intelligence (DRI) for an amount of ₹ 41.23 lakhs excluding interest and penalty pertaining to the year 2009-10 for short payment of customs duty to the extent of utilization of DEPB Scrip's purchased in the open market by the Company and which were originally obtained by the ultimate export firms fraudulently as alleged by the DRI. The Company had denied the allegations made in the notice in so far as they relate to the Company's role is concerned and also the obligation to pay the duty demanded in the notice vide its letter dated August 4, 2014. We attended the personal hearing before the assistant commissioner of customs JNPT Mumbai during October 2016 and awaiting for the favourable order. The Management is confident of resolving the matter in favour of the Company and hence no provision is considered necessary.
- 39.3 (A) The Company is eligible for incentives under the "Bihar Industrial Incentive Policy 2006" in respect of its Fibre Cement Plant at Bihiya in the State of Bihar. During the year under review,
 - We have recognised a sum of ₹ 9.77 Lakhs (PY. ₹ 9.77 Lakhs) due to fair valuation of Govt. Grants as per Ind AS.
 - Incentive Scheme under GST regime from 1st July, 2017 has been announced by the Gov. of Bihar. Company has applied for the same and is awaiting for approval from Govt.
 - (B) The company is eligible for incentive under the "Rajasthan Investment Promotion Scheme 2010" in respect of its Calcium Silicate Board Plant at Kotputli in the state of Rajasthan, during the year under review,
 - A sum of ₹ Nil (Previous year: ₹ 35.18 Lakhs) received as Industrial Promotion Assistance has been credited to Profit and loss Account which was received as per VAT scheme.
 - A sum of ₹ 0.61 Lakhs (Previous year: Nil) received as Industrial Promotion Assistance has been credited to Profit and loss Account which was received as per Incentive Scheme under GST regime

RAMCO INDUSTRIES LIMITED

NOTES ACCOMPANYING SEPARATE FINANCIAL STATEMENTS FOR THE YEAR ENDED 31ST MARCH, 2023

₹ In Lakhs

FINANCIAL GUARANTEES	As at 31-03-2023	As at 31-03-2022		
Guarantees given to banks to avail loan facilities by Related parties:				
Sri Harini Textiles Limited	4,629.00	4,629.00		

Notes:

40

a. There were no fresh guarantees given on behalf of related parties during the year

 b. The outstanding loan balance with Banks by the related party, on the strength of the above Corporate Guarantees given by the Group are furnished below:
 ₹ In Lakhs

Outstanding Loan Balance	As at 31-03-2023	As at 31-03-2022
- Sri Harini Textiles Limited	587.43	648.15

c. The related party is prompt in servicing the above said loan.

41 AS PER IND AS 19, THE DISCLOSURES PERTAINING TO "EMPLOYEE BENEFITS" ARE GIVEN BELOW:

Defined Contribution Plan ₹ In I			
Particulars	31-03-2023	31-03-2022	
Employer's Contribution to Provident Fund	508.72	501.65	
Employer's Contribution to Superannuation Fund	32.56	33.67	

Principal Actuarial Assumptions (Expressed as weighted averages)

Particulars		ty Plan ded)	Compensated Absences (Un-funded)		
	31-03-2023	31-03-2022	31-03-2023	31-03-2022	
Discount Rate	7.16%	6.93%	7.16%	6.93%	
Rate of increase in compensation levels	6.00%	6.00%	6.00%	6.00%	
Attrition Rate	7.95%	7.95%	7.95%	7.95%	
Expected rate of return on Plan Assets	7.16%	6.93%	0.00%	0.00%	

Changes in the Present Value of the Obligation (PVO)

Particulars	Gratuity Plan (Funded)		Compensated Absences (Un-funded)	
	31-03-2023	31-03-2022	31-03-2023	31-03-2022
PVO as at the beginning of the period	1,685.73	1,632.59	1,037.63	1,039.95
Interest Cost	112.99	100.22	66.60	60.78
Current service cost	148.36	147.96	75.77	74.75
Past service cost	-	-	-	-
Benefits paid	(110.54)	(200.38)	(153.06)	(221.33)
Actuarial loss/(gain) on obligation (balancing figure)	10.26	5.35	5.84	83.48
PVO as at the end of the period	1,846.81	1,685.73	1,032.78	1,037.63



Changes in the Fair Value of Plan Assets - Reconciliation of Opening and Closing Balances:

₹ In Lakhs

Particulars	Gratuity Plan (Funded)		Compensated Absences (Un-funded)	
	31-03-2023	31-03-2022	31-03-2023	31-03-2022
Fair value of plan assets as at the beginning of the period	1,533.75	1,483.08	-	-
Expected return on plan assets	107.73	95.52	-	-
Contributions	151.98	155.22	153.06	221.33
Benefits paid	(110.54)	(200.38)	(153.06)	(221.33)
Actuarial gain/(loss) on plan assets [balancing figure]	116.78	0.32	-	-
Fair value of plan assets as at the end of the period	1,799.70	1,533.75	-	-

Actual Return on Plan Assets

Gratuity Plan **Compensated Absences** (Funded) (Un-funded) Particulars 31-03-2023 31-03-2022 31-03-2023 31-03-2022 107.73 95.52 Expected return on plan assets --Actuarial gain / (loss) on plan assets 116.78 0.32 --224.50 Actual return on plan assets 95.84 _ -

Actuarial Gains and Losses Recognized

Gratuity Plan **Compensated Absences** (Funded) (Un-funded) Particulars 31-03-2023 31-03-2022 31-03-2023 31-03-2022 Actuarial gain / (loss) for year - obligation (10.26) (5.35) (5.84) (83.48) Actuarial gain / (loss) for year - plan assets 116.78 0.32 --Subtotal 106.52 (5.03)(5.84)(83.48) Actuarial (gain) / loss recognized (106.52)5.03 5.84 83.48 Unrecognized actuarial gains / (losses) at the end of ---the period

₹ In Lakhs



Amounts Recognised in the Balance Sheet and Related Analyses

₹ In Lakhs

Particulars	Gratuit (Fun		Compensated Absences (Un-funded)		
	31-03-2023	31-03-2022	31-03-2023	31-03-2022	
Present value of the obligation	1,846.81	1,685.73	1,032.78	1,037.63	
Fair value of plan assets	1,799.70	1,533.75	-	-	
Amount determined under Para 63 of Ind AS 19	47.11	151.98	-	-	
Net Defined Benefit Liability recognized in the balance sheet	47.11	151.98	1,032.78	1,037.63	
Present value of future reduction in contribution under Para 65 of Ind AS 19	-	-		-	
Net Defined Benefit Asset recognised under Para 64 of Ind AS19	-	-			

Expenses Recognised in the Statement of Profit and Loss:

Gratuity Plan **Compensated Absences** (Funded) (Un-funded) Particulars 31-03-2022 31-03-2023 31-03-2022 31-03-2023 Current service cost 148.36 147.96 75.77 74.75 Net Interest on Net Defined Benefit Obligations 5.27 4.70 66.60 60.78 5.84 Net actuarial (gain)/loss recognised during the period 83.48 2 -Past service cost ---_ Expenses recognized in the statement of profit and 153.63 152.66 148.21 219.00 loss

Amount Recognized for the Current Period in the Statement of Other Comprehensive Income [OCI]

₹ In Lakhs

Particulars	Gratuity Plan (Funded)		Compensated Absences (Un-funded)	
	31-03-2023	31-03-2022	31-03-2023	31-03-2022
Actuarial (gain)/loss on Plan Obligations	10.26	5.35	-	-
Difference between Actual Return and Interest Income on Plan Assets- (gain)/loss	(116.78)	(0.32)	-	-
Effect of Balance Sheet asset limit	-	-	-	-
Amount recognized in OCI for the current period	(106.52)	5.03	-	-

Movements in the Liability Recognized in the Balance Sheet

Particulars	Gratuity Plan (Funded)		Compensated Absences (Un-funded)	
	31-03-2023	31-03-2022	31-03-2023	31-03-2022
Opening net liability adjusted for effect of balance sheet limit	151.98	149.51	1037.63	1,039.95
Amount recognised in Profit and Loss	153.63	152.66	148.21	219.00
Amount recognised in OCI	(106.52)	5.03	-	-
Contribution paid	(151.98)	(155.22)	(153.06)	(221.33)
Closing net liability	47.11	151.98	1,032.78	1,037.63

Amount for the Current Period

Gratuity Plan **Compensated Absences** (Funded) (Un-funded) Particulars 31-03-2023 31-03-2022 31-03-2023 31-03-2022 Present Value of obligation 1,846.81 1,685.73 1,032.78 1,037.63 1,799.70 Plan Assets 1,533.75 --(151.98) (47.11) (1,032.78) Surplus (Deficit) (1,037.63) (19.54) Experience adjustments on plan liabilities -(loss)/gain (34.04) (44.22) (107.58) Impact of Change in Assumptions on Plan Liabilities-23.79 38.86 13.70 24.10 (loss)/gain 0.32 Experience adjustments on plan assets -(loss)/gain 116.78 --

Major Categories of Plan Assets (As Percentage of Total Plan Assets)

Particulars	Gratuity Plan (Funded)		Compensated Absences (Un-funded)	
	31-03-2023	31-03-2022	31-03-2023	31-03-2022
Funds managed by Insurer (LIC)	100.00%	100.00%	0.00%	0.00%

Enterprise's Best Estimate of Contribution during Next Year

Particulars	Gratuity Plan (Funded)		Compensated Absences (Un-funded)	
	31-03-2023	31-03-2022	31-03-2023	31-03-2022
Enterprise's Best Estimate Of Contribution During Next Year	NA	NA	-	-

₹ In Lakhs

RAMCO INDUSTRIES LIMITED

NOTES ACCOMPANYING SEPARATE FINANCIAL STATEMENTS FOR THE YEAR ENDED 31ST MARCH, 2023

Sensitivity Analyses

₹ In Lakhs

Particulars		Gratuity Plan (Funded)		Compensated Absences (Un-funded)	
		31-03-2023	31-03-2022	31-03-2023	31-03-2022
Α.	Discount Rate + 50 BP	7.66%	7.43%	7.66%	7.43%
	Defined Benefit Obligation [PVO]	1,797.09	1,638.30	1,004.21	1,008.27
	Current Service Cost	147.05	143.22	74.79	73.37
В.	Discount Rate - 50 BP	6.66%	6.43%	6.66%	6.43%
	Defined Benefit Obligation [PVO]	1,899.29	1,735.87	1,063.02	1,068.72
	Current Service Cost	157.38	153.85	79.64	78.33
C.	Salary Escalation Rate +50 BP	6.50%	6.50%	6.50%	6.50%
	Defined Benefit Obligation [PVO]	1,902.10	1,738.40	1,063.22	1,068.85
	Current Service Cost	157.65	154.11	79.66	78.34
D.	Salary Escalation Rate -50 BP	5.50%	5.50%	5.50%	5.50%
	Defined Benefit Obligation [PVO]	1,793.97	1,635.47	1,003.77	1,007.88
	Current Service Cost	146.74	142.93	74.76	73.34

Expected Contributions in Following Years

₹ In Lakhs

Particulars	Gratuity Plan (Funded)		Compensated Absences (Un-funded)	
	31-03-2023	31-03-2022	31-03-2023	31-03-2022
Year 1	NA	NA	98.81	99.95
Year 2	NA	NA	180.41	128.44
Year 3	NA	NA	114.25	146.41
Year 4	NA	NA	96.13	108.96
Year 5	NA	NA	88.11	90.80
Next 5 Years	NA	NA	342.96	352.77

Expected Benefit Payments in Following Years

Particulars		Gratuity Plan (Funded)		Compensated Absences (Un-funded)	
	31-03-2023	31-03-2022	31-03-2023	31-03-2022	
Year 1	189.91	188.09	98.81	99.95	
Year 2	394.17	258.89	180.41	128.44	
Year 3	258.79	266.53	114.25	146.41	
Year 4	229.71	207.04	96.13	108.96	
Year 5	223.93	213.16	88.11	90.80	
Next 5 Years	726.32	694.42	342.96	352.77	

42 DISCLOSURES PERTAINING TO SHARE BASED PAYMENTS AS PER IND AS 102

Employee Stock Option Schemes (ESOS)

The Company instituted Employee Stock Option Schemes (ESOS 2021) approved by shareholders at the Annual General Meeting held on 19.08.2021. The Board of Directors and Nomination & Remuneration Committee granted 1,46,000 options to its eligible employees under various ESOS schemes at its meeting held on January 20, 2022. Each option entitles the option holder thereof to apply for one equity share of the company, upon satisfaction of performance condition during the vesting period and payment of exercise price during the exercise period. Options are granted for no consideration and carries no dividend or voting rights. There are no market conditions attached to the grant / vesting of options. The Company has recognized ₹ 323.17 Lakhs [PY: ₹ 78.04 Lakhs] as Employee stock options expense towards equity-settled share based transactions. There are no cash settlement options alternatives. Other terms and conditions of the plan are tabled below:

Particulars	ESOS 2021 - Plan A	ESOS 2021 - Plan B		
No. of options outstanding	1,33,500	12,500		
Vesting Plan	100% vesting at the end of 1 st year			
Exercise Period	Before 31 st December of succeeding FY from the date of vesting			
Grant Date	January 20, 2022			
Vesting Date	January 19, 2023			
Exercise Price (₹ per Share)	1			
Fair value of option on the date of grant (₹/Share)	277.12	250.08		
Method of Settlement	Equity-Settled Option			

Employee Stock Option Schemes (ESOS)

Particulars	As at 31-	As at 31-03-2023		As at 31-03-2022	
No of options		WAEP per share	No of options	WAEP per share	
Outstanding at the beginning of the year	1,46,000	274.80	-	-	
Granted during the year	-	-	1,46,000	274.80	
Exercised during the year	1,46,000	274.80	-	-	
Forfeited during the year	-	-	-	-	
Outstanding at the end of the year	-	-	1,46,000	274.80	
Exercisable at the end of the year	-	-	1,46,000	274.80	

Note: Weighted Average Exercise Price (WAEP)

- a. The exercise prices range from ₹ 1 per share to ₹ 30 per share for the options outstanding at the end of the reporting date.
- b. The weighted average remaining contractual life as at 31.03.2023 is not relevant since there is no outstanding options as at the reporting date [PY: 294 days.]
- c. The weighted average share price determined based on market price prevailing at each date of exercise by the option holders is ₹ 142.75 per share [PY: Not applicable]

Fair Valuation of Employee Stock Options

The Company has not granted options during the year ended 31.03.2023. However, the Weighted Average Fair Value of the option granted during the previous year was ₹ 274.80. The fair value of options has been done on the date of grant by an independent valuer using the Black-Scholes Model. The key assumptions in the Black-Scholes model for calculating fair value as on the date of grant is given below:

Particulars	ESOS 2021 - Plan A	ESOS 2021 - Plan B
Market Price of the underlying asset - ₹ Per share	278.55	278.55
Reference date for the market price	19 th Jan 2022	19 th Jan 2022
Fair value of shares on grant date	277.12	250.08
Risk Free Rate	7%	7%
Option Life	100% vesting at t	he end of 1 st year
Expected Volatility	10%	10%
Dividend Yield	0.18%	0.18%

Expected Volatility is based on historical volatility of the observed market prices on National Stock Exchange up to the grant date.

43 EARNINGS PER SHARE

Particulars	31-03-2023	31-03-2022
Net profit after tax (A) [In Lakhs]	9,584.45	10,692.83
Weighted average number of Equity shares including un-allotted Bonus shares (B) [In Lakhs]	868.09	866.63
Nominal value per equity share (in ₹)	1	1
Basic & Diluted Earnings per share (A)/(B) in ₹	11.04	12.34

44 INFORMATION ON NAMES OF RELATED PARTIES AND NATURE OF RELATIONSHIP AS REQUIRED BY IND AS 24 ON RELATED PARTY DISCLOSURES FOR THE YEAR ENDED 31ST MARCH 2023:

(a) Subsidiary

Name of the Company	Country of Incorporation	% of Shareholding as at		
		31-03-2023	31-03-2022	
Sudharsanam Investments Limited	India	100.00	100.00	
Sri Ramco Lanka (Private) Ltd	Sri Lanka	99.99	99.99	
Sri Ramco Roofings Lanka (Private) Ltd *	Sri Lanka	1.27	1.27	
Sri Ramco Lanka (Private) Ltd holding in Sri Ramco Roofings (Private) Ltd	Sri Lanka	98.73	98.73	

* Step down subsidiary

(b) Associates

Name of the Company	Country of	% of Shareholding as at	
Name of the Company	Incorporation	31-03-2023	31-03-2022
The Ramco Cements Limited	India	21.36	21.36
Ramco Systems Limited	India	20.18	17.74
Rajapalayam Mills Limited	India	1.73	1.73
Ramco Industrial and Technology Services Limited	India	1.05	1.05
Madurai Trans Carrier Limited	India	17.17	17.17
Lynks Logistics Limited	India	22.63	25.71

(c) Key Management Personnel and Directors

Name of the Key Management Personnel and Directors	Designation
P.R. Venketrama Raja	Chairman
P.V. Abinav Ramasubramaniam Raja	Managing Director
Prem G Shanker	Chief Executive Officer
K. Sankaranarayanan	Chief Financial Officer
S. Balamurugasundaram	Company Secretary and legal head
S.S. Ramachandra Raja	Non-Executive & Non Independent Director
N.K. Shrikantan Raja	Non-Executive & Non Independent Director
R.S. Agarwal	Independent Director
V. Santhanaraman	Independent Director
Smt. Justice Chitra Venkataraman (Retd.)	Independent Director
Ajay Bhaskar Baliga	Independent Director

(d) Relative of Key Management Personnel

Name of the Relative of KMP	Relationship
P.V. Abinav Ramasubramaniam Raja	Son of P.R. Venketrama Raja
P.V. Nirmala	Wife of P.R. Venketrama Raja
R. Sudarsanam	Mother of P.R. Venketrama Raja
P.V. Sri Sandhya Raju	Daughter of P.R. Venketrama Raja
Ramaraju	Son in Law of P.R. Venketrama Raja
Saradha Deepa	Sister of P.R. Venketrama Raja
Nalina Ramalakshmi	Sister of P.R. Venketrama Raja

(e) Companies over which KMP/Relatives of KMP exercise significant influence

Ramco Company	R. Sudarsanam & Co
Gowrihouse Metal Works LLP	Gowri Shankar Screws
Timeous, USA	Lotus Knitting Mills
Sudarasana Farms Private Limited	Rajapalayam Farms Private Limited
Ramco Private Limited	Sri Sandhya Farms (India) Private Limited
Ramamandiram Agricultural Estate Private Limited	Nalina Agricultural Farms Private Limited
Sri Saradha Deepa Farms Private Limited	Sri Nithyalakshmi Farms Private Limited
Nirmala Shankar Farms & Estates Private Limited	Ram Sandhya Farms Private Limited
RCDC Securities and Investments Private Limited	Ramco Management Private Limited
Ramco Agencies Private Limited	Barefoot Dance Company Private Limited
Sound Investment & Leasing Private Limited	Satmala Agro-Farms Private Limited
Bharani Bio-Tech Private Limited	Parimala Chemicals Private Limited
Pranahita Power Generation Private Limited	Barefoot Media & Entertainment Private Limited
The Ramco Cements Limited	Rajapalayam Mills Limited
The Ramaraju Surgical Cotton Mills Limited	Sri Vishnu Shankar Mills Limited
Sandhya Spinning Mill Limited	Rajapalayam Textile Limited
Ramco Systems Limited	Lynks Logistics Limited
Vinvent Chemilab Private Limited	JKR Enterprises Limited
Shri Harini Media Limited	N.R.K.Herbotec Network
Sri Harini Textiles Limited	

(f) Employee Benefit Funds where control exists

Ramco Industries Limited Officers' Superannuation Fund	
Ramco Industries Limited Employees' Gratuity Fund	

(g) Other entities over which there is a significant influence

Smt. Lingammal Ramaraju Shastra Prathishta Trust	The Ramco Cements Limited Educational and Charitable Trust
PACR Sethuramammal Charity Trust	PACR Sethuramammal Charities
Ramco Welfare Trust	PAC Ramasamy Raja Education Charity Trust
Raja Charity Trust	Rajapalayam Rotary Trust
Sri Abhinava Vidyatheertha Seva Trust	Ramco Debate And Research Educational And Charitable Trust
Sastra Prakasika Trust	PAC Ramasamy Raja Centenary Trust
Thangavilas Estate	

5,995.15

4,247.47

NOTES ACCOMPANYING SEPARATE FINANCIAL STATEMENTS FOR THE YEAR ENDED 31ST MARCH, 2023

DISCLOSURE IN RESPECT OF RELATED PARTY TRANSACTIONS (EXCLUDING REIMBURSEMENTS) DURING THE YEAR AND OUTSTANDING BALANCES INCLUDING COMMITMENTS AS AT THE REPORTING DATE: 45

S.No	Nature of Transaction, Name of the Related Party and Relationship	31-03-2023	31-03-2022
1	Sale of Goods		
	Associates		
	The Ramco Cements Limited	-	13.87
	Rajapalayam Mills Limited	2,824.52	575.39
	Companies over which KMP / Relatives of KMP exercise significant influence		
	Rajapalayam Textile Limited	2,471.02	2,510.79
	The Ramaraju Surgical Cotton Mills Limited	719.04	208.97
	Sri Vishnu Shankar Mill Limited	1,109.99	773.38
	Sandhya Spinning Mill Limited	1,185.54	1,617.94
	Sri Harini Textiles Limited	146.52	278.72
	Subsidiary		
	Sri Ramco Roofings Lanka Private Limited	-	3.57
	Total	8,456.63	5,982.63
2	Sale of Machinery		
	Associates		
	The Ramco Cements Limited	9.49	-
	Rajapalayam Mills Limited	17.70	4.17
	Companies over which KMP / Relatives of KMP exercise significant influence		
	Sri Vishnu Shankar Mill Limited	0.35	-
	Sandhya Spinning Mill Limited	-	0.59
	Total	27.54	4.76
3	Purchase of Goods		
	Associates		
	The Ramco Cements Limited	1,198.82	1,492.97
	Rajapalayam Mills Limited	1,179.20	538.48
	Companies over which KMP / Relatives of KMP exercise significant influence		
	The Ramaraju Surgical Cotton Mills Limited	-	1181.25
	Rajapalayam Textile Limited	67.52	106.35
	Sri Vishnu Shankar Mill Limited	625.93	1,871.30
	Sandhya Spinning Mill Limited	1,042.26	708.29
	Vinvent Chemilab Private Limited	56.47	48.59
	Gowrihouse Metal Works LLP	0.03	0.68
	Other entities over which there is a significant influence		
	PACR Sethuramammal Charity Trust	77.24	47.24
			-

Total

S.No	Nature of Transaction, Name of the Related Party and Relationship	31-03-2023	31-03-202
4	Services Received		
	Associates		
	Rajapalayam Mills Limited	14.65	169.1
	Companies over which KMP / Relatives of KMP exercise significant influence		
	Rajapalayam Textile Limited	3.43	8.7
	Sri Vishnu Shankar Mill Limited	0.61	62.0
	Sandhya Spinning Mill Limited	0.17	0.0
	Other entities over which there is a significant influence		
	Raja Charity Trust	1,273.75	1,114.1
	Total	1,292.61	1,354.1
5	Services Rendered		
	Associates		
	Rajapalayam Mills Limited	311.26	147.2
	Companies over which KMP / Relatives of KMP exercise significant influence		
	Rajapalayam Textile Limited	13.05	0.2
	Sri Vishnu Shankar Mill Limited	48.02	51.3
	The Ramaraju Surgical Cotton Mills Limited	-	0.2
	Sandhya Spinning Mill Limited	53.51	86.
	Other entities over which there is a significant influence		
	PACR Educational Charity Trust	24.93	
	Total	450.77	285.0
6	Services Rendered - Royalty		
	Subsidiary		
	Sri Ramco Lanka Private Limited	898.46	1,541.4
	Sri Ramco Roofings Lanka Private Limited	739.19	1,493.6
	Total	1,637.65	3,035.0
7	Services Received - Software Related Services		
	Associates		
	Ramco Systems Limited	81.85	316.5
	Total	81.85	316.5
8	Services Received - Advertisement		
	Companies over which KMP / Relatives of KMP exercise significant influence		
	Shri Harini Media Limited.	5.15	4.
	Total	5.15	4.7
9	Services Received - Manpower Supply		
	Other entities over which there is a significant influence		
	Raja Charity Trust	376.43	213.9
	Total	376.43	213.9

S.No	Nature of Transaction, Name of the Related Party and Relationship	31-03-2023	31-03-2022
10	Services Received - Aircraft Charter Services		
	Other entities over which there is a significant influence		
	Madurai Trans Carrier Limited	430.36	413.55
	Total	430.36	413.55
11	Leasing Arrangements - Rent Received		
	Associates		
	The Ramco Cements Limited	12.55	12.74
	Other entities over which there is a significant influence		
	Sri Abhinava Vidhyatheertha Seva Trust	0.04	0.04
	Companies over which KMP / Relatives of KMP exercise significant influence		
	JKR Enterprises	2.16	2.12
	Total	14.75	14.90
12	Leasing arrangement - Rent Received on Spares		
	Associates		
	Rajapalayam Mills Limited	3.54	1.39
	Companies over which KMP / Relatives of KMP exercise significant influence		
	Rajapalayam Textile Limited	1.85	0.0
	The Ramaraju Surgical Cotton Mills Limited	0.01	0.0
	Sri Vishnu Shankar Mill Limited	0.13	0.3
	Sandhya Spinning Mill Limited	1.57	1.04
	Total	7.10	2.79
13	Leasing arrangement - Rent on Store Material Paid		
	Associates		
	Rajapalayam Mills Limited	8.92	8.94
	Companies over which KMP / Relatives of KMP exercise significant influence		
	Rajapalayam Textile Limited	0.01	0.02
	Sri Vishnu Shankar Mill Limited	11.35	11.15
	Sandhya Spinning Mill Limited	1.02	0.08
	Total	21.30	20.19
14	Leasing Arrangements - Rent & Amenities Paid		
	Associates		
	The Ramco Cements Limited	8.83	20.96
	Subsidiary		
	Sri Ramco Lanka Private Limited	0.36	0.5
	Total	9.19	21.47

NOTES ACCOMPANYING SEPARATE FINANCIAL STATEMENTS FOR THE YEAR ENDED 31ST MARCH, 2023

S.No	Nature of Transaction, Name of the Related Party and Relationship	31-03-2023	31-03-2022
15	Share of Expenses received		
	Associates		
	The Ramco Cements Limited	5.54	6.66
	Rajapalayam Mills Limited	0.75	0.48
	Ramco Systems Limited	13.15	11.25
	Companies over which KMP / Relatives of KMP exercise significant influence		
	Sandhya Spinning Mill Limited	50.39	-
	Total	69.83	18.39
16	Share of Expenses Paid		
	Associates		
	The Ramco Cements Limited	53.09	50.63
	Rajapalayam Mills Limited	87.32	67.19
	Companies over which KMP / Relatives of KMP exercise significant influence		
	Sandhya Spinning Mill Limited	-	18.98
	Total	140.41	136.80
17	Expenses Related to Carbon Credit		
	Associates		
	The Ramco Cements Limited	-	8.15
	Total	-	8.15
18	Carbon Credit Receipt		
	Associates		
	The Ramco Cements Limited	-	31.70
	Total	-	31.70
19	Dividend received		
	Associates		
	The Ramco Cements Limited	1,514.27	-
	Rajapalayam Mills Limited	1.49	0.74
	Subsidiary		
	Sri Ramco Lanka Private Limited	-	2,147.63
	Sri Ramco Roofings Lanka Private Limited	-	14.12
	Total	1,515.76	2,162.49

S.No	Nature of Transaction, Name of the Related Party and Relationship	31-03-2023	31-03-2022
20	Dividend Paid		
	Associates		
	The Ramco Cements Limited	133.73	
	Rajapalayam Mills Limited	84.02	
	Companies over which KMP / Relatives of KMP exercise significant influence		
	The Ramaraju Surgical Cotton Mills Limited	1.36	
	RCDC Securities and Investments Private Limited	0.43	
	Ramco Management Private Limited	18.99	
	Ramco Industrial and Technologies services Private Limited	0.90	
	Ramco Private Limited	0.40	
	Ramco Agencies Private Limited	0.22	
	Key Managerial Personnel (Other than Sitting Fees)		
	P.R. Venketrama Raja, Chairman	62.21	
	P.V.Abinav Ramasubramaniam Raja, Managing Director	0.40	
	Shri.Prem G Shanker	0.11	
	Total	302.77	
21	Remuneration to Key Managerial Personnel (Other than Sitting Fees)		
	P.V.Abinav Ramasubramaniam Raja, Managing Director	515.71	828.59
	Shri.Prem G Shanker, Chief Executive Officer	503.85	350.1
	K. Sankaranarayanan, Chief Financial Officer	98.63	85.6
	S. Balamurugasundaram, Company Secretary & Legal Head	46.88	39.80
	Total	1,165.07	1,304.12
22	Sitting Fees to Key Managerial Personnel		
	P.R. Venketrama Raja, Chairman	9.40	8.0
	P.V.Abinav Ramasubramaniam Raja, Managing Director	4.60	3.20
	S.S. Ramachandra Raja	4.20	3.20
	N.K. Shrikantan Raja	5.80	4.80
	R.S.Agarwal	9.20	8.8
	V.Santhanaraman	9.60	9.20
	Justice Chitra Venkataraman (Retd.)	8.00	7.6
	Ajay Bhaskar Baliga	8.60	4.00
	Suresh Subramaniam	-	0.80
	Total	59.40	49.60

N

NOTES ACCOMPANYING SEPARATE FINANCIAL STATEMENTS FOR THE YEAR ENDED 31ST MARCH, 2023

S.No	Nature of Transaction, Name of the Related Party and Relationship	31-03-2023	31-03-2022
23	Interest Received		
	Subsidiary		
	Sri Ramco Lanka Private Limited	159.71	
	Sri Ramco Roofings Lanka Private Limited	164.98	
	Sudharsanam Investments Limited	10.44	7.5
	Associates		
	Lynks Logistics Limited	79.73	33.8
	Total	414.86	41.3
24	Interest Paid		
	Key Managerial Personnel		
	P.V.Abinav Ramasubramaniam Raja, Managing Director	1.99	4.4
	Total	1.99	4.4
25	Loans Paid / (Received) - Transaction during the period		
	Subsidiary		
	Sudharsanam Investments Limited	(58.50)	8.8
	Key Managerial Personnel		
	P.V.Abinav Ramasubramaniam Raja, Managing Director	2.72	64.8
	Total	(55.78)	73.7
26	Purchase of Shares		
	Associates		
	Lynks Logistics Limited	-	950.9
	Ramco Systems Limited	4,500.00	
	Rajapalayam Mills Limited- Rights Issue	60.39	120.7
	Rajapalayam Mills Limited- Purchase of The Ramco Cements Ltd., Shares	-	1,001.9
	Key Managerial Personnel		
	Purchase of The Ramco Cements Ltd., Shares from Shri P.R. Venketrama Raja	-	1,468.4
	Relative of Key Managerial Personnel		
	Purchase of The Ramco Cements Ltd., Shares from Smt.Saradha Deepa	-	2,590.8
	Total	4,560.39	6,133.0
27	Contribution to Superannuation Fund / Gratuity Fund		
	Employee Benefit Funds where Control Exists		
	Ramco Industries Limited Officers' Superannuation Fund	32.56	33.6
	Ramco Industries Limited Employees' Gratuity Fund	47.11	151.9
	Total	79.67	185.6

150

S.No	Nature of Transaction, Name of the Related Party and Relationship	31-03-2023	31-03-2022				
1	Receivables						
	Subsidiary						
	Sri Ramco Lanka Private Limited	240.37	1,160.80				
	Sri Ramco Roofings Lanka Private Limited	236.42	1,139.23				
	Total	476.79	2,300.03				
2	Payables	i					
	Other entities over which there is a significant influence						
	Raja Charity Trust	18.96	156.00				
	PACR Sethuramammal Charity Trust	5.69	3.1				
	Companies over which KMP / Relatives of KMP exercise significant influence						
	Vinvent Chemilab Private Limited	1.41	3.4				
	Total	26.06	162.6				
3	Other Financial Liabilities						
	Associates						
	The Ramco Cements Limited	5.34	5.3				
	Key Managerial Person						
	P.V.Abinav Ramasubramaniam Raja, Managing Director	-	0.7				
	Total	5.34	6.0				
4	Other Non-Current Assets						
	Associates - Advance paid						
	The Ramco Cements Limited- Advance paid against purchases of Land	105.42					
	Other Financial Assets (Current)						
	The Ramco Cements Limited- Rent Advance paid	-	8.4				
	Total	105.42	8.4				
5	Corporate Guarantees given to lenders of Related parties						
	Companies over which KMP / Relatives of KMP exercise significant influence						
	Sri Harini Textiles Limited	4,629.00	4,629.0				
	Total	4,629.00	4,629.0				
6	Maximum amount of loans and advances outstanding during the year						
	Subsidiary						
	Sudharsanam Investments Limited	236.96	234.42				
	Associates	I					
	The Ramco Cements Limited	105.42	8.4				
	Lynks Logistics Limited	1,060.00	1,033.8				
	Total	1,402.38	1,276.63				

NOTES ACCOMPANYING SEPARATE FINANCIAL STATEMENTS FOR THE YEAR ENDED 31ST MARCH, 2023

S.No	Nature of Transaction, Name of the Related Party and Relationship	31-03-2023	31-03-2022
7	Loan outstanding during the year		
	Subsidiary		
	Sudharsanam Investments Limited	175.73	234.23
	Associates	· · · · · · · · · · · · · · · · · · ·	
	Lynks Logistics Limited	1,000.00	1,000.00
	Total	1,175.73	1,234.23

Note:

- a. The above figures are inclusive of all applicable taxes.
- b. The above outstanding balances at the respective reporting dates are unsecured and settlement occurs in cash or through provision of goods / services, in case of unadjusted advances.

Disclosure of Key Management Personnel compensation in total and for each of the following categories	₹ in Lakhs
---	------------

Particulars	31-03-2023	31-03-2022
Short - Term Benefits (1)		
Defined Contribution Plan (2)	1,169.67	1,307.32
Defined Benefit Plan / Other Long-term benefits(3)		
Total	1,169.67	1,307.32

1. It includes bonus, sitting fees, and value of perquisites.

- 2. It includes contribution to Provident fund and Superannuation fund.
- 3. As the liability for gratuity and compensated absences are provided on actuarial basis for the Company as a whole, amounts accrued pertaining to key managerial personnel are not included above.

46 DISCLOSURE OF FAIR VALUE MEASUREMENTS

The fair values of financial assets and liabilities are determined at the amount at which the instrument could be exchanged in a current transaction between willing parties, other than in a forced or liquidation sale. Fair value of cash and short-term deposits, trade and other short term receivables, trade payables, other current liabilities, short term loans from banks and other financial instruments approximate their carrying amounts largely due to their short term maturities of these instruments.

Financial Instruments by category

₹ in Lakhs

Particulars	Amortised Cost	FVTPL	FVTOCI	Carrying Amount	Fair Value
As at 31-03-2023	· · ·	·	·	·	
Financial Assets					
Other Investments	4,481.01	(0.30)	(4,266.42) *	214.29	214.29
Loans and Advances	1,175.73	-	-	1,175.73	1,175.73
Trade Receivables	6,081.76	-	-	6,081.76	6,081.76
Cash and Bank Balances	881.48	-	-	881.48	881.48
Other Financial Assets	1,030.55	-	-	1,030.55	1,030.55
Financial Liabilities	· · ·		·	·	
Borrowings	30,794.47	-	-	30,794.47	30,794.47
Trade Payables	2,267.52	-	-	2,267.52	2,267.52
Other Financial Liabilities	8,006.29	-	-	8,006.29	8,006.29

					₹ In Lakhs	
Particulars	Amortised Cost	FVTPL	FVTOCI	Carrying Amount	Fair Value	
As at 31-03-2022						
Financial Assets						
Other Investments	4,673.03	3.01	(195.04)	4,481.01	4,481.01	
Loans and Advances	1,234.23	-	-	1,234.23	1,234.23	
Trade Receivables	11,033.51	-	-	11,033.51	11,033.51	
Cash and Bank Balances	654.70	-	-	654.70	654.70	
Other Financial Assets	937.71	-	-	937.71	937.71	
Financial Liabilities						
Borrowings	22,387.37	-	-	22,387.37	22,387.37	
Trade Payables	3,021.68	-	-	3,021.68	3,021.68	
Other Financial Liabilities	8,715.14	-	-	8,715.14	8,715.14	

* Indicates net amount of FVTOCI - ₹ 542.06 Lakhs and Equity share sold - ₹ 4,808.48 Lakhs

Fair value hierarchy

The Company uses the following hierarchy for determining and disclosing the fair value of financial instruments by valuation technique:

Level 1 : Quoted (Unadjusted) prices in active markets for identical assets or liabilities.

- Level 2 : Other techniques for which all inputs which have a significant effect on the recorded fair value are observable, either directly or indirectly.
- Level 3 : Techniques which use inputs that have a significant effect on the recorded fair value that are not based on observable market data.

The details of financial instruments that are measured at fair value on recurring basis are given below: ${
m \ }$ ${
m \ }$ In

₹ In Lakhs	
------------	--

Particulars	Level 1	Level 2	Level 3	Total
Financial Instruments at FVTOCI		· ·		
Investments in listed equity securities				
As at 31-03-2023	(542.06)	-	-	(542.06)
As at 31-03-2022	(195.04)	-	-	(195.04)
Actuarial Values	· · ·	·	·	
As at 31-03-2023	-	-	106.52	106.52
As at 31-03-2022	-	-	(5.03)	(5.03)
Financial Instruments at FVTPL	· · ·	·	·	
Investment in mutual funds				
As at 31-03-2023	(0.30)	-	-	(0.30)
As at 31-03-2022	3.01	-	-	3.01
Foreign exchange forward contracts	· · ·	·	· ·	
As at 31-03-2023	-	-	-	-
As at 31-03-2022	-	(6.02)	-	(6.02)

Valuation techniques used to determine the fair value

The significant inputs used in the fair value measurement categorized within the fair value hierarchy are given below:

Nature of Financial Instrument	Valuation Technique	Remarks
Investment in Listed securities / Mutual Funds	Market Value	Closing Price as at 31 st March in Stock Exchange
Investment in Unlisted securities	Adjusted Net Assets	Net Assets plus Cost Savings in operations of business based on Discounted cash flow method
Foreign exchange forward contracts	Mark to Market	Based on MTM valuations provided by the Banker
Financial Guarantee Obligation	Differential Interest Rate	Interest rates quote have been obtained from the Banker

47 FINANCIAL RISK MANAGEMENT

The Board of Directors (BOD) has overall responsibility for the establishment and oversight of the Company's risk management framework and thus established a risk management policy to identify and analyses the risk faced by the Company. Risk Management systems are reviewed by the BOD periodically to reflect changes in market conditions and the Company's activities. The Company through its training and management standards and procedures develop a disciplined and constructive control environment in which all employees understand their roles and obligations. The Audit Committee oversees how management framework. The Audit committee is assisted in the oversight role by Internal Audit. Internal Audit undertakes reviews of the risk management controls and procedures, the results of which are reported to the Audit Committee.

The Company has the following financial risks:

Categories of Risk	Nature of Risk
Credit Risk	Receivables
	Financial Instruments and Cash deposits
Liquidity Risk	Fund Management
Market Risk	Foreign Currency Risk
	Cash flow and fair value interest rate risk

The Board of Directors regularly reviews these risks and approves the risk management policies, which covers the management of these risks:

Credit Risk

Credit Risk is the risk of financial loss to the Company if the customer or counterparty to the financial instruments fails to meet its contractual obligations and arises principally from the Company's receivables, treasury operations and other operations that are in the nature of lease.

Receivables

The Company's exposure to credit risk is influenced mainly by the individual characteristic of each customer. The Company extends credit to its customers in the normal course of business by considering the factors such as financial reliability of customers. The Company evaluates the concentration of the risk with respect to trade receivables as low, as its customers are located in several jurisdictions and operate in largely independent markets. The Company maintains adequate security deposits from its customers in case of wholesale and retail segment. The exposures with the Government are generally unsecured but they are considered as good. However, unsecured credits are extended based on creditworthiness of the customers on case to case basis.

Trade receivables are written off when there is no reasonable expectation of recovery, such as a debtor declaring bankruptcy or failing to engage in a repayment plan with the company and where there is a probability of default, the company creates a provision based on Expected Credit Loss for trade receivables under simplified approach as below:

				₹ In Lakhs
As at 31-03-2023	Building products	Textile Division	Windmill	Total
Gross carrying amount	5,341.05	1,168.54	174.64	6,684.23
Expected Loss Rate	9.59%	0.00%	51.56%	9.01%
Expected Credit Losses	512.45	-	90.02	602.47
Carrying amount of trade receivables net of impairment	4,828.60	1,168.54	84.62	6,081.76

As at 31-03-2022	Building Products	Textile Division	Windmill	Total
Gross carrying amount	6,489.39	4,977.88	114.81	11,582.08
Expected Loss Rate	6.47%	0.65%	84.13%	4.74%
Expected Credit Losses	419.78	32.18	96.60	548.56
Carrying amount of trade receivables net of impairment	6,069.60	4,945.70	18.21	11,033.51

Financial Instruments and Cash deposits

Investments of surplus funds are made only with the approved counterparties. The Company is presently exposed to counter party risk relating to short term and medium term deposits placed with banks, and also investments made in mutual funds. The Company places its cash equivalents based on the creditworthiness of the financial institutions.

Liquidity Risk

Liquidity Risks are those risk that the Company will not be able to settle or meet its obligations on time or at reasonable price. In the management of liquidity risk, the Company monitors and maintains a level of cash and cash equivalents deemed adequate by the management to finance the company's operations and to mitigate the effects of fluctuations in cash flows.

Fund Management

Due to the dynamic nature of the underlying business, the Company aims at maintaining flexibility in funding by keeping both committed and uncommitted credit lines available. The Company has laid well defined policies and procedures facilitated by robust information system for timely and qualitative decision making by the management including its day to day operations.

Financial arrangements

The Company has access to the following undrawn borrowing facilities: ₹ In Lakhs

Particulars	31-03-2023	31-03-2022
Expiring within one year		
Bank Overdraft and other facilities	38,980.42	30,918.01
Term Loans	3,812.21	-
Expiring beyond year		
Term Loans	-	-

NOTES ACCOMPANYING SEPARATE FINANCIAL STATEMENTS FOR THE YEAR ENDED 31ST MARCH, 2023

Nature of Financial Liability	< 1 Year	1 - 5 Years	>5 years	Total
As at 31-03-2023				
Borrowings from Banks	27,730.94	3,063.53	-	30,794.47
Trade payables	2,267.52	-	-	2,267.52
Security Deposits payable	3,427.43	-	-	3,427.43
Other Financial Liabilities (Incl. Interest)	4,578.86	-	-	4,578.86
As at 31-03-2022	· · ·	·		
Borrowings from Banks	20,915.33	1,472.04	-	22,387.37
Trade payables	3,021.68	-	-	3,021.68
Security Deposits payable	3,398.18	-	-	3,398.18
Other Financial Liabilities (Incl. Interest)	5,316.96	-	-	5,316.96

Foreign Currency Risk

The Company's exposure in USD and other foreign currency denominated transactions in connection with import of raw material, capital goods and spares, besides exports of finished goods and borrowings in foreign currency, gives rise to exchange rate fluctuation risk. The Company has following policies to mitigate this risk:

Decisions regarding borrowing in Foreign Currency and hedging thereof, (both interest and exchange rate risk) and the quantum of coverage is driven by the necessity to keep the cost comparable. Foreign Currency loans, imports and exports transactions are hedged by way of forward contract after taking into consideration the anticipated Foreign exchange inflows/outflows, timing of cash flows, tenure of the forward contract and prevailing Foreign exchange market conditions.

The Company's exposure to foreign currency risk (un-hedged) as detailed below:

Currency	Trade Payables	Trade and other Receivables	Balance with Banks	Foreign Currency Loan
USD in Millions				
As at 31-03-2023	0.10	0.76	0.53	-
As at 31-03-2022	0.11	6.50	-	3.59

Risk sensitivity on foreign currency fluctuation

Foreign Currency	31-03	-2023	31-03-2022	
	1 % Increase	1% decrease	1% increase	1% decrease
USD	7.01	(7.01)	77.29	(77.29)

Cash flow and fair value interest rate risk

Interest rate risk arises from long term borrowings with variable rates which exposed the company to cash flow interest rate risk. The Company's fixed rate borrowing are carried at amortized cost and therefore are not subject to interest rate risk as defined in Ind AS 107 since neither the carrying amount nor the future cash flows will fluctuate because of the change in market interest rates. The Company is exposed to the evolution of interest rates and credit markets for its future refinancing, which may result in a lower or higher cost of financing, which is mainly addressed through the management of the fixed/floating ratio of financial liabilities. The Company constantly monitors credit markets to strategize a well-balanced maturity profile in order to reduce both the risk of refinancing and large fluctuations of its financing cost. The Company believes that it can source funds for both short term and long term at a competitive rate considering its strong fundamentals on its financial position. Sensitivity on interest rate fluctuation.

Interest rate risk exposure

Particulars	31-03-2023	31-03-2022
Variable rate borrowings	26,134.64	19,737.69
Fixed rate borrowings	4,659.83	2,649.68

The Company does not have any interest rate swap contracts.

Sensitivity on Interest rate fluctuation

Total Interest Cost works out to	31-03-2023	31-03-2022
1% Increase in Interest Rate	1,925.34	435.04
1% Decrease in Interest Rate	1,415.03	283.81

48 CAPITAL MANAGEMENT

For the purpose of the Company's capital management, capital includes issued equity share capital and all other equity reserves attributable to the equity holders of the Company. The primary objective of the Company's capital management is to maximize the shareholders' wealth.

The Company manages its capital structure and makes adjustments in the light of changes in economic conditions and the requirements of the financial covenants. The Company monitors capital using a gearing ratio, which is net debt divided by total capital plus Debt.

Particulars	31-03-2023	31-03-2022
Long Term Borrowings	3,063.53	1,472.04
Current maturities of Long term borrowings	1,596.30	1,177.64
Short Term Borrowings	26,134.64	19,737.69
Less: Cash and Cash Equivalents	881.48	654.70
Net Debt (A)	29,912.99	21,732.67
Equity Share Capital	868.09	866.63
Other Equity	1,09,619.35	99,837.74
Total Equity (B)	1,10,487.44	1,00,704.37
Total Capital Employed (C) = (A) + (B)	1,40,400.43	1,22,437.04
Capital Gearing Ratio (A) / (C)	21.31%	17.75%

In order to achieve this overall objective, the Company's capital management, amongst other things, aims to ensure that it meets financial covenants attached to the interest-bearing loans and borrowings that define capital structure requirements. There have been no breaches in the financial covenants of any interest-bearing loans/borrowing. The Company has been consistently focusing on reduction in long term borrowings. There are no significant changes in the objectives, policies or processes for managing capital during the years ended 31-03-2023 and 31-03-2022.

49 PROJECT REVENUE RECOGNITION

Contract revenue from Project activity on fixed price contracts is recognized when the outcome of the contract is ascertained reliably, contract revenue is recognized at cost of work performed on the contract plus proportionate margin, using percentage of completion method. Percentage of completion is determined based on work certified by the customer.

Disclosure as per Indian Accounting Standard - 11 in respect of projects in progress

[a] Contract Revenue during the year ₹ 72.30 Lakhs [PY: ₹ 217.02 Lakhs]

₹ in Lakhs

₹ in Lakhs

- [b] Aggregate amount of cost incurred ₹ 65.00 Lakhs [PY: ₹ 201.33 Lakhs] and recognised profit ₹ 7.30 Lakhs [PY: ₹ 15.69 Lakhs] (less recognised losses) to date
- [c] Advances received [Outstanding] ₹ 27.75 Lakhs [PY: ₹ 26.73 Lakhs]
- [d] Retention Money [Outstanding] ₹ 31.29 Lakhs [PY: ₹ 31.12 Lakhs]*
- [e] Gross Amount due from Customers for Contract Work [including Retention at (d) above] ₹ 40.07 Lakhs [PY: ₹ 92.56 Lakhs]
- [f] Gross Amount due to Customers for Contract Work [other than advances at (c) above] Nil
- [g] Unbilled revenue Nil

* Retention Money [Outstanding] is after adjusting amounts released against furnishing of Bank Guarantees.

Unbilled Revenue represents revenue recognised based on percentage of completion method over and above the amount due from the customers as per the agreed payment plans.

50 ADDITIONAL REGULATORY INFORMATION AS REQUIRED UNDER COMPANIES ACT 2013 / INDIAN ACCOUNTING STANDARDS

a. Trade Payables Ageing Schedule

Outstanding for following periods from the due of payments Particulars Not Due < 1 Year 1 - 2 Years 2 - 3 Years > 3 Years Total As at 31-03-2023 MSME 75.67 333.37 0.41 409.46 (i) -_ (ii) Others 1,524.63 302.05 16.63 0.11 14.65 1,858.06 (iii) Disputed Dues MSME -_ **Disputed Dues - Others** (iv) 377.72 Total 1,858.00 17.04 0.11 14.65 2,267.52 As at 31-03-2022 310.56 166.60 0.07 477.24 (i) MSME 1,987.17 537.61 0.06 0.76 18.84 2,544.44 (ii) Others Disputed Dues MSME _ _ -(iii) ---------(iv) **Disputed Dues - Others** 2,297.73 704.20 0.06 0.76 Total 18.92 3,021.68

b. Capital Work-in-Progress Ageing Schedule

₹ in Lakhs

₹ in Lakhs

Particulars		Total			
Particulars	< 1 Year	1 - 2 Years	2 - 3 Years	> 3 Years	IOTAI
As at 31-03-2023	986.85	93.94	47.99	-	1,128.78
As at 31-03-2022	1,685.40	49.80	-	-	1,735.20

Note: The Company do not have any projects whose activity has been suspended.

c. Completion schedule for Capital Work-in-Progress whose completion is overdue or cost exceeded as per the original plan. ₹ in Lakhs

Particulars	To be Completed in					
	< 1 Year	1-2 Years	2-3 Years	> 3 Years		
As at 31-03-2023						
Modernisation of Building Products Division	830.35	2.45	-	-		
Modernization of Textile Division	295.99	-	-	-		
Total	1,126.34	2.45	-	-		
As at 31-03-2022						
Additional Line, Arakkonam Division	779.59	-	-	-		
Modernisation of Building Products Division	481.68	398.26	-	-		
Modernization of Textile Division	75.67	-	-	-		
Total	1,336.94	398.26	-	-		

d. Trade Receivables Ageing Schedule

₹ in Lakhs

	Outsta	nding for fo	llowing peri	ods from du	e date of pa	ayment	
Particulars	Not Due	Less than 6 months	6 month - 1 Year	1 - 2 years	2 - 3 Years	> 3 Years	Total
As at 31-03-2023							
Undisputed Trade Receivables - Considered Good	5,469.75	481.35	84.25	42.37	3.80	0.24	6,081.76
Undisputed Trade Receivables - which has significant increase in Credit Risk	331.32	21.88	1.40	1.34	0.29	90.07	446.30
Disputed Trade Receivables - Considered Good	-	-	-	-	-	-	-
Disputed Trade Receivables - which has significant increase in Credit Risk	-	-	28.16	19.88	65.18	42.95	156.17
Total	5,801.07	503.23	113.81	63,59	69.27	133.26	6,684.23
As at 31-03-2022							
Undisputed Trade Receivables - Considered Good	8,579.18	1,480.28	749.11	224.93	-0.00	0.00	11,033.51
Undisputed Trade Receivables - which has significant increase in Credit Risk	-	185.13	76.52	57.23	0.00	96.60	415.48
Disputed Trade Receivables - Considered Good	-	-	-	-	-	-	-
Disputed Trade Receivables - which has significant increase in Credit Risk	-	-	6.77	53.10	34.51	38.71	133.08
Total	8,579.18	1,665.42	832.40	335.26	34.51	135.31	11,582.07

e. Unbilled Revenue Ageing Schedule

The Company do not have any such transaction.

f. Undisclosed Income

The Company do not have any transaction which are not recorded in the books of accounts that has been surrendered or disclosed as income in the tax assessments under the Income Tax Act, 1961 during any of the years.

g. CSR Disclosure:

Disclosure has been given in (Note no:34(b) and (c)) of note on accounts.

h. Compliance with approved Scheme(s) of arrangements.

The Company do not have any such approved Scheme(s) of arrangements.

i. Relationship with Struck off Companies

The Company did not have any transactions with Companies struck off under Section 248 of Companies Act, 2013 or Section 560 of Companies Act, 1956 considering the information available with the Company.

j. Details of Crypto Currency or Virtual Currency

The Company did not trade or invest in Crypto Currency or virtual currency during the financial year.

bisclosure on loans / advance to directors / KMP / related parties:
 Disclosure has given in note on accounts (Note no:9(a) and (b)) as per the Schedule III.

I. Benami Property

The Company did not have any Benami property, where any proceeding has been initiated or pending against the Company for holding any Benami property.

- m. The Company has neither advanced or loaned or invested, nor received any fund, to or from, any other persons or entities including foreign entities (intermediaries) with the understanding that the intermediary shall:
 - i. Directly or indirectly lend or invest in other persons or entities identified in any manner whatsoever by or on behalf of the company or
 - ii. Provide any guarantee, security or the like to or on behalf of the ultimate beneficiaries.

51 KEY FINANCIAL RATIOS

	Particualrs	UoM	31-03-2023	31-03-2022	Variation in %
(a)	Current Ratio	In Multiple	1.48	1.36	9%
(b)	Debt-Equity Ratio	In Multiple	0.28	0.22	27%
(C)	Debt Service Coverage Ratio	In Multiple	4.24	7.79	-46%
(d)	Return on Equity Ratio	In %	10%	11%	-11%
(e)	Inventory Turnover Ratio	In Days	131	111	18%
(f)	Trade receivable Turnover Ratio	In Days	24	32	-23%
(g)	Trade payable Turnover Ratio	In Days	7	10	-27%
(h)	Net Capital Turnover Ratio	In Days	148	133	11%
(i)	Net Profit Ratio	In %	7.2%	8.8%	-19%
(j)	Return on Capital Employed	In %	9.3%	10.0%	-7%
(k)	Return on Investment (Assets)	In %	6.53%	7.40%	-12%

Formula adopted for above Ratios:

- (a) Current Ratio = Total Current Assets / Total Current Liabilities
- (b) Debt-Equity Ratio = Total Debt / Total Equity
- (c) Debt Service Coverage Ratio = (EBITDA Current Tax) / (Principal Repayment + Gross Interest)
- (d) Return on Equity Ratio = Total Comprehensive Income / Average Total Equity
- (e) Inventory Turnover Ratio = (Average Inventory days) = 365 / (Net Revenue / Average Inventories)
- (f) Trade receivable Turnover Ratio = (Average Receivables days) = 365 (Net Revenue / Average Trade receivables)
- (g) Trade payable Turnover Ratio = (Average Payables days) = 365 (Net Revenue / Average Trade payables)
- (h) Net Capital Turnover Ratio = (Inventory Turnover Ratio + Trade Receivable Turnover Ratio Trade Payable Ratio)

₹ in Lakhs

NOTES ACCOMPANYING SEPARATE FINANCIAL STATEMENTS FOR THE YEAR ENDED 31ST MARCH, 2023

- (i) Net Profit Ratio = Net Profit / Total Income
- (j) Return on Capital Employed = (Total Comprehensive Income + Interest) / (Average of (Equity + Total Debt))
- (k) Return on Investment (Assets) = Total Comprehensive Income / Average Total Assets

Reasons for Variation if more than 25%

The increase in Debt-Equity Ratio by 27% from 0.22 times in previous year to 0.28 times in current year is mainly due to increased borrowing.

The decline in Debt-Service Coverage Ratio by 46% from 7.79 times in previous year to 4.26 times in current year is mainly due to Lower profits higher interest rate and increased borrowings.

The decline in Trade Payable Turnover Ratio by 27% from 32 days to 24 days is due to operational efficiency.

52 DISCLOSURES ON LEASES

COMPANY AS A LESSEE

Nature of leasing activities

The Company has entered into operating lease on certain assets i.e land and building. Lease rentals are determined based on agreed terms. There is escalation clause in certain lease agreements after a specified period and no restriction imposed by the lease arrangements.

Maturity analysis of lease liabilities			
Particulars	31-03-2023	31-03-2022	
Not later than one year	20.97	19.98	
One to five years	94.92	90.40	
More than five years	308.50	334.00	
Total Undiscounted lease liabilities as at 31st March	424.39	444.38	

Other disclosures as required by Ind AS 116

31-03-2022 Particulars 31-03-2023 Depreciation charge for Right-of-use asset 5.18 5.18 Interest on lease liabilities 18.85 18.90 Expenses relating to short-term leases 185.91 175.11 Income from sub-leasing right-of-use assets Total cash outflow for leases including principal and interest 19.98 19.02 Additions to Right-of-use assets upon transition to Ind AS 116 Carrying amount of Right-of-use assets at 31st March 237.34 238.39

Notes:-

a) Depreciation charge for Right-of-Use Asset include capitalized portion of ₹ 237.34 Lakhs (PY: ₹ 238.39 Lakhs) and Interest on lease liabilities include capitalized portion of ₹ 18.85 Lakhs (PY: ₹ 18.90 Lakhs).

b) Expenses relating to Short-term lease include leases whose lease term ends within 12 months and leases whose non-cancellable period is less than 12 months, irrespective of the actual tenure agreed as per the arrangement.

COMPANY AS A LESSOR

The Company has not entered into operating leases i.e Land & Building and into any Finance leases.

53 PRE-OPERATIVE EXPENSES AND FINANCE COST RECOGNIZED IN THE CARRYING AMOUNT OF AN ITEM OF PROPERTY, PLANT AND EQUIPMENT IN THE COURSE OF ITS CONSTRUCTION, INCLUDED IN CAPITAL WORK-IN-PROGRESS - NIL.

54 EVENTS AFTER THE REPORTING PERIOD - DISTRIBUTION MADE AND PROPOSED

₹ in Lakhs

Particulars	31-03-2023	31-03-2022
Cash Dividends on Equity Shares declared and paid	·	
Final dividend for the year ended 31 st March 2022: ₹ 1 (for the year ended 31 st March 2021: Nil)	866.63	
Interim dividend for the year ended 31^{st} March 2023: Nil (for the year ended 31^{st} March 2022: Nil)	-	
TDS on Dividends	-	
Proposed Dividends on Equity Shares	·	
Final dividend for the year ended 31 st March 2023: ₹ 1 per share (for the year ended 31 st March 2022: ₹ 1 per Share)	868.09	866.6

55 THE CODE ON SOCIAL SECURITY, 2020 AND INDUSTRIAL RELATIONS CODE, 2020

The Central Government has published The Code on Social Security, 2020 and Industrial Relations Code, 2020 ("the codes") in the Gazette of India, inter alia, subsuming various existing labour and industrial laws which deals with employees including postemployment period. The effective date of the code and the rules are yet to be notified. The impact of the legislative changes if any will be assessed and recognised post notification of relevant provisions

As required under Ind AS 108, the Segmentwise Revenue, Results and Capital employed are furnished below:-	gmentwise Re	/enue, Resul	ts and Capit	al employed	are furnishec	l below:-				₹ In Lakhs
	Building Products	roducts	Text	Textiles	Windmill	mill	Others	ers	TOTAL	AL
Particulars	Year Ended 31.3.2023	Year Ended 31.3.2022								
1. Revenue/Income from operations										
External Customers	1,08,784.68	94,836.28	20,404.04	20,609.02	1,645.27	1,389.12	1,637.65	3,035.08	1,32,471.64	1,19,869.50
Inter-segment	•			1	(1,465.89)	(1,212.58)			(1,465.89)	(1,212.58)
Total Revenue	1,08,784.68	94,836.28	20,404.04	20,609.02	179.38	176.54	1,637.65	3,035.08	1,31,005.75	1,18,656.92
2. Results:										
Segment results										
Unallocated Corporate Expenses										
Operating Profit/ (Loss)	7,817.69	8,921.12	645.01	3,421.27	975.67	774.18	1,723.24	1,378.82	11,161.61	14,495.39
Interest expenses									1,911.46	853.27
Other Income/ Dividend income									1,573.72	2,206.85
Income Tax - Current Tax									2,177.03	4,609.41
- Deferred									234.55	724.08
- MAT Credit reversal of earlier year									383.79	
- Deferred tax adjustement of Earlier year									(1,985.46)	
Profit from Ordinary activities									10,013.96	10,515.48
Exceptional items									307.48	
Net Profit									10,321.44	10,515.48
3. Other Information:										
Segment Assets	88,825.28	71,892.22	23,510.46	22,604.58	1,574.19	1,518.02	51,648.85	54,662.38	1,65,558.78	1,50,677.20
Unallocated corporate assets										
Total Assets	88,825.28	71,892.22	23,510.46	22,604.58	1,574.19	1,518.02	51,648.85	54,662.38	1,65,558.78	1,50,677.20
Segment Liabilities	12,179.04	12,361.79	9,922.83	8,501.47	394.96	370.73	32,574.51	28,738.84	55,071.34	49,972.83
Unallocated corporate liabilities										
Total Liabilities	12,179.04	12,361.79	9,922.83	8,501.47	394.96	370.73	32,574.51	28,738.84	55,071.34	49,972.83
Capital Expenditure	5,293.95	6,631.26	2,012.95	1,149.70	•		5.14	377.85	7,312.04	8, 158.81
Depreciation	2,410.91	2,267.62	626.24	551.82	110.78	111.19	0.28	0.29	3,148.21	2, 930. 92
Non - cash expenses other than			1							

NOTES ACCOMPANYING SEPARATE FINANCIAL STATEMENTS FOR THE YEAR ENDED 31ST MARCH, 2023

57 The previous period figures have been re-grouped / restated wherever considered necessary.

As per our Report Annexed

For M/s. SRSV & Associates Chartered Accountants Firm Registration No.: 015041S G. CHELLA KRISHNA Partner Membership No.: 210474 UDIN: 23210474BGYKFV4732 Place : Chennai Date : 22nd May, 2023 For M/s. Ramakrishna Raja and Co., Chartered Accountants Firm Registration No.: 005333S C. KESAVAN Partner Membership No.227833 UDIN: 23227833BGWCLL8969 For and on behalf of the Board

P.R. VENKETRAMA RAJA Chairman P.V. ABINAV RAMASUBRAMANIAM RAJA Managing Director PREM G SHANKER Chief Executive Officer K. SANKARANARAYANAN Chief Financial Officer S. BALAMURUGASUNDARAM Company Secretary & Legal Head

INDEPENDENT AUDITOR'S REPORT

To the Members of RAMCO INDUSTRIES LIMITED

Report on the Audit of the Consolidated Financial Statements

Opinion

We have audited the Consolidated financial statements of RAMCO INDUSTRIES LIMITED ("the Holding Company"), and its subsidiaries (collectively referred to as "the Company" or "the Group") and its associates, comprising of the consolidated balance sheet as at 31st March 2023, the consolidated statement of profit and loss, the consolidated cash flow statement for the year then ended, and a summary of the significant accounting policies and other explanatory information ("the consolidated financial statements").

In our opinion and to the best of our information and according to the explanations given to us, the aforesaid consolidated financial statements give the information required by the Act in the manner so required and give a true and fair view in conformity with the accounting principles generally accepted in India, of their consolidated state of affairs of the Company as at March 31, 2023, and the consolidated profit/loss, and its consolidated cash flows for the year ended and consolidated changes in the equity on that date.

Basis for Opinion

We conducted our audit in accordance with the Standards on Auditing (SAs) specified under section 143(10) of the Companies Act, 2013. Our responsibilities under those Standards are further described in the *Auditor's Responsibilities for the Audit of the Consolidated Financial Statements* section of our report. We are independent of the Group in accordance with the *Code of Ethics* issued by Institute of Chartered Accountants of India, and we have fulfilled our other ethical responsibilities in accordance with these requirements and the Code of Ethics. We believe that the audit evidence we have obtained is sufficient and appropriate to provide a basis for our opinion.

Key Audit Matters

Key audit matters are those matters that, in our professional judgement, were of most significance in our audit of the consolidated financial statements of the current period. These matters were addressed in the context of our audit of the consolidated financial statements as a whole, and in forming our opinion thereon, and we do not provide a separate opinion on these matters. We have determined the matters described below to be the key audit matters to be communicated in our report.

S. No.	Key Audit Matter	Auditor's Response
1	Recognition and measurement of deferred taxes The recognition and measurement of deferred tax items requires determination of differences between the recognition and the measurement of assets, liabilities, income and expenses in accordance with the Income Tax Act and other applicable tax laws including application of ICDS and financial reporting in accordance with Ind AS. Assessment of Deferred Tax Assets is done by the management at the close of each financial year taking into account forecasts of future taxable results. We have considered the assessment of deferred tax liabilities and assets as a key matter due to the importance of management's estimation and judgment and the materiality of amounts. (Refer to Note No. 4.4.4, 4.4.5, 4.4.6 and 4.4.7 to the Consolidated Financial Statements)	Principal Audit Procedures The key matter was addressed by performing audit procedures which involved assessment of underlying process and evaluation of internal financial controls with respect to measurement of deferred tax and re-performance of calculations and assessment of the items leading to recognition of deferred tax in light of prevailing tax laws and applicable financial reporting standards. Furthermore we assessed the adequacy and appropriateness of the disclosures in the consolidated financial statements.

S. No.	Key Audit Matter	Auditor's Response
2	 Evaluation of uncertain Tax Position/ Other contingent liabilities The Company has material uncertain tax position in respect of possible or actual taxation disputes, litigations and claims and other contingent liabilities. The provisions are estimated using a significant degree of management judgment in interpreting the various relevant rules, regulations and practices and in considering precedents in various legal forums. (Refer to Note No. 38 to the Separate Financial Statements) 	Principal Audit Procedures The Audit addressed this Key Audit Matter by assessing the adequacy of tax Provisions by reviewing the management' underlying assumptions in estimating the tax provisions and the possible outcome of the disputes. We reviewed the significant litigations and claims and discussed with the Company's legal counsel, externa advisors about their views regarding the likely outcome and magnitude of and exposure to relevant litigation and claims We also reviewed to relevant judgements and the opinion given by the company's advisers, which were relied on by the management for such claims. Furthermore we assessed the adequacy and appropriateness of the disclosures in the Separate financial statements.
3	Existence and impairment of Trade Receivables	Principal Audit Procedures:
5	Trade Receivables are significant to the Company's financial statements. The Collectability of trade receivables is a key element of the company's working capital management, which is managed on an ongoing basis by its management. Due to the nature of the Business and the requirements of customers, various contract terms are in place, there is a risk that the carrying values may not reflective of their recoverable amounts as at the reporting date, which would require an impairment provision. Where there are indicators of impairment, the company undertakes assessment of the recoverability of the amounts. Given the magnitude and inherent uncertainty involved in the judgement, involved in estimating impairment assessment of trade receivables, we have identified this as a key audit matter. (Refer to Note No. 12 to the Consolidated Financial Statements)	We performed audit procedures. We performed audit procedures on the assessment of trade receivables, which included substantive testing of revenue transactions, obtaining trade receivable external confirmations and testing the subsequent payment received. Assessing the impact of impairment on trade receivables requires judgement and we evaluated management's assumptions in determining the provision for impairment of trade receivables, by analyzing the ageing of receivables, assessing significant overdue individual trade receivables and specific local risks, combined with the legat documentations, where applicable. We also reviewed the system of obtaining monthl confirmation from the customers, which are kept in electronic mode by the company. We tested the timing of revenue and trade receivables recognition based on the terms agreed with the customers. We also reviewed, on sample basis, terms of the contract with the customers invoices raised, etc., as a part of our audit procedures. Furthermore we assessed the adequacy and appropriateness of the disclosures in the consolidated financial statements.
4	Evaluation of Carrying value of Non-Current Investments: The Company has Non-Current Investments in unlisted associates and other companies, amounting to ₹ 373.98 Lakhs as at 31 st March 2023 which is 0.12% of the total non-current investments of the company. The Company's investments in associates are accounted using equity method less any impairment. These investments are assessed for impairment when an indicator of impairment exists. The management assess annually the existence of impairment indicators of each unlisted investment and assessed that there is no impairment in the value of such investment as on balance sheet date. The processes and methodologies for valuation and identification of impairment in the value of investments of unlisted companies requires application of significant judgment by the Company. The judgment has to be made with respect to the timing, quantity and estimation of future discounted cash flows of the unlisted entities.	 Principal Audit Procedures: We examined the policies and methodologies used by the management to estimate the carrying value of each investment. We evaluated the assessment techniques for the forecasting the future cash flows and revenue estimates used by the management to assess the future prospect of the investees companies. We examined the report of the valuation experts furnished to us by the management for the valuation of the business to assess the investment value in unlisted companies. We reviewed and compared the estimates made by the management with the externally available industry data.

S. No.	Key Audit Matter	Auditor's Response
	It involves significant estimates and judgment by the management because of the inherent uncertainty involved in forecasting the investee's future performance and discounting future cash flows. We consider the valuation and assessment of impairment in value of such investments to be significant to the audit, because of the materiality of the value of investments in the separate financial statements of the Company and estimates and judgments involved in assessing the various unobservable valuation inputs like estimating the future cash flows. Accordingly, the valuation and assessment of impairment value in such investments of unlisted entities is determined to be key audit matter in our audit of the standalone financials statement. (Refer to Note No. 8 A and 8 B to the Consolidated Financial Statements)	

Information Other than the Consolidated Financial Statements and Auditors' Report Thereon

The Holding Company's management and Board of Directors are responsible for the other information. The other information comprises the information included in the Holding Company's annual report but does not include the financial statements and our auditor's report thereon.

Our opinion on the consolidated financial statements does not cover the other information and we do not express any form of assurance conclusion thereon.

In connection with our audit of the consolidated financial statements, our responsibility is to read the other information and, in doing so, consider whether the other information is materially inconsistent with the consolidated financial statements or our knowledge obtained during the course of our audit or otherwise appears to be materially misstated.

If, based on the work we have performed, we conclude that there is a material misstatement of this other information, we are required to report that fact. We have nothing to report in this regard.

Responsibilities of Management and those charged with Governance for the Consolidated Financial Statements

The Holding Company's Management and Board of Directors are responsible for the preparation and presentation of these consolidated financial statements in term of the requirements of the Companies Act, 2013 that give a true and fair view of the consolidated state of affairs, consolidated profit/loss including other comprehensive income, consolidated statement of changes in equity and consolidated cash flows of the Group including its Associates in accordance with the accounting principles generally accepted in India, including the Accounting Standards specified under section 133 of the Act. The respective Board of Directors of the entities included in the Group and of its associates are responsible for maintenance of adequate accounting records in accordance with the provisions of the Act for safeguarding the assets of the each entity and for preventing and detecting frauds and other irregularities; selection and application of appropriate accounting policies; making judgments and estimates that are reasonable and prudent; and the design, implementation and maintenance of adequate internal financial controls, that were operating effectively for ensuring accuracy and completeness of the accounting records, relevant to the preparation and presentation of the consolidated financial statements that give a true and fair view and are free from material misstatement, whether due to fraud or error, which have been used for the purpose of preparation of the consolidated financial statements by the Directors of the Holding Company, as aforesaid.

In preparing the consolidated financial statements, the respective Management and Board of Directors of the entities included in the Group and of its associates are responsible for assessing the ability of each entity and of its associates to continue as a going concern, disclosing, as applicable, matters related to going concern and using the going concern basis of accounting unless management either intends to liquidate the entity or to cease operations, or has no realistic alternative but to do so.

The respective Board of Directors of the entities included in the Group and of its associates are responsible for overseeing the financial reporting process of each entity.

Auditor's Responsibilities for the Audit of the Consolidated Financial Statements

Our objectives are to obtain reasonable assurance about whether the consolidated financial statements as a whole are free from material misstatement, whether due to fraud or error, and to issue an auditor's report that includes our opinion. Reasonable

assurance is a high level of assurance, but is not a guarantee that an audit conducted in accordance with SAs will always detect a material misstatement when it exists. Misstatements can arise from fraud or error and are considered material if, individually or in the aggregate, they could reasonably be expected to influence the economic decisions of users taken on the basis of these consolidated financial statements.

As part of an audit in accordance with SAs, we exercise professional judgment and maintain professional skepticism throughout the audit. We also:

- Identify and assess the risks of material misstatement of the Consolidated financial statements, whether due to fraud or error, design
 and perform audit procedures responsive to those risks, and obtain audit evidence that is sufficient and appropriate to provide a basis
 for our opinion. The risk of not detecting a material misstatement resulting from fraud is higher than for one resulting from error, as
 fraud may involve collusion, forgery, intentional omissions, misrepresentations, or the override of internal control.
- Obtain an understanding of internal financial controls relevant to the audit in order to design audit procedures that are appropriate in the circumstances. Under section 143(3)(i) of the Companies Act, 2013, we are also responsible for expressing our opinion on whether the company has adequate internal financial controls with reference to consolidated financial statements in place and the operating effectiveness of such controls.
- Evaluate the appropriateness of accounting policies used and the reasonableness of accounting estimates and related disclosures made by management.
- Conclude on the appropriateness of management's use of the going concern basis of accounting in preparation of consolidated financial statements and, based on the audit evidence obtained, whether a material uncertainty exists related to events or conditions that may cast significant doubt on the appropriateness this assumptions. If we conclude that a material uncertainty exists, we are required to draw attention in our auditor's report to the related disclosures in the Consolidated financial statements or, if such disclosures are inadequate, to modify our opinion. Our conclusions are based on the audit evidence obtained up to the date of our auditor's report. However, future events or conditions may cause the Group (Holding Company and Subsidiaries) to cease to continue as a going concern.
- Evaluate the overall presentation, structure and content of the Consolidated financial statements, including the disclosures, and whether the Consolidated financial statements represent the underlying transactions and events in a manner that achieves fair presentation.
- Obtain sufficient appropriate audit evidence regarding the financial information of entities or business activities within the Group
 to express an opinion on the consolidated financial statement. We are responsible for the direction, supervision and performance
 of the audit of financial information of such entities included in the consolidated financial statements of which we are the
 independent auditors. For the other entities included in the consolidated financial statements, which have been audited by other
 auditors such other auditors remain responsible for the direction, supervision and performance of the audit carried out by them.
 We remain solely responsible for our audit opinion.

Materiality is the magnitude of misstatements in the consolidated financial statements that, individually or in aggregate, makes it probable that the economic decisions of a reasonably knowledgeable user of the consolidated financial statements may be influenced. We consider quantitative materiality and qualitative factors in (i) planning the scope of our audit work and in evaluating the results of our work; and (ii) to evaluate the effect of any identified misstatements in the consolidated financial statements.

We communicate with those charged with governance of company and such other entities included in the consolidated financial statements of which we are independent auditors regarding, among other matters, the planned scope and timing of the audit and significant audit findings, including any significant deficiencies in internal control that we identify during our audit.

We also provide those charged with governance with a statement that we have complied with relevant ethical requirements regarding independence, and to communicate with them all relationships and other matters that may reasonably be thought to bear on our independence, and where applicable, related safeguards.

From the matters communicated with those charged with governance, we determine those matters that were of most significance in the audit of the Consolidated financial statements of the current period and are therefore the key audit matters. We describe these matters in our auditor's report unless law or regulation precludes public disclosure about the matter or when, in extremely rare circumstances, we determine that a matter should not be communicated in our report because the adverse consequences of doing so would reasonably be expected to outweigh the public interest benefits of such communication.

Other Matters

- (a) The Consolidated Financial Statements includes financial performance of a foreign branch which reflects total assets of ₹ 164.86 Lakhs, total revenue of ₹ 21.41 Lakhs and net cash inflow amounting to ₹ 4.46 Lakhs for the year ended on 31st March 2023, which was audited by independent auditors in accordance with the regulations of that country and whose report has been furnished to us and has been considered in the consolidated financial statements solely based on such audited financial statements.
- (b) The Consolidated financial statements reflect the total assets of ₹ 15,818.36 Lakhs as at 31st March 2023, the Total revenue of ₹ 17,485.46 Lakhs and net cash outflow of ₹ 1,897.55 Lakhs for the year ended 31st March 2023 of Two foreign subsidiaries, which were audited by independent auditors in accordance with the regulations of that country and whose report has been furnished to

us and has been considered in the consolidated financial statements solely based on such audited financial statements. Our opinion is not modified in respect of this matter.

- (c) The audited statements as per Ind AS of One Subsidiary Company, included in the consolidated financial results year to date reflect total assets of ₹ 1,288.10 Lakhs as at 31st March 2023, the total revenue of ₹ 89.48 and net cash inflow of ₹ 0.51 Lakhs for the year ended 31st March 2023, which was audited by one of us.
- (d) The audited financial statements as per Ind AS of THREE associate companies included in the Statement, whose financial statements reflect the net profit/(loss) after tax of ₹ 2,824.15 Lakhs for the year ended 31st March 2023. Out of this, one associate has been audited by both of us and two associates has been audited by other auditor whose reports have been furnished to us by the Management and our conclusion on the Statement, in so far as it relates to the amounts and disclosures included in respect of these associates is based solely on the reports of the other auditor.

We did not audit the financial statements of THREE associate companies included in the consolidated financial results year to date, whose consolidated financial statements reflect the total net profit/(loss) after tax of \mathbb{T} (1,185.96 Lakhs) for the year ended 31st March, 2023. These financial statements as per Ind AS and other financial information are un-audited and have been furnished to us by the management, and our opinion is based solely on the financial results year to date, to the extent they have been derived from such un-audited financial statements.

Our opinion on the statement is not modified in respect of these matters.

Our opinion on the consolidated financial statements, and our report on Other Legal and Regulatory Requirements below, is based on the financial statements/financial information certified by the Management.

Report on Other Legal and Regulatory Requirements

As required by the Companies (Auditor's Report) Order, 2020 ("the Order"), issued by the Central Government of India in terms of subsection (11) of section 143 of the Companies Act, 2013, we give in the Annexure A, a statement on the matters specified in paragraphs 3 and 4 of the Order, to the extent applicable.

As required by Section 143(3) of the Act, based on our audit, we report, to the extent applicable, that:

- (a) We have sought and obtained all the information and explanations which to the best of our knowledge and belief were necessary for the purposes of our audit of the aforesaid consolidated financial statements.
- (b) In our opinion, proper books of account as required by law relating to preparation of the aforesaid consolidated financial statements have been kept so far as it appears from our examination of those books and the reports of the other auditors.
- (c) The reports on the accounts of the branch offices of the Company audited under Section 143(8) of the Act by branch auditors have been sent to us and have been properly dealt with by us in preparing this report.
- (d) The Consolidated Balance Sheet, the Consolidated Statement of Profit and Loss (including other comprehensive income), and the Consolidated Statement of Cash Flow dealt with by this report are in agreement with the books of account maintained for the purpose of preparation of the consolidated financial statements.
- (e) In our opinion, the aforesaid consolidated financial statements comply with the Ind AS specified under Section 133 of the Act, read with Rule 7 of the Companies (Accounts) Rules, 2014.
- (f) On the basis of the written representations received from the Directors of the Holding Company as on 31st March 2023 taken on record by the Board of Directors of the Holding Company and the report of the statutory auditors of its subsidiary companies incorporated in India, none of the Directors of the Group companies incorporated in India is disqualified as on 31st March 2023 from being appointed as a Director of that company in terms of sub-section 2 of Section 164 of the Act.
- (g) With respect to the adequacy of the internal financial controls over financial reporting and the operating effectiveness of such controls, refer to our separate Report in "Annexure B", which is based on the auditor's reports of the company and its subsidiary companies incorporated in India. Our report expresses an unmodified opinion on the adequacy and operating effectiveness of the internal financial control over financial reporting of those companies, for reason stated therein.
- (h) With respect to the other matters to be included in the Auditor's Report in accordance with the requirements of section 197 (16) of the Act, as amended:

In our opinion and best of our information and according to the explanations given to us, the remuneration paid to the Directors during the current year by the Holding Company and its subsidiaries which are incorporated in India is in accordance with the provision of section 197 (16) of the Act. The remuneration paid to any Director by the Holding company and its subsidiaries which are incorporated in India, is not in excess of limit laid down under section 197 of the Act. The Ministry of Corporate Affairs has not prescribed other details under section 197(16) which are required to be commented upon by us.

(i) With respect to the other matters to be included in the Auditor's Report in accordance with the requirements of Section 197(16) of the Act, as amended.

In our opinion and to the best of our information and according to the explanations given to us,

- i. The consolidated financial statements disclose the impact of pending litigations on the consolidated financial position of the Group and its associates.
- ii. Provision has been made in the consolidated financial statements, as required under the applicable law or Ind AS, for material foreseeable losses, if any, on long-term contracts including derivative contracts.
- iii. There has been no delay in transferring amounts, required to be transferred, to the Investor Education and Protection Fund by the Holding Company and its subsidiary companies and associate companies incorporated in India during the year ended 31st March 2023.
- iv. (a) The respective Management of the Holding Company and its subsidiaries incorporated in India whose financial statements/ financial information have been audited under the Act have represented to us that, to the best of their knowledge and belief, no funds have been advanced or loaned or invested (either from borrowed funds or share premium or any other sources or kind of funds) by the Company to or in any other persons or entities, including foreign entities ("Intermediaries"), with the understanding, whether recorded in writing or otherwise, that the Intermediary shall, directly or indirectly lend or invest in other persons or entities identified in any manner whatsoever ("Ultimate Beneficiaries") by or on behalf of the Company or provide any guarantee, security or the like on behalf of the Ultimate Beneficiaries.
 - (b) The respective Management of the Holding Company and its subsidiaries incorporated in India whose financial statements/ financial information have been audited under the Act have represented to us that, to the best of their knowledge and belief, no funds have been received by the Company from any persons or entities, including foreign entities ("Funding Parties"), with the understanding, whether recorded in writing or otherwise, that the Company shall directly or indirectly, lend or invest in other persons or entities identified in any manner whatsoever ("Ultimate Beneficiaries") by or on behalf of the Funding Parties or provide any guarantee, security or the like on behalf of the Ultimate Beneficiaries.
 - (c) Based on the audit procedures performed that have been considered reasonable and appropriate in the circumstances, nothing has come to our notice that has caused us to believe that the representations under sub-clause (i) and (ii) of Rule 11(e), as provide under (a) and (b) above, contain any material mis-statement.
- v. As stated in Note No. 52 to the consolidated financial statements, the final dividend proposed in the previous year, declared and paid by the holding company during the year is in accordance with Section 123 of the Act, as applicable. The Board of Directors of the Holding Company have proposed final dividend for the current year which is subject to the approval of the members at the ensuing Annual General Meeting. The dividend declared is in accordance with section 123 of the Act to the extent it applies to declaration of dividend.
- vi. Proviso to Rule 3(1) of the Companies (Accounts) Rules, 2014 for maintaining books of account using accounting software which has a feature of recording audit trial (edit log) facility is applicable with effect from 01st April 2023 to the Holding Company, subsidiaries and associates which are companies incorporated in India, and accordingly, reporting under Rule 11(g) of Companies (Audit and Auditors) Rules, 2014 is not applicable for the financial year ended 31st March 2023.

For M/s. SRSV & Associates Chartered Accountants Firm Registration No.: 015041S

G. CHELLA KRISHNA Partner Membership No.: 210474 UDIN: 23210474BGYKFW1389

Place: Chennai Date: 22nd May 2023 For M/s. Ramakrishna Raja and Co., Chartered Accountants Firm Registration No.: 005333S

> C. KESAVAN Partner Membership No.: 227833 UDIN: 23227833BGWCLM7139

"ANNEXURE A" TO THE INDEPENDENT AUDITOR'S REPORT

(Referred to in paragraph 1 under 'Report on Other Legal and Regulatory Requirements' section of our report of even date)

With reference to the Annexure A referred to in the Independent Auditors' Report to the members of the Holding Company on the consolidated financial statements for the year ended 31st March 2023, we report the following:

(xxi) The Companies (Auditor's Report) Order (CARO) report of the Holding Company did not include any unfavorable answers or qualifications or adverse remarks. According to the information and explanations given to us, in respect of the following subsidiary and associate companies incorporated in India and included in the consolidated financial statements, we give below details:

SI. No.	Name of the Company	Nature of relationship	Qualifications or Adverse Remarks by the Auditors	Clause Number of the CARO report which is qualified or adverse		
1	Sudharsanam Investments Limited	Subsidiary	There are no qualifications/adver	rse remarks by the Auditors.		
2	Sri Ramco Lanka (Private) Limited, Srilanka	Subsidiary	There are no qualifications/adver	rse remarks by the Auditors.		
3	Sri Ramco Roofings Lanka (Private) Limited, Srilanka	Subsidiary	There are no qualifications/adverse remarks by the Auditors.			
4	The Ramco Cements Limited	Associate	There are no qualifications/adverse remarks by the Auditors.			
5	Ramco Systems Limited	Associate	There are no qualifications/adverse remarks by the Auditors.			
6	Rajapalayam Mills Limited	Associate	CARO report has not been issued by the Auditors for 31st March 2023.			
7	Ramco Industrial and Technology Services limited	Associate	There are no qualifications/adverse remarks by the Auditors.			
8	Madurai Trans Carrier Limited	Associate	CARO report has not been issued	by the Auditors for 31 st March 2023.		
9	Lynks Logistics Limited	Associate	CARO report has not been issued	by the Auditors for 31 st March 2023.		

For M/s. SRSV & Associates Chartered Accountants Firm Registration No.: 015041S

G. CHELLA KRISHNA Partner Membership No.: 210474 UDIN: 23210474BGYKFW1389

Place: Chennai Date: 22nd May 2023 For M/s. Ramakrishna Raja and Co., Chartered Accountants Firm Registration No.: 005333S

> C. KESAVAN Partner Membership No.: 227833 UDIN: 23227833BGWCLM7139

"ANNEXURE B" TO THE INDEPENDENT AUDITOR'S REPORT

Referred to in Paragraph (g) of Report on Other Legal and Regulatory Requirements of our Report of even date

Report on the Internal Financial Controls under Clause (i) of Sub-section 3 of Section 143 of the Companies Act, 2013 ("the Act")

In conjunction with our audit of the consolidated financial statements of Ramco Industries Limited (The Holding Company) as of and for the year ended 31st March 2023, we have audited the internal financial controls over financial reporting of the Holding Company and its subsidiary companies which are companies incorporated in India, as of that date.

Management's Responsibility for Internal Financial Controls

The Respective Board of Directors of the Holding Company and its subsidiary companies which are companies incorporated in India, are responsible for establishing and maintaining internal financial controls based on the internal control over financial reporting criteria established by the Company considering the essential components of internal control stated in the Guidance Note on Audit of Internal Financial Controls over Financial Reporting ("Guidance Note") issued by the Institute of Chartered Accountants of India ("ICAI"). These responsibilities include the design, implementation and maintenance of adequate internal financial controls that were operating effectively for ensuring the orderly and efficient conduct of its business, including adherence to company's policies, the safeguarding of its assets, the prevention and detection of frauds and errors, the accuracy and completeness of the accounting records, and the timely preparation of reliable financial information, as required under the Act.

Auditors' Responsibility

Our responsibility is to express an opinion on the internal financial controls over financial reporting with reference to financial statements of the Holding Company and its subsidiaries which are incorporated in India, based on our audit. We conducted our audit in accordance with the Guidance Note, issued by ICAI and the Standards on Auditing, issued by ICAI and deemed to be prescribed under section 143(10) of the Act, to the extent applicable to an audit of internal financial controls, both applicable to an audit of Internal Controls and, both issued by the ICAI. Those Standards and the Guidance Note require that we comply with ethical requirements and plan and perform the audit to obtain reasonable assurance about whether adequate internal financial controls over financial reporting was established and maintained and if such controls operated effectively in all material respects.

Our audit involves performing procedures to obtain audit evidence about the adequacy of the internal financial controls system over financial reporting and their operating effectiveness. Our audit of internal financial controls over financial reporting included obtaining an understanding of internal financial controls over financial reporting, assessing the risk that a material weakness exists, and testing and evaluating the design and operating effectiveness of internal control based on the assessed risk. The procedures selected depend on the auditor's judgment, including the assessment of the risks of material misstatement of the financial statements, whether due to fraud or error. We believe that the audit evidence we have obtained and the audit evidence obtained by the other auditors in terms of their reports and the information and explanation provided by the management is sufficient and appropriate to provide a basis for our audit opinion on the Company's internal financial controls system over financial reporting.

Meaning of Internal Financial Controls Over Financial Reporting

A company's internal financial control over financial reporting is a process designed to provide reasonable assurance regarding the reliability of financial reporting and the preparation of financial statements for external purposes in accordance with generally accepted accounting principles. A company's internal financial control over financial reporting includes those policies and procedures that (1) pertain to the maintenance of records that, in reasonable detail, accurately and fairly reflect the transactions and dispositions of the assets of the company; (2) provide reasonable assurance that transactions are recorded as necessary to permit preparation of financial statements in accordance with generally accepted accounting principles, and that receipts and expenditures of the company are being made only in accordance with authorisations of management and directors of the company; and (3) provide reasonable assurance regarding prevention or timely detection of unauthorised acquisition, use, or disposition of the company's assets that could have a material effect on the financial statements.

Inherent Limitations of Internal Financial Controls Over Financial Reporting

Because of the inherent limitations of internal financial controls over financial reporting, including the possibility of collusion or improper management override of controls, material misstatements due to error or fraud may occur and not be detected. Also, projections of any evaluation of the internal financial controls over financial reporting to future periods are subject to the risk that the internal financial control over financial reporting may become inadequate because of changes in conditions, or that the degree of compliance with the policies or procedures may deteriorate.

Opinion

In our opinion, based on the test checks conducted by us, the Holding Company and its subsidiary companies which are companies incorporated in India, have, in all material respects, reasonably adequate internal financial controls system over financial reporting and such internal financial controls over financial reporting were prima facie operating effectively as at 31st March 2023, based on the internal control over financial reporting criteria established by the respective Companies considering the essential components of internal control stated in the Guidance Note on Audit of Internal Financial Controls Over Financial Reporting issued by the Institute of Chartered Accountants of India.

For M/s. SRSV & Associates Chartered Accountants Firm Registration No.: 015041S

G. CHELLA KRISHNA Partner Membership No.: 210474 UDIN: 23210474BGYKFW1389

Place: Chennai Date: 22nd May 2023 For M/s. Ramakrishna Raja and Co., Chartered Accountants Firm Registration No.: 005333S

> C. KESAVAN Partner Membership No.: 227833 UDIN: 23227833BGWCLM7139

	ANCE SHEET AS AT 31 st MAR-:	2023	Note No	As at 31-Mar-2023 ₹ in Lakhs	As a 31-Mar-202 ≹ in Lakh
F	ASSETS				
	NON - CURRENT ASSETS				
	Property, Plant and Equipments		6-A	56,004.43	51,800.6
	Capital Work-in-progress		6-C	1,229.43	1,943.4
	nvestment Property		7	57.05	58.3
	ntangible Assets		6-B	277.30	398.6
	Financial Assets				
	nvestment in Associates Other Investment		8-A 8-B	3,05,551.30 214.29	3,00,828.7 4,481.0
			9	1,000.00	1,000.0
	Other Financial Assets		9	869.21	766.4
	Other Non-Current Assets		10	191.95	718.5
0	CURRENT ASSETS				
	nventories		11	60,117.55	41,567.1
	Financial Assets				
	Trade Receivables		12	6,032.42	9,295.6
	Cash and Cash Equivalents		13-A	3,867.26	7,151.5
	Bank Balances other than Cash and Ca	ash Equivalents	13-B	3,477.03	1,872.1
	Other Financial Assets		14	167.70	180.1
	Current Tax Asset		20.4	4,217.83	2,388.1
	Deferred Tax Assets Other Current Assets		20-A 15	-	28.7 4,967.6
C	Sther Current Assets		15	3,242.62	/
٦	TOTAL ASSETS			4,46,517.37	4,29,446.8
_	EQUITY & LIABILITIES				
	SHARE HOLDERS' FUND				
	Equity Share Capital		16	868.09	866.6
	Other Equity Total Equity		17	3,87,533.66	3,75,019.2
F E C	NON CURRENT LIABILITIES Financial Liabilities Borrowings Dther Financial Liabilities Deferred Tax Liabilities Deffered Government Grants		18 19 20 21	3,063.53 216.37 5,600.57 98.13	1,472.0 218.4 6,513.9 107.9
				70110	
	CURRENT LIABILITIES				
	Borrowings		22	27,730.94	20,916.0
	Trade Payables				_0,,,,,,,,,,,,,,,,,,,,,,,,,,,,,,,,,,,,,
	Dues of Micro and Small Enterprises		23	409.46	477.2
D	Dues of creditors other than Micro and Sm	nall Enterprises	23	1,981.29	4,904.1
C	Other Financial Liabilities		24	8,308.82	10,009.7
D	Deferred Government Grants			9.77	9.7
	Other Current Liabilities		25	4,599.74	4,238.3
	Provisions		26	6,097.00	4,693.3
	FOTAL EQUITY & LIABILITIES Significant Accounting Policies, Judgeme	ents & Estimates	1-5	4,46,517.37	4,29,446.8
	See accompanying notes to the financ		6-55		
s pe	r our Report Annexed			For and on behalf o	f the Board
				P.R. VENKETRAMA R	AJA
	/a CDCV/ & Associates		Data and Ca	Chairman	
	/s. SRSV & Associates ered Accountants	For M/s. Ramakrishna Chartered Accountant		P.V. ABINAV RAMASU	IBRAMANIAM RAJA
				Managing Director	
	Registration No.: 015041S	Firm Registration No.	. 0033333	PREM.G.SHANKER	
	IELLA KRISHNA	C. KESAVAN		Chief Executive Offi	icer
artne		Partner			
	ership No.: 210474	Membership No.22783		K. SANKARANARAYA	
DIN:	23210474BGYKFW1389	UDIN: 23227833BGWC	LM7139	Chief Financial Offic	
				S. BALAMURUGASUN	IDARAM
lace	: Chennai			5. 5/12/1/10/10 0/150/	

		Note No	2022-23	2021-2
NCOME			₹ in Lakhs	₹ in Lakh
Revenue from Operations		27	1,45,752.21	1,45,983.4
Other Income		28	947.51	543.7
Other Finance Income		29	1,211.68	347.1
Total Revenue			1,47,911.40	1,46,874.2
EXPENSES				
Cost of Materials Consumed		30	81,155.30	76,899.3
Cost of Resale Materials			1,144.79	41.8
hanges in Inventories of Finished Goods	s and Work-in-progress	31	(1,825.19)	(2,290.6
mployee Benefit Expense		32	13,515.36	13,655.3
inance Costs		33	2,096.71	864.
epreciation and Amortization Expenses		6	3,388.90	3,266.
other Expenses		34	36,575.14	35,179.7
otal Expenses			1,36,051.01	1,27,616.6
rofit/ (Loss) Before Exceptional items	and Tax		11,860.39	19,257.
xceptional items		36	307.48	
rofit / (Loss) Before Tax			12,167.87	19,257.5
ncome Tax Expenses				
urrent Tax		35	2,487.39	6,131.9
urrent Tax adjustments of earlier years	;		144.62	134.
et Current Tax Expenses			2,632.01	6,266.
eferred Tax			523.60	339.
IAT Credit reversal of earlier year			383.79	
eferred tax adjustement of Earlier yea	r		(1,985.46)	
otal Tax Expenses			1,553.94	6,606.4
rofit / (Loss) for the year			10,613.93	12,651.1
hare of Profit/(Loss) of Associates			1,638.19	17,633.
otal Profit for the Year			12,252.12	30,284.6
Other Comprehensive Income				
em that will not be reclassified to profit /	(loss) in subsequent periods			
cturaial Gain / (Loss) on defined benefit	t obligation		106.52	(5.0
air value gain/(loss) on Equity Instrume	ents through OCI		542.06	(195.0
ax Effect on Other Comprehensive Inco	me		88.41	22.1
otal Comprehensive Income for the yessociates net of tax	ear before share of OCI of		736.99	(177.3
hare of OCI of Associates			129.26	(5.7
otal Other Comprehensive Income for	the year not of tax		866.25	(183.1
otal Comprehensive Income for the ye arnings per equity share of face value of			13,118.37 14.65	30,101.5 36.2
arinings per equity share of face value (asic & Diluted (in ₹)	JI VI Pach		₹1	30.2
	ante & Estimator	1-5	X I	·
ignificant Accounting Policies, Judgeme ee accompanying notes to the financial		6-55		
s per our Report Annexed			For and on behalf of	the Board
			P.R. VENKETRAMA RA Chairman	JA
or M/s. SRSV & Associates	For M/s. Ramakrishna	2	P.V. ABINAV RAMASUE	ΒΑΜΑΝΙΔΜ RΔ ΙΔ
hartered Accountants	Chartered Accountan		Managing Director	
irm Registration No.: 015041S	Firm Registration No.	: 0053335	PREM.G.SHANKER	
. CHELLA KRISHNA	C. KESAVAN		Chief Executive Offic	er
artner Jomborship No. : 210474	Partner Momborship No. 2278	22	K. SANKARANARAYAN	IAN
Nembership No.: 210474 IDIN: 23210474BGYKFW1389	Membership No.2278 UDIN: 23227833BGW0		Chief Financial Office	
Place : Chennai			S. BALAMURUGASUN	DARAM
ate : 22 May, 2023			Company Secretary 8	

	Year En 31-03-2 ₹ In L a	023	Year En 31-03-2 ₹ In La l	022
Cash Flow From Operating Activities				
Profit before Tax		12,167.87		19,257.5
Adjusted for				
Loss on sale of assets	55.88		71.45	
Depreciation	3,388.90		3,266.59	
Impairment of Assets	48.21		14.63	
Dividend Income	(57.96)		(45.10)	
Profit on sale of assets	(332.24)		(20.69)	
Fair value loss/(gain) on investments	0.30		(3.01)	
Interest income	(1,211.68)		(347.10)	
Employee Stock Option Expense	323.17		78.04	
Cash flow arising out of Actuarial loss on defined benefit obligation	106.52		(5.03)	
Finance cost	2,096.71		864.37	
Effects on Exchange rate	(64.12)		(2,691.01)	
		4,353.69		1,183.1
Operating profit before working capital changes		16,521.56		20,440.7
Adjusted for				
Trade and other receivables	3,263.27		103.01	
Inventories	(18,550.45)		(4,179.35)	
Trade Payables	(2,990.64)		(1,163.29)	
Other Current Assets	(1,953.57)		(5,017.63)	
Other Current Liabilities / Financial Liabilities	116.74		(126.54)	
		(20,114.65)		(10,383.80
Cash (used in) / generated from operations		(3,593.09)		10,056.9
Taxes paid		(736.86)		(1,223.80
Net cash (used in) / generated from operating activities		(4,329.95)		8,833.0
Cash Flow From Investing Activities				
Purchase of Plant, property and Equipment	(7,779.14)		(8,464.69)	
Proceeds from Sale of Plant, property and Equipment	459.57		80.88	
Adjustments in Assets	324.39		11.38	
Proceeds from Sale of Shares	4,808.46		-	
Interest income	1,211.68		347.10	
Dividend income	1,663.20		45.84	
Changes in Capital WIP	713.99		1,656.91	
Changes in Non Current Assets & Financial Assets	425.10		(362.52)	
Loan given to Associates	-		(1,000.00)	
Investment made in Equity shares of Associates	(4,560.37)		(6,133.03)	

	Year Ende 31-03-202 ₹ In Lakh	3 3	Year Ended 31-03-2022 ₹ In Lakhs		
C Cash Flow From Financing Activities					
Proceeds from issue of equity shares, pursuant to exer Stock options	cise of 5.09		-		
Proceeds from long term borrowing	3,187.79	36	51.53		
Repayment of Long Term Borrowings	(1,177.64)	(1,113	3.77)		
Proceeds from other Long term Liabilities	(9.77)	(7.84)		
Proceeds from short term borrowings	6,396.22		93.48		
Dividend paid	(866.63)	,	-		
Finance cost	(2,151.39)	(86)	6.97)		
Net cash from / (used in) Financing activities		5,383.67	6,266.4		
Net increase / (decrease) in cash and cash equivalents	s (A+B+C)	(1,679.40)	1,281.3		
Cash and cash equivalents as at the beginning of the p		9,023.69	7,742.3		
Cash and Cash equivalents as at end of the period		7,344.29	9,023.6		
	=				
Reconciliation of changes in liabilities arising from					
Financing Activities pertaining to Borrowings:					
Balance at the beginning of the year					
Long Term Borrowings		1,472.04	2,355.1		
Short Term Borrowings		19,738.42	11,844.9		
Current maturities of Long Term Debt		1,177.64	1,046.7		
Interest accrued		33.96	31.3		
Sub-total Balance at the beginning of the year		22,422.06	15,278.2		
Cash flows during the year					
Proceeds from Long Term Borrowings		3,187.79	361.5		
Repayment of Long Term Borrowings		(1,177.64)	(1,113.7)		
Proceeds from / (Repayment of) Short Term Borrowing	s (net)	6,396.22	7,893.4		
Interest paid		(2,042.03)	(861.77		
Sub-total Cash flows during the year		6,364.34	6,279.4		
Non-cash changes					
Interest accrual for the year		2,096.71	864.3		
Balance as at the end of the year					
Long Term Borrowings		3,063.53	1,472.0		
Short Term Borrowings		26,134.64	19,738.4		
Current maturities of Long Term Debt		1,596.30	1,177.6		
Interest accrued but not due		88.64	33.9		
Balance as the end of the year		30,883.11	22,422.0		
As per our Report Annexed		For and on behali	f of the Board		
		P.R. VENKETRAMA			
		Chairman			
Chartered Accountants Chartered A		P.V. ABINAV RAMASUBRAMANIAM RAJA Managing Director PREM.G.SHANKER			
Firm Registration No.: 015041S Firm Registra	ation No.: 005333S				

G. CHELLA KRISHNA Partner Membership No.: 210474 UDIN: 23210474BGYKFW1389 Place : Chennai Date : 22 May, 2023 For M/s. Ramakrishna Raja and Co Chartered Accountants Firm Registration No.: 005333S C. KESAVAN Partner Membership No.227833 UDIN: 23227833BGWCLM7139 P.K. VENKETRAMA RAJA Chairman P.V. ABINAV RAMASUBRAMANIAM RAJA Managing Director PREM.G.SHANKER Chief Executive Officer K. SANKARANARAYANAN Chief Financial Officer S. BALAMURUGASUNDARAM Company Secretary & Legal Head

NOTES ACCOMPANYING CONSOLIDATED FINANCIAL STATEMENTS FOR THE YEAR ENDED 31st MARCH, 2023

Statement of Changes in Equity for the year ended 31st March 2023

A. EQUITY SHARE CAPITAL

₹ In Lakhss

Balance as at 01-04-2021	866.63
Changes in Equity Share Capital during the year 2021-22	-
Changes in Equity for Prior Period Errors	-
Balance as at 31-03-2022	866.63
Changes in Equity Share Capital during the year 2022-23	1.46
Changes in Equity for Prior Period Errors	-
Balance as at 31-03-2023	868.09

B. OTHER EQUITY

For the year ended 31st March, 2023

	Reserves and Surplus					Items of OCI			
Particulars	Share application money pending allotment	Capital Reserve	Employee Stock Option Reserve	Share premium	Retained earnings	General Reserve	FVTOCI Equity	Actuarial (Loss)/ Gain	Total
As at 1st April 2022		1,75,990.19	78.04	209.53	1,49,868.01	45,012.40	3,861.07	-	3,75,019.24
Profit for the period		-		-	12,252.12	-	129.26		12,381.38
Other Comprehensive Income		-		-	-	-	630.47	106.52	736.99
Total Comprehensive Income		-	-	-	12,252.12	-	759.73	106.52	13,118.37
Proceeds from issue of equity shares pursuant to exercise of Stock Options	5.09	-		-	-	-	-	-	5.09
Allotment of equity shares pursuant to exercise of Stock Options [Exercise price - Face Value]	(3.63)	-		404.84		-	-	-	401.21
Allotment of equity shares pursuant to exercise of Stock Options [Face Value]	(1.46)	-		-		-	-	-	(1.46)
Transfer to General Reserve from Retained Earnings	-	-		-	(1,500.00)	1,500.00	-	-	-
Transfer TO Retained Earnings from OCI reserve	-	-	-	-	4,910.19	-	(4,803.67)	(106.52)	-
Reserve created for ESOP granted during the year	-	-	323.17	-	-	-	-	-	323.17
Amount Credited pursuant to exercise of stock option upon allotment of equity shares	-		(401.21)	-	-	-	-		(401.21)
Transaction costs	-	-		-	-	(64.12)	-	-	(64.12)
Cash Dividends		-		-	(866.63)	-	-	-	(866.63)
As at 31st Mar 2023		1,75,990.19	-	614.37	1,64,663.69	46,448.28	(182.87)	-	3,87,533.66

₹ In Lakhs

NOTES ACCOMPANYING CONSOLIDATED FINANCIAL STATEMENTS FOR THE YEAR ENDED 31ST MARCH, 2023

For the year ended 31st March, 2022

₹ In Lakhs

		I	Reserves and	d Surplus			Items of	of OCI	
Particulars	Share application money pending allotment	Capital Reserve	Employee Stock Option Reserve	Share premium	Retained earnings	General Reserve	FVTOCI Equity	Actuarial (Loss)/ Gain	Total
As at 1st April 2021		1,75,990.19	-	209.53	1,21,188.38	46,103.41	4,039.17	-	3,47,530.68
Profit for the period					30,284.66	-	(5.78)	-	30,278.88
Other Comprehensive Income		-	-	-	-	-	(172.32)	(5.03)	(177.35)
Total Comprehensive Income	-	-	-	-	30,284.66	-	(178.10)	(5.03)	30,101.53
Transfer to general reserve from Retained Earnings	-	-	-	-	(1,600.00)	1,600.00			-
Transfer to Retained Earnings from OCI reserve	-				(5.03)			5.03	-
Reserve created for ESOP granted during the year	-	-	78.04	-	-	-	-		78.04
Transaction costs	-	-	-	-	-	(2,691.01)			(2,691.01)
Cash Dividends	-	-	-	-	-				-
As at 31st March 2022		1,75,990.19	78.04	209.53	1,49,868.01	45,012.40	3,861.07	-	3,75,019.24

As per our Report Annexed

For M/s. SRSV & Associates Chartered Accountants Firm Registration No.: 015041S G. CHELLA KRISHNA Partner Membership No.: 210474 UDIN: 23210474BGYKFW1389

Place: Chennai Date: 22 May, 2023 For M/s. Ramakrishna Raja and Co., Chartered Accountants Firm Registration No.: 005333S C. KESAVAN Partner Membership No.227833 UDIN: 23227833BGWCLM7139 For and on behalf of the Board

P.R. VENKETRAMA RAJA Chairman P.V. ABINAV RAMASUBRAMANIAM RAJA Managing Director PREM.G.SHANKER Chief Executive Officer K. SANKARANARAYANAN Chief Financial Officer S. BALAMURUGASUNDARAM Company Secretary & Legal Head

NOTES ACCOMPANYING CONSOLIDATED FINANCIAL STATEMENTS FOR THE YEAR ENDED 31st MARCH, 2023

1. CORPORATE INFORMATION

Ramco Industries Limited is a Public Limited Company domiciled and headquartered in India and incorporated under the provisions of Companies Act 1956. The Registered office of the Company is located at No. 47 P.S.K Nagar, Rajapalayam - 626 108, Tamilnadu and Corporate office of the company is located at "Auras corporate centre", VI Floor, 98A - Dr. Radha Krishnan Road, Mylapore, Chennai - 600 004, Tamilnadu. The Company's shares are listed in BSE Limited and NSE Limited.

The Company is engaged in manufacture of Fiber Cement (FC) sheets and Calcium Silicate Boards (CSBs). The Company's segments are Building products, Textiles and Power generation from Windmills. The Company caters mainly to the domestic markets. The Company is also engaged in sale of surplus electricity generated from its Windmills after meeting its captive requirements.

The Consolidated financial statements of the Company for the year were approved and adopted by Board of Directors of the Company in their meeting dated 22.05.2023.

2. STATEMENT OF IND AS COMPLIANCE

The financial statements are prepared in accordance with Indian Accounting Standards (Ind AS) notified under section 133 of the Companies Act, 2013 read with Companies (Indian Accounting Standards) Rules 2015, as amended from time to time. The Srilankan subsidiary accounts have been prepared in conformance with Sri Lanka Accounting Standards for Small and Medium - sized Entities (SLFRS for SMEs).

3. BASIS OF PREPARATION OF CONSOLIDATED FINANCIAL STATEMENTS (CFS)

- 3.1 The significant accounting policies used in preparing the financial statements are set out in Note No.4
- 3.2 Pursuant to General Circular No.39/2014 dated 14.10.2014 issued by the Ministry of Corporate Affairs that the disclosures made already under the standalone financial statements are not merely repeated and thus the disclosures that are relevant arising out of consolidation have only been presented
- 3.3 The CFS comprises the financial statements of the Ramco Industries Limited, its Subsidiary hereinafter collectively referred as 'Group' and its Associates. The list of Companies which are included in consolidation and the parent holding and voting rights therein are as under:

Name of the Subsidiary	% of owners	hip interest
Name of the Subsidiary	31.03.2023	31.03.2022
Sudharsanam Investments Ltd	100.00	100.00
Sri Ramco Lanka Pvt Ltd	99.99	99.99
Sri Ramco Roofings Lanka (Private) Ltd *	1.27	1.27
Sri Ramco Lanka Private Limited holding in Sri Ramco Roofings Lanka (Pvt) Ltd	98.73	98.73

* Step down subsidiary

The following Companies are recognised as Associates based on existence of significant influence over such Companies:

Name of the Associates	Country of	% of Owners	hip interest
	Incorporation	31.03.2023	31.03.2022
The Ramco Cements Limited *	India	22.62	22.62
Ramco Systems Limited	India	20.18	17.74
Rajapalayam Mills Limited	India	1.73	1.73
Ramco Industrial and Technology Services Limited	India	1.05	1.05
Madurai Trans Carrier Limited	India	17.17	17.17
Lynks Logistics Limited	India	22.63	25.71

* % of ownership represents Direct holding and through Wholly Owned Subsidiaries.

NOTES ACCOMPANYING CONSOLIDATED FINANCIAL STATEMENTS FOR THE YEAR ENDED 31ST MARCH, 2023

The above Companies are incorporated in India and Financial statements of the respective Companies are drawn up to the same reporting date as that of the parent (i.e) 31.03.2023

- 3.4 The Group has considered its operating cycle to be 12 months for the purpose of Current or Non-current classification of assets and liabilities.
- 3.5 An asset is classified as current when it is expected to be realised or intended to be sold or consumed in the normal operating cycle or held primarily for the purpose of trading or expected to be realised within 12 months after the reporting period or cash or cash equivalents unless restricted from being exchanged or used to settle a liability 12 months after the reporting period. All other assets are classified as non-current.
- 3.6 A liability is classified as current when it is expected to be settled in normal operating cycle or held primarily for the purpose of trading or due for settlement within 12 months after the reporting period or there is no unconditional right to defer the settlement of the liability for at least 12 months after the reporting period. All other liabilities are classified as non-current.
- 3.7 The CFS are presented in Indian Rupees rounded to the nearest Lakhs with two decimals. The amount below the round off norm adopted by the Group is denoted as ₹0.00 Lakhs.
- 3.8 Previous year figures have been regrouped / restated, wherever necessary and appropriate

Principles of Consolidation

- 3.9 The CFS of the parent Company and its subsidiary Companies have been consolidated on a line-by-line basis by adding together the book value of like items of assets, liabilities, income and expenses, after elimination of intra-group balances and intra-group transactions resulting in unrealized Profits / Losses
- 3.10 The CFS has been prepared using uniform accounting polices for like transactions and other events in similar circumstances and is presented, to the extent possible, in the same manner as the parent's separate financial statements.
- 3.11 Non-controlling interest in the net assets of consolidated subsidiary is identified and presented in the Consolidated Balance Sheet separately from liabilities and equity of the parent's shareholders. Non-controlling interest in the net assets of consolidated subsidiary consists of:
 - A. The amount of subscribed Parent's share capital attributable to minority shareholders during the year
 - B. The minority share of movement in equity since the date the parent subsidiary relationship came into existence
- 3.12 The CFS includes the share of profit / loss of the associate companies that are accounted for using equity method in accordance with Ind AS 28. Accordingly, the share of profit / loss of the associate company (the loss being restricted to the cost of investment) has been added / deducted from the cost of investment. The most recent available financial statements of the associate are used by the company in applying the equity method.
- 3.13 Under equity method of accounting, the investments are initially recognized at the fair value of net asset of Associate from the date on which it becomes as associate and any difference between the cost of the investment and the Parent's share of the net fair value of the investee's identifiable assets and liabilities is accounted for as follows:
 - A. Goodwill relating to an associate is included in the carrying amount of the investment and the same is not amortised.
 - B. Any excess of the entity's share of the net fair value of the investee's identifiable assets and liabilities over the cost of the investment is recognised directly in equity as capital reserve in the period in which the investment is acquired.

Subsequently, the carrying amount of investment is adjusted to recognize the share of post-acquisition profits or losses of the Associates in the profit & loss and also its share of Other Comprehensive Income (OCI) of the Associate Company separately under Other Comprehensives Income.

- 3.14 Dividend received or receivable from Associates are recognized as a reduction in the carrying amount of the Investment
- 3.15 Unrealised gains on transactions between the group and its associates are eliminated to the extent of the group's interest in these entities. Unrealised losses are also eliminated unless the transaction provides evidence of an impairment of the asset transferred.
- 3.16 At each reporting date, the Group determines whether there is any objective evidence that the investment in the associate is impaired. If there is such evidence, the Group provides for impairment as the difference between the recoverable amount of the associate and its carrying value, and then recognized the loss as "Share of profit of an associate" in the statement of profit or loss.
- 3.17 The Group's statement of profit and loss reflects the share of results of operations of its associates. Any change in OCI of those investees is presented as part of the Group's OCI.

NOTES ACCOMPANYING CONSOLIDATED FINANCIAL STATEMENTS FOR THE YEAR ENDED 31ST MARCH, 2023

Basis of Measurement

3.18 The CFS have been prepared on accrual basis under historical cost convention except for certain financial instruments (Refer Note 4.18 - Accounting Policy for Financial Instruments) and defined benefit plan assets which are measured at fair value.

4. SIGNIFICANT ACCOUNTING POLICIES

- 4.1 Inventories
- 4.1.1 Raw-materials, Stores & Spares, Fuel, Packing materials etc., are valued at cost, computed on a moving weighted average basis including the cost incurred in bringing the inventories to their present location and condition after providing for obsolescence and other losses or net realisable value whichever is lower. Inventories are usually written down to net realisable value, if the finished products, in which they will be used, are expected to be sold below cost. However, the inventories are considered to be realizable at cost, if the finished products, in which they will be used, are expected to be sold at or above cost.
- 4.1.2 Process stock is valued at moving weighted average cost including the cost of conversion with systematic allocation of production overheads, or net realisable value whichever is lower. Factory administration overheads to the extent attributable to bring the inventories to their present location and condition are also included in the valuation of Process stock.
- 4.1.3 Finished goods are valued at cost or net realisable value whichever is lower. Cost includes cost of conversion and other costs incurred in bringing the inventory to their present location and condition. Finished goods include stock-in-trade also which comprises cost of purchase and other cost incurred in bringing the inventories to the present location and condition. Cost is determined on a moving weighted average basis.

Net realisable value is the estimated selling price in the ordinary course of business less estimated costs of completion and estimated costs necessary to make the sale.

4.2 Cash Flow Statement

- 4.2.1 Cash flows are presented using indirect method, whereby profit / (loss) before tax is adjusted for the effects of transactions of non-cash nature and any deferrals or accruals of past or future cash receipts or payments.
- 4.2.2 Cash comprises cash on hand and demand deposits with banks. Cash equivalents are short-term balances with original maturity of less than 3 months, highly liquid investments that are readily convertible into cash.
- 4.2.3 Bank borrowings are generally considered to be financing activities. However, where bank overdrafts which are repayable on demand form an integral part of an entity's cash management, bank overdrafts are included as a component of cash and cash equivalents for the purpose of Cash flow statement.
- 4.3 Dividend distribution to Equity shareholders

Final dividend distribution to shareholders is recognised in the period in which the dividends are approved by the shareholders. Any interim dividend paid is recognised on approval by Board of Directors. Dividend together with applicable taxes (if any) is recognised directly in Equity.

4.4 Income Taxes

- 4.4.1 Current tax is the amount of tax payable on the taxable income for the year as determined in accordance with the applicable tax rates, the provisions of the Income Tax Act, 1961 and other applicable tax laws including the relevant transfer pricing regulations prescribed thereunder, read with applicable judicial precedents or interpretations, wherever relevant
- 4.4.2 Minimum Alternate Tax (MAT) paid in accordance with the tax laws, which gives future economic benefits in the form of adjustment to future tax liability, is recognised as an asset viz. MAT Credit Entitlement, to the extent there is convincing evidence that the Group will pay normal Income tax and it is highly probable that future economic benefits associated with it will flow to the Group during the specified period. The Group reviews the "MAT Credit Entitlement" at each Balance Sheet date and writes down the carrying amount of the same to the extent there is no longer convincing evidence to the effect that the Group will pay normal Income tax during the specified period. The MAT Credit Entitlement being unused tax credits that are carried forward by the Company for a specified period, is grouped under Deferred Tax.
- 4.4.3 Current tax assets and liabilities are offset, when the Group has legally enforceable right to set off the recognised amounts and intends to settle the asset and the liability on a net basis.
- 4.4.4 Deferred tax is recognised using the balance sheet approach on temporary differences between the tax bases of assets and liabilities and their carrying amounts for financial reporting at the reporting date.
- 4.4.5 Deferred tax assets and liabilities are measured at the tax rates that are expected to apply in the year where the asset is realised or the liability is settled, based on tax rates (and tax laws) that have been enacted or substantively enacted at the reporting date.

NOTES ACCOMPANYING CONSOLIDATED FINANCIAL STATEMENTS FOR THE YEAR ENDED 31st MARCH, 2023

- 4.4.6 Deferred tax assets and liabilities are offset if such items relate to taxes on income levied by same governing tax laws and the Group has legally enforceable right to set off current tax assets against current tax liabilities.
- 4.4.7 Both current tax and deferred tax relating to items recognised outside the Profit or Loss is recognised either in "Other Comprehensive Income" or directly in "Equity" as the case may be.

4.5 Property, plant and equipments (PPE)

4.5.1. PPEs are stated at cost of acquisition or construction (net of GST wherever eligible and applicable) less accumulated depreciation / amortisation and impairment losses if any, except freehold land which is carried at cost. The cost comprises of purchase price, borrowing cost if capitalisation criteria are met and directly attributable cost of bringing the asset to its working condition for the intended use.

Subsequent expenditures are recognised as a separate asset, as appropriate, only when it is probable that future economic benefits associated with the item will flow to the company and the cost of the item can be measured reliably.

Spares which meet the definition of PPE are capitalised from the date when it is available for use. Other expenses on fixed assets, including day-today repair and maintenance expenditure and cost of replacing parts that does not meet the capitalisation criteria are charged to the Statement of Profit and Loss for the period during which such expenses are incurred

The Group identifies the significant parts of plant and equipment separately which are required to be replaced at intervals. Such parts are depreciated separately based on their specific useful lives. The cost of replacement of significant parts are capitalised and the carrying amount of replaced parts are de-recognised. When each major inspection/overhauling is performed, its cost is recognised in the carrying amount of the item of property, plant and equipment as a replacement if the recognition criteria are satisfied. Any remaining carrying amount of the cost of the previous inspection/overhauling (as distinct from physical parts) is de-recognised.

Other expenses on fixed assets, including day-to-day repair and maintenance expenditure and cost of replacing parts that does not meet the capitalisation criteria in accordance with Ind AS 16 are charged to the Statement of Profit and Loss for the period during which such expenses are incurred.

Capital Expenditure on tangible assets for research and development is classified as PPE and is depreciated based on the estimated useful life. Other expenditure incurred for research and development are expensed under the respective heads of accounts in the year in which it is incurred.

4.5.3 The Group follows the useful lives of the significant parts of certain class of PPE on best estimate basis upon technical advice, as detailed below, that are different from the useful lives prescribed under Part C of Schedule II of the Companies Act, 2013:

Asset type	Useful life ranging from
Buildings	3 to 60 years
Plant and Machinery	5 to 25 years
Windmills	5 to 25 years

4.5.4 PPE acquired in full or part exchange for another asset are recorded at the fair market value or the net book value of the asset given up, adjusted for any balancing cash transaction. Fair market value is determined either for the assets acquired or asset given up, whichever is more clearly evident.

- 4.5.5 PPEs are eliminated from the financial statements on disposal or when no further benefit is expected from its use and disposal. Gains or losses arising from disposal, measured as the difference between the net disposal proceeds and the carrying amount of such assets, are recognised in the Statement of Profit and Loss. Amount received towards PPE that are impaired and derecognized in the financial statements, are recognized in Statement of Profit and Loss, when the recognition criteria are met.
- 4.5.6 Depreciation is the systematic allocation of the depreciable amount of an asset over its useful life on a straight line method. The depreciable amount for assets is the cost of an asset, or other amount substituted for cost, less 5% being its residual value or any value whichever is less, except for process control systems whose residual value is considered as Nil.
- 4.5.7 Depreciation for PPE on additions is calculated on pro-rata basis from the date of such additions. For deletion/disposals, the depreciation is calculated on pro-rata basis up to the date on which such assets have been discarded / sold.
- 4.5.8 The residual values, useful lives and methods of depreciation of property, plant and equipment are reviewed at each reporting date and adjusted prospectively, if appropriate.

NOTES ACCOMPANYING CONSOLIDATED FINANCIAL STATEMENTS FOR THE YEAR ENDED 31ST MARCH, 2023

Capital Work in progress

- 4.5.9 Capital work in progress includes cost of property, plant and equipment under installation, under development including related expenses and attributable interest as at the reporting date.
- 4.5.10 Advances given towards acquisition / construction of PPE, outstanding as at the reporting date are disclosed as 'Capital Advances' under 'Other Non-Current Assets.

4.6 Leases

4.6.1 The determination of whether an arrangement is, or contains, a lease is based on the substance of the arrangement at the inception date whether fulfilment of arrangement is dependent on the use of an underlying asset and the arrangement conveys the right to control the use of an identified asset for a period of time in exchange for consideration.

Group as a Lessee

- 4.6.2 The Group recognises a right-of-use asset and a lease liability at the lease commencement date. The right-of-use asset is initially measured at cost, which comprises the initial amount of the lease liability adjusted for any lease payments made at or before the commencement date, plus any initial direct costs incurred and an estimate of costs to dismantle and remove the underlying asset or to restore the underlying asset or the site on which it is located, less any lease incentives received.
- 4.6.3 The right-of-use asset is subsequently depreciated using the straight-line method from the commencement date to the earlier of the end of the useful life of the right-of-use asset or the end of the lease term.
- 4.6.4 The estimated useful lives of right-of-use assets are determined on the same basis as those of Property Plant and Equipment. In addition, the right-of-use asset is periodically reduced by impairment losses, if any.
- 4.6.5 The Group presents right-of-use assets that do not meet the definition of investment property in 'Property, Plant and Equipment' and Lease liabilities in 'Financial Liabilities' in the Balance sheet.
- 4.6.6 The Group has opted not to recognise right-of-use assets and lease liabilities for short-term leases that have a lease term of 12 months or less. The Group recognises the lease payments associated with these leases as an expense on a straight-line basis over the lease term.

Group as a Lessor

4.6.7 The lease arrangements where the risks and rewards incidental to ownership of an asset substantially vests with the Lessor are recognised as operating lease. Operating lease receipts are recognised in the Statement of Profit and Loss on straight line basis over the lease terms except where the payments are structured to increase in line with the general inflation to compensate for the expected inflationary cost increases. The Group do not have any finance leases arrangements.

4.7 Revenue Recognition

4.7.1 Revenue is recognised to the extent that it is probable that the economic benefits will flow to the Company and the revenue can be reliably measured.

4.7.2 Revenue from Operations

Sale of products

Revenue from product sales is recognised at the fair value of consideration received or receivable upon transfer of significant risks and rewards of ownership of goods which coincides with the delivery of goods. It comprises of invoice value of goods after deducting discounts, volume rebates and applicable taxes on sale including GST. The Group provides discounts to customers on achievement of the performance criteria based on agreed terms and conditions. There is no significant financing component with regard to sale of products for the company as per Ind AS 115. The Group do not have any non-cash consideration.

Project Revenue recognition

Contract revenue from Project activity on fixed price contracts is recognized when the outcome of the contract is ascertained reliably, contract revenue is recognized at cost of work performed on the contract plus proportionate margin, using percentage of completion method. Percentage of completion is determined based on work certified by the customer.

Power generated from Windmills

Power generated from windmills that are covered under wheeling & banking arrangement with TANGEDCO/BESCOM/PGVCL are consumed at factories and unutilized units are sold to concerned distribution companies. The monetary values of such power generated that are captively consumed are not recognised as revenue.

NOTES ACCOMPANYING CONSOLIDATED FINANCIAL STATEMENTS FOR THE YEAR ENDED 31ST MARCH, 2023

Power generated from windmills that are covered under power purchase agreement with TANGEDCO /BESCOM/PGVCL are sold to State Electricity Boards at the rate fixed by respective State Electricity Regulatory Commissions and the income is recognised as Sale of surplus power generated from windmills

Scrap sale

Scrap sale is recognised at the fair value of consideration received or receivable upon transfer of significant risk and rewards.

4.7.3 Other Income

- a. Interest income is recognised using the Effective Interest Rate (EIR) method. EIR is the rate that exactly discounts the estimated future cash payments or receipts over the expected life of the financial instrument or a shorter period where appropriate, the gross carrying amount of the financial asset or to the amortised cost of a financial liability.
- b. Dividend income is recognised when the Group's right to receive dividend is established.
- c. Rental income from lease on investment properties is recognised on a straight line basis over the term of the relevant lease
- d. Value of Carbon credits are recognised when the Group's right to receive the same is established.

4.8 Employee Benefits

- 4.8.1 Short-term employee benefits viz., Salaries and Wages are recognized as an expense at the undiscounted amount in the Statement of Profit and Loss for the year in which the related service is rendered.
- 4.8.2 Defined Contribution Plan viz., Contributions to Provident Fund and Superannuation Fund are recognized as an expense in the Statement of Profit and Loss for the year in which the employees have rendered services.
- 4.8.3 The Group contributes monthly to Employees' Provident Fund & Employees' Pension Fund administered by the Employees' Provident Fund Organisation, Government of India, at 12% of employee's basic salary. The Group has no further obligations.
- 4.8.4 The Group also contributes for superannuation a sum equivalent to 15% of the eligible officer's annual basic salary. The Group is remitting contribution for superannuation subject to maximum of ₹ 1.5 Lakhs per annum to Ramco Industries Limited Officer's Superannuation Fund administered by trustees and managed by LIC of India. There are no further obligations in respect of the above contribution plan.
- 4.8.5 The Group has its own Defined Benefit Plan viz., an approved Gratuity Fund. It is in the form of lump sum payments to vested employees on resignation, retirement, death while in employment or on termination of employment, for an amount equivalent to 15 days basic salary for each completed year of service. Vesting occurs upon completion of five years of continuous service. The Group makes annual contributions to "Ramco Industries Limited Employees' Gratuity Fund" administered by trustees and managed by LIC of India, based on the Actuarial Valuation by an independent external Actuary as at the Balance Sheet date using Projected Unit Credit method. The Group presents the entire compensated absences as 'Short-term provisions' since employee has an unconditional right to avail the leave at any time during the year.
- 4.8.6 The Group provides for expenses towards compensated absences provided to its employees. The expense is recognized at the present value of the amount payable determined based on an independent external actuarial valuation as at the Balance Sheet date, using Projected Unit Credit method.
- 4.8.7 Remeasurement of net defined benefit asset / liability comprising of actuarial gains or losses arising from experience adjustments and changes in actuarial assumptions are charged / credited to other comprehensive income in the period in which they arise and immediately transferred to retained earnings. Other costs are accounted in the Statement of Profit and Loss.
- 4.8.8 In respect of subsidiaries, such benefits to the extent applicable have been provided for in the books as required.

Employee Stock options

- 4.8.9 The employees of the Group are entitled for grant of stock options based on the eligibility criteria set out in ESOS 2021, as determined by Nomination & Remuneration committee (NRC). The fair value of the equity settled stock options granted to employees are measured by an independent valuer using Black-Scholes Model
- 4.8.10 The fair value determined at the grant date of the option is expensed on a straight-line basis in the Statement of Profit and Loss as 'Employee Benefits Expense', over the vesting period of the option, based on the Group's estimate of stock options that will eventually vest, with a corresponding increase in equity,
- 4.8.11 At the end of each reporting period, the Group revises its estimate of the number of equity instruments expected to vest. The impact of the revision of the original estimates, if any, is recognised in Statement of Profit and Loss such that the cumulative expense reflects the revised estimate, with a corresponding adjustment to the Employee Stock Options Reserve.
- 4.8.12 When the options are exercised, the Group issues fresh issue of equity shares upon receipt of exercise price from the employees. The proceeds received are allocated to share capital upto the face value of shares issued, with any excess being accounted as Securities Premium in the Balance Sheet.

NOTES ACCOMPANYING CONSOLIDATED FINANCIAL STATEMENTS FOR THE YEAR ENDED 31ST MARCH, 2023

4.8.13 In case of forfeiture/lapse of stock option, which is not vested, then to such extent, expenses shall be reversed in Statement of Profit and Loss and if expires unexercised, the related balance standing to the credit of the Employee Stock Options Reserve Account is transferred within other equity.

4.9 Government Grants

- 4.9.1 This being in the nature of Government grants, which are recognised at fair value when the Group's right to receive the same is established with reasonable assurance
- 4.9.2 In case of revenue related grant, the income is recognised on a systematic basis over the period for which it is intended to compensate an expense and is disclosed under "Other operating revenue" or netted off against corresponding expenses wherever appropriate. Receivables of such grants are shown under "Other Financial Assets".
- 4.9.3 Export benefits are accounted for in the year of exports based on eligibility and when there is no uncertainty in receiving the same. Receivables of such benefits are shown under "Other Financial Assets".
- 4.10 Foreign currency transactions
- 4.10.1 The financial statements are presented in Indian Rupees, which is also the Group's functional currency.
- 4.10.2 All transactions in foreign currency are recorded on initial recognition at their functional currency exchange rates prevailing on that date.
- 4.10.3 Monetary assets and liabilities in foreign currencies outstanding at the reporting date are translated to the functional currency at the exchange rates prevailing on the reporting date and the resultant gains or losses are recognised during the year in the Statement of Profit and Loss.
- 4.10.4 Non-monetary items which are carried at historical cost denominated at functional currency are reported using the exchange rates at the date of transaction.

Foreign Subsidiaries

4.10.5 In case of foreign subsidiaries, being non-integral foreign operations, revenue items are consolidated at the moving average rate during the year. All assets and liabilities are converted at rates prevailing at the end of the year. Any exchange difference arising on consolidation is recognised in the Exchange Fluctuation Reserve.

Foreign Branch Operations

Income and expenditure transactions are translated to functional currency using monthly moving average exchange rate.

Monetary assets and liabilities of foreign branch as at the reporting date are translated to the functional currency at the exchange rates prevailing on the reporting date and the resultant gains or losses are recognised during the year in the Statement of Profit and Loss.

Non-monetary items of foreign branch are carried at historical cost denominated at functional currency and are reported using the exchange rates at the transaction date.

- 4.11 Borrowing Costs
- 4.11.1 Borrowing cost include interest computed using Effective Interest Rate method, amortisation of ancillary costs incurred and exchange differences arising from foreign currency borrowings to the extent they are regarded as an adjustment to the interest cost.
- 4.11.2 Borrowing costs that are directly attributable to the acquisition, construction, production of a qualifying asset are capitalised as part of the cost of that asset which takes substantial period of time to get ready for its intended use. The Group determines the amount of borrowing cost eligible for capitalisation by applying capitalisation rate to the expenditure incurred on such cost. The capitalisation rate is determined based on the weighted average rate of borrowing cost applicable to the general borrowings of the Group which are outstanding during the period, other than borrowings made specifically towards purchase of the qualifying asset. To the extent that funds are borrowed specifically for the purpose of obtaining a qualifying asset, the amount of borrowing cost eligible for capitalisation on that asset is determined as the actual borrowing costs incurred on that borrowing during the period less any income on the temporary investment of those borrowings. The amount of borrowing cost that the Group capitalises does not exceed the amount of borrowing cost incurred during that period. All other borrowings cost are expensed in the period in which they occur.

4.12 Earnings per Share

4.12.1 Net Profit / (Loss) after tax attributable to equity shareholders is divided by the weighted average number of equity shares including un-allotted bonus shares outstanding if any, during the year, after deducting treasury shares which represents holding of its own shares indirectly through associates by way of reciprocal interests.

NOTES ACCOMPANYING CONSOLIDATED FINANCIAL STATEMENTS FOR THE YEAR ENDED 31ST MARCH, 2023

- 4.12.2 Diluted Earnings per share is calculated by dividing the profit/(loss) attributable to equity shareholders by the weighted average number of equity shares including un-allotted bonus shares outstanding during the year and potential equity shares arising out of employee stock options.
- 4.12.3 Where an item of income or expense which is otherwise required to be recognised in the Statement of Profit and Loss is debited or credited to Equity, the amount in respect thereof is suitably adjusted in Net profit for the purpose of computing Earnings per share.
- 4.12.4 The Group do not have any potential equity shares.
- 4.13 Impairment of Non-Financial Assets
- 4.13.1 The carrying values of assets include property, plant and equipment, investment properties, cash generating units and intangible assets are reviewed for impairment at each Balance Sheet date, if there is any indication of impairment based on internal and external factors.
- 4.13.2 Non-financial assets are treated as impaired when the carrying amount of such asset exceeds its recoverable value. After recognition of impairment loss, the depreciation for the said assets is provided for remaining useful life based on the revised carrying amount, less its residual value if any, on straight line basis.
- 4.13.3 An impairment loss is charged to the Statement of Profit and Loss in the year in which an asset is identified as impaired.
- 4.13.4 An impairment loss is reversed when there is an indication that the impairment loss may no longer exist or may have decreased.
- 4.14 Provisions, Contingent Liabilities and Contingent Assets
- 4.14.1 Provisions involving substantial degree of estimation in measurement are recognised when there is a present obligation as a result of past events and it is probable that there will be an outflow of resources embodying economic benefits in respect of which a reliable estimate can be made.
- 4.14.2 Provisions are discounted if the effect of the time value of money is material, using pre-tax rates that reflects the risks specific to the liability. When discounting is used, an increase in the provisions due to the passage of time is recognised as finance cost. These provisions are reviewed at each Balance Sheet date and adjusted to reflect the current best estimates.
- 4.14.3 Insurance claims are accounted on the basis of claims admitted or expected to be admitted and to the extent that the amount recoverable can be measured reliably and it is reasonable to expect ultimate collection. Any subsequent change in the recoverability is provided for Contingent Assets are not recognised.
- 4.14.4 Contingent liability is a possible obligation that may arise from past events and its existence will be confirmed only by occurrence or non-occurrence of one or more uncertain future events not wholly within the control of the Group or it is not probable that an outflow of resources embodying economic benefits will be required to settle the obligation and the same are not recognised but disclosed in the financial statements.
- 4.15 Intangible Assets
- 4.15.1 The costs of computer software acquired and its subsequent improvements are capitalised. Internally generated software is not capitalized and the expenditure is recognized in the Statement of Profit and Loss in the year in which the expenditure is incurred.
- 4.15.2 Intangible Assets are amortised over their estimated useful life on straight line method. The estimated useful lives of intangible assets are assessed by the internal technical team. Its accounting classification is given below:

Nature of Intangible assets	Estimated useful life	Amortisation of Intangible assets	Accounting classification
Computer software	3 - 6 years	Computer software	Depreciation & Amortisation

- 4.15.3 The intangible assets that are under development phase are carried at cost including related expenses and attributable interest, and are recognised as Intangible assets under development.
- 4.15.4 The residual values, useful lives and methods of depreciation of intangible asset are reviewed at each reporting date and adjusted prospectively, if appropriate.
- 4.16 Investment Properties
- 4.16.1 An investment in land or buildings both furnished and unfurnished, which are held for earning rentals or capital appreciation or both rather than for use in the production or supply of goods or services or for administrative purposes or sale in the ordinary course of business, are classified as investment properties.

NOTES ACCOMPANYING CONSOLIDATED FINANCIAL STATEMENTS FOR THE YEAR ENDED 31ST MARCH, 2023

- 4.16.2 Investment properties are stated at cost, net of accumulated depreciation and impairment loss, if any except freehold land which is carried at cost.
- 4.16.3 The Group identifies the significant parts of investment properties separately which are required to be replaced at intervals. Such parts are depreciated separately based on their specific useful lives determined on best estimate basis upon technical advice. The cost of replacement of significant parts are capitalised and the carrying amount of replaced parts are de-recognised. Other expenses including day-to-day repair and maintenance expenditure and cost of replacing parts that does not meet the capitalisation criteria, are charged to the Statement of Profit and Loss for the period during which such expenses are incurred.
- 4.16.4 Depreciation on investment properties are calculated on straight-line method based on useful life of the significant components.

Asset type	Useful life ranging from
Buildings under Investment properties	30 to 60 years

- 4.16.5 Investment properties are eliminated from the financial statements on disposal or when no further benefit is expected from its use and disposal. Gains or losses arising from disposal, measured as the difference between the net disposal proceeds and the carrying amount of such investment properties, are recognised in the Statement of Profit and Loss. Amount received towards investment properties that are impaired and derecognized in the financial statements, are recognized in Statement of Profit and Loss, when the recognition criteria are met.
- 4.16.6 The residual values, useful lives and methods of depreciation of investment properties are reviewed at each reporting date and adjusted prospectively, if appropriate.

4.17 Operating Segments

Operating segment has been identified on the basis of nature of products and reported in a manner consistent with the internal reporting provided to Chief Operating Decision Maker.

The Group has three operating/reportable segments viz. Building products, Textile and Wind power generation.

The inter-segment transfers of units of power from windmills are recognized at the applicable tariff rates of the electricity boards for the purpose of segment reporting as per the relevant accounting standard.

Costs are allocated to the respective segment based upon the actual incidence of respective cost. Unallocated items include general other income and expenses which are not allocated to any business segment.

4.18 Financial Instruments

- 4.18.1 A financial instrument is any contract that gives rise to a financial asset of one entity and a financial liability or equity instrument of another entity.
- 4.18.2 Financial assets and liabilities are offset and the net amount is presented in the Balance sheet when and only when the Group has a legal right to offset the recognised amounts and intends either to settle on a net basis or to realise the assets and settle the liabilities simultaneously.
- 4.18.3 The Group initially determines the classification of financial assets and liabilities. After initial recognition, no re-classification is made for financial assets which are categorised as equity instruments at FVTOCI and financial assets / liabilities that are specifically designated as FVTPL. However, other financial assets are re-classifiable when there is a change in the business model of the Group. When the Group reclassifies the financial assets, such reclassifications are done prospectively from the first day of the immediately next reporting period. The Group does not restate any previously recognised gains, losses including impairment gains or losses or interest.

Financial Assets

- 4.18.4 Financial assets comprises of investments in equity and mutual funds, trade receivables, cash and cash equivalents and other financial assets.
- 4.18.5 Investment in equity instrument and mutual funds are recognised based on the date of contract note where the transaction is entered through stock exchanges and based on date of allotment in respect of others.
- 4.18.6 Depending on the business model (i.e) nature of transactions for managing those financial assets and its contractual cash flow characteristics, the financial assets are initially measured at fair value and subsequently measured and classified at:
 - a) Amortised cost; or
 - b) Fair value through other comprehensive income (FVTOCI); or
 - c) Fair value through profit or loss (FVTPL)

Amortised cost represents carrying amount on initial recognition at fair value plus or minus transaction cost.

NOTES ACCOMPANYING CONSOLIDATED FINANCIAL STATEMENTS FOR THE YEAR ENDED 31st MARCH, 2023

4.18.7 Financial assets are measured at FVTPL except for those financial assets whose contractual terms give rise to cash flows on specified dates that represents solely payments of principal and interest thereon, are measured as detailed below depending on the business model:

Classification	Business Model
Amortised cost	The objective of the Group is to hold and collect the contractual cash flows till maturity. In other words, the Group do not intend to sell the instrument before its contractual maturity to realise its fair value changes.
FVTOCI	The objective of the Group is to collect its contractual cash flows and selling financial assets.

Investment in equity of subsidiary and associates are carried at cost (i.e) previous GAAP carrying amount as the date of transition to Ind AS. The Group has exercised an irrevocable option at time of initial recognition to measure the changes in fair value of other equity investments at FVTOCI. Accordingly, the Group classifies its financial assets for measurement as below:

Classification	Name of Financial Assets
Amortised cost	Trade receivables, Loans and advances to subsidiary Group, employees and related parties, deposits, IPA receivable, interest receivable, unbilled revenue and other advances recoverable in cash or kind.
FVTOCI	Equity investments in companies other than Subsidiary & Associate as an option exercised at the time of initial recognition.
FVTPL	Investments in mutual funds, forward exchange contracts.

4.18.8 Financial assets are derecognised (i.e) removed from the financial statements, when its contractual rights to the cash flows expire or upon transfer of the said assets. The Group also derecognises when it has an obligation to adjust the cash flows arising from the financial asset with third party and either upon transfer of:

- a. significant risk and rewards of the financial asset, or
- b. control of the financial asset

However, the Group continue to recognise the transferred financial asset and its associated liability to the extent of its continuing involvement, which are measured on the basis of retainment of its rights and obligations of financial asset. The Company has applied the de-recognition requirements prospectively.

- 4.18.9 Upon derecognition of its financial asset or part thereof, the difference between the carrying amount measured at the date of recognition and the consideration received including any new asset obtained less any new liability assumed shall be recognised in the Statement of Profit and Loss.
- 4.18.10 For impairment purposes, significant financial assets are tested on individual basis at each reporting date. Other financial assets are assessed collectively in groups that share similar credit risk characteristics. Accordingly, the impairment testing is done retrospectively on the following basis:

Name of Financial asset	Impairment testing methodology
Trade receivables	Expected Credit Loss model (ECL) is applied. The ECL over lifetime of the assets are estimated by using a provision matrix which is based on historical loss rates reflecting current conditions and forecasts of future economic conditions which are grouped on the basis of similar credit characteristics such as nature of industry, customer segment, past due status and other factors that are relevant to estimate the expected cash loss from these assets.
Other Financial assets	When the credit risk has not increased significantly, 12 month ECL is used to provide for impairment loss. When there is significant change in credit risk since initial recognition, the impairment is measured based on probability of default over the life time. If, in a subsequent period, credit quality of the instrument improves such that there is no longer a significant increase in credit risk since initial recognition, then the entity reverts to recognising impairment loss allowance based on 12 month ECL.

NOTES ACCOMPANYING CONSOLIDATED FINANCIAL STATEMENTS FOR THE YEAR ENDED 31ST MARCH, 2023

Financial Liabilities

4.18.11 Financial liabilities comprises of Borrowings from Banks, Trade payables, Derivative financial instruments, Financial guarantee obligation and other financial liabilities.

4.18.12 The Group measures its financial liabilities as below:

Measurement basis	Name of Financial liabilities
Amortised cost	Borrowings, Debentures, Trade payables, Interest accrued, Unclaimed / Disputed dividends, Security deposits and other financial liabilities not for trading,
FVTPL	Foreign exchange Forward contracts being derivative contracts do not qualify for hedge accounting under Ind AS 109 and other financial liabilities held for trading.

- 4.18.13 Financial guarantee contracts issued by the Group are those contracts that require a payment to be made to reimburse the holder for a loss it incurs because the specified debtor fails to make a payment when due in accordance with the terms of a debt instrument. Transaction cost of financial guarantee contracts that are directly attributable to the issuance of the guarantee are recognised initially as a liability at fair value. Subsequently, the liability is measured at the higher of the amount of loss allowance determined as per impairment requirements of Ind AS 109 and the amount recognised less cumulative amortization.
- 4.18.14 Financial liabilities are derecognised when and only when it is extinguished (i.e) when the obligation specified in the contract is discharged or cancelled or expired.
- 4.18.15 Upon derecognition of its financial liabilities or part thereof, the difference between the carrying amount of a financial liability that has been extinguished or transferred to another party and the consideration paid including any non-cash assets transferred or liabilities assumed is recognised in the Statement of Profit and Loss.

4.19 Fair value measurement

- 4.19.1 Fair value is the price that would be received to sell an asset or paid to transfer a liability in an orderly transaction between market participants at the measurement date.
- 4.19.2 The fair value of an asset or a liability is measured using the assumptions that the market participants would use when pricing the asset or liability, assuming that the market participants act in the economic best interest.
- 4.19.3 All assets and liabilities for which fair value is measured are disclosed in the financial statements are categorised within fair value hierarchy based on the lowest level input that is significant to the fair value measurement as a whole. The fair value hierarchy is described as below:
 - Level 1: Unadjusted quoted prices in active markets for identical assets or liabilities
 - Level 2: Valuation techniques for which the lowest level inputs that are significant to the fair value measurement are directly or indirectly observable.
 - Level 3: Valuation techniques for which the lowest level inputs that are significant to the fair value measurement are unobservable.
- 4.19.4 For assets and liabilities that are recognised in the Balance sheet on a recurring basis, the Group determines whether transfers have occurred between levels in the hierarchy by reassessing categorisation at the end of each reporting period (i.e) based on the lowest level input that is significant to the fair value measurement as a whole.
- 4.19.5 For the purpose of fair value disclosures, the Group has determined the classes of assets and liabilities based on the nature, characteristics and risks of the assets or liabilities and the level of the fair value hierarchy as explained above.
- 4.19.6 The basis for fair value determination for measurement and / or disclosure purposes is detailed below:

Investments in Equity / Mutual Funds

The fair value is determined by reference to their quoted prices at the reporting date. In the absence of the quoted price, the fair value of the equity is measured using valuation techniques.

Trade and other receivables

The fair value is estimated as the present value of the future cash flows, discounted at the market rate of interest at the reporting date. However, the fair value generally approximates the carrying amount due to the short term nature of such assets.

NOTES ACCOMPANYING CONSOLIDATED FINANCIAL STATEMENTS FOR THE YEAR ENDED 31ST MARCH, 2023

Forward exchange contracts

The fair value of forward exchange contracts is based on the quoted price if available; otherwise it is estimated by discounting the difference between contractual forward price and current forward price for the residual maturity of the contract using government bond rates.

Non-derivative financial liabilities

The fair value of non-derivative financial liabilities viz, soft loan from government, deferred sales tax liability, borrowings are determined for disclosure purposes calculated based on the present value of future principal and interest cash flows, discounted at the market rate of interest at the reporting date.

Financial guarantee obligation

The fair value of financial guarantee obligation with reference to loan availed by subsidiary/associates is determined on the basis of estimated cost involved in securing equivalent size of the guarantees from bank.

Investment Properties

The fair value is determined for disclosure purposes based on an annual evaluation performed by an external technical team measured using the technique of quoted prices for similar assets in the active markets and further moderated by market corroborated inputs.

5. SIGNIFICANT ESTIMATES AND JUDGEMENTS

The preparation of the financial statements requires management to make judgements, estimates and assumptions that affect the reported amounts of revenues, expenses, assets and liabilities and the accompanying disclosures, and the disclosure of contingent liabilities. Actual results could vary from these estimates. The estimates and underlying assumptions are reviewed on an on-going basis. Revisions to accounting estimates are recognised in the period in which the estimate is revised if the revision effects only that period or in the period of the revision or future periods, if the revision affects both current and future years.

Accordingly, the management has applied the following estimates / assumptions / judgements in preparation and presentation of financial statements:

Property, Plant and Equipment, Intangible Assets and Investment Properties

The residual values and estimated useful life of PPEs, Intangible Assets and Investment Properties are assessed by technical team duly reviewed by the management at each reporting date. Wherever the management believes that the assigned useful life and residual value are appropriate, such recommendations are accepted and adopted for computation of depreciation/ amortisation. Also, management judgement is exercised for classifying the asset as investment properties or vice versa.

Revenue Recognition

Significant management judgement is exercised in determining the transaction price and discounts to customer which is based on market factors namely demand and supply. The Group offers credit period to customers for which there is no financing component.

Current Taxes

Calculations of income taxes for the current period are done based on applicable tax laws and management's judgement by evaluating positions taken in tax returns and interpretations of relevant provisions of law.

Deferred Tax Asset (Including MAT Credit Entitlement)

Significant management judgement is exercised by reviewing the deferred tax assets at each reporting date to determine the amount of deferred tax assets that can be retained / recognised, based upon the likely timing and the level of future taxable profits together with future tax planning strategies.

Contingent Liabilities

Management judgement is exercised for estimating the possible outflow of resources, if any, in respect of contingencies / claims / litigations against the Company as it is not possible to predict the outcome of pending matters with accuracy.

Impairment of Trade receivables

The impairment for financial assets are done based on assumptions about risk of default and expected loss rates. The assumptions, selection of inputs for calculation of impairment are based on management judgement considering the past history, market conditions and forward looking estimates at the end of each reporting date.

Impairment of Non-financial assets (PPE/Intangible Assets/Investment Properties)

The impairment of non-financial assets is determined based on estimation of recoverable amount of such assets. The assumptions used in computing the recoverable amount are based on management judgement considering the timing of future cash flows, discount rates and the risks specific to the asset.

Provisions

The timing of recognition requires application of judgement to the existing facts and circumstances that may be subject to change. The litigations and claims to which the Group is exposed are assessed by the management and in certain cases with the support of external experts. The amounts are determined by discounting the expected future cash flows at a pre-tax rate that reflects the current market assessments of the time value of money and the risks specific to the liability

Defined Benefit Plans and Other long term benefits

The cost of the defined benefit plan and other long term benefits, and the present value of such obligation are determined by the independent actuarial valuer. Management believes that the assumptions used by the actuary in determination of the discount rate, future salary increases, mortality rates and attrition rates are reasonable. Due to the complexities involved in the valuation and its long term nature, this obligation is highly sensitive to changes in these assumptions.

Employee Stock Options

Significant management judgement is exercised in determination of the most appropriate valuation model, most appropriate inputs to the valuation model including the expected life of the share option, volatility, dividend yield, risk free rate and the number of options that are expected to vest as at the reporting date. Management believes that the assumptions used by the valuer are reasonable.

Fair value measurement of financial instruments

When the fair values of financial assets and financial liabilities could not be measured based on quoted prices in active markets, management uses valuation techniques including the Discounted Cash Flow (DCF) model, to determine its fair value the inputs to these models are taken from observable markets where possible, but where this is not feasible, a degree of judgement is exercised in establishing fair values. Judgements include considerations of inputs such as liquidity risk, credit risk and volatility.

Impairment of Investments in Subsidiaries /Associates

Significant management judgement is exercised in determining whether the investment in subsidiaries / associates are impaired or not is on the basis of its nature of long term strategic investments and business projections.

Interests in other entities

The management believes that wherever there is significant influence over certain companies belong to its group, such companies are treated as Associate companies even though it holds less than 20% of the voting rights. Significant management judgement is exercised in determining the interests in other entities to determine whether such associates are individually immaterial or not for the purpose of disclosure requirements

			Gross block	block			Depreciation And Amortisation	nd Amortisation		Net block	olock
Particulars	Year	As At 01-Apr-2022	Additions	Withdrawals/ Adjustments	As At 31-Mar-2023	As At 01-Apr-2022	For the Year 2022-23	Withdrawals/ Adjustments	As At 31-Mar-2023	As At 31-Mar-2023	As at 31-Mar-2022
	2022-23	2,289.43	21.93	•	2,311.36	1	•	•	1	2,311.36	2,289.43
LAND - FKEE HULD	2021-22	2,259.10	33.04	2.71	2,289.43	'		•		2,289.43	2,259.10
	2022-23	1,596.63			1,596.63	259.60	21.75	1	281.35	1,315.28	1,337.03
נאוע - נבאטב הטנע	2021-22	1,590.34	'	(6.29)	1,596.63	235.45	21.75	(2.40)	259.60	1,337.03	1,354.89
	2022-23	20,805.67	1,158.74		21,964.41	7,827.31	524.54	1.32	8,350.53	13,613.88	12,978.36
DUILUINGS	2021-22	19,800.63	812.84	(192.20)	20,805.67	7,142.25	497.28	(187.78)	7,827.31	12,978.36	12,658.38
	2022-23	20.68			20.68	19.65			19.65	1.03	1.03
	2021-22	20.68	'		20.68	19.65		'	19.65	1.03	1.03
	2022-23	65,575.38	5,466.75	1,155.46	69,886.67	34,423.85	1,930.30	875.22	35,478.93	34,407.74	31,151.53
	2021-22	59,986.63	6,168.88	580.13	65,575.38	33,033.22	1,833.13	442.50	34,423.85	31,151.53	26,953.41
	2022-23	10,523.80	1,012.68	237.47	11,299.01	6,877.70	685.60	218.08	7,345.22	3,953.79	3,646.10
ELEC I RICAL MACHINERI	2021-22	9,550.64	1,085.24	112.08	10,523.80	6,330.31	642.09	94.70	6,877.70	3,646.10	3,220.33
FURNITURE & OFFICE	2022-23	727.39	65.56	38.90	754.05	473.61	63.07	33.80	502.88	251.17	253.78
EQUIPMENTS	2021-22	645.53	86.74	4.88	727.39	419.99	58.18	4.56	473.61	253.78	225.54
אבחוטו בנ	2022-23	644.20	41.92	78.80	607.32	500.85	30.73	74.44	457.14	150.18	143.35
V ETILCEED	2021-22	635.74	58.14	49.68	644.20	514.54	28.07	41.76	500.85	143.35	121.20
Total Tanaible Accets	2022-23	1,02,183.18	7,767.58	1,510.63	1,08,440.13	50, 382.57	3,255.99	1,202.86	52,435.70	56,004.43	51,800.61
intal - Ialiyinte Assets	2021-22	94,489.29	8,244.88	550.99	1.02.183.18	47.695.41	3.080.50	393.34	50.382.57	51,800.61	46,793.88

NOTES ACCOMPANYING CONSOLIDATED FINANCIAL STATEMENTS FOR THE YEAR ENDED 31ST MARCH, 2023

The Company has not revalued it Property, Plant and Equipment (including Right-of-Use Asset) since the Company has adopted cost model as its accounting policy to an entire class of Property, Plant and Equipment in accordance with Ind AS 16. The carrying amount of movable fixed assets of the company have been hypothecated by the way of pari passu first charge as security for Long Term Borrowings. q

c

INTANGIBLE ASSETS 6B.

5	2022-23	1,438.30	11.56		1,449.86	1,039.65	132.91		1,172.56	277.30	398.65
computer sontware	2021-22	1,218.49	219.81	•	1,438.30	853.56	186.09	•	1,039.65	398.65	364.93
Total Intonaible Accete	2022-23	1,438.30	11.56	•	1449.86	1039.65	132.91	•	1172.56	277.30	398.65
	2021-22	1,218.49	219.81		1,438.30	853.56	186.09		1,039.65	398.65	364.93

NOTES: (a)

CAPITAL WORK IN PROGRESS 6C.

3,600.33	1,943.42	•	•	•	•	1,943.42	8,244.88	6,587.97	3,600.33	2021-22	אוומו אטוא ווו
1,943.42	1,229.43		1	1	1	1,229.43	7,767.58	7,053.59	1,943.42	2022-23	ottol work in prograes

Notes: Refer Note No. 49 (b) for information relating to Ageing Schedule.

NOTES ACCOMPANYING CONSOLIDATED FINANCIAL STATEMENTS FOR THE YEAR ENDED 31st MARCH, 2023

6D DEDUCTIONS / ADJUSTMENTS IN GROSS BLOCK OF PPE COMPRISES OF:

		2022-23			2021-22	
Particulars	Sale of Asset	Other Adjustment	Total	Sale of Asset	Other Adjustment	Total
LAND - FREEHOLD	-	-	-	-	2.71	2.71
LAND - LEASE HOLD	-	-	-	-	(6.29)	(6.29)
BUILDINGS	-	-	-	-	(192.20)	(192.20)
PLANT & MACHINERY	990.79	164.67	1,155.46	541.89	38.24	580.13
ELECTRICAL MACHINERY	259.22	(21.75)	237.47	92.77	19.31	112.08
FURNITURE	44.57	(6.82)	37.75	0.26	-	0.26
OFFICE EQUIPMENTS	1.21	(0.06)	1.15	4.62	-	4.62
VEHICLES	78.05	0.75	78.80	49.68	-	49.68
TOTAL TANGIBLE ASSETS	1,373.84	136.79	1,510.63	689.22	(138.23)	550.99

Note: Other Adjustments represent asets that were damaged / discarded and derecognised from financial statements since no future benefits is expected from its use or disposal.

7. INVESTMENT PROPERTY

			GROS	SS BLOCK		DE	EPRECIATION A	ND AMORTISATIC	N	NET E	BLOCK
Particulars	YEAR	As At 01-APR-2022	Additions	Withdrawals/ Adjustments	As At 31-MAR-2023	As At 01-APR-2022	For the year 2022-23	Withdrawals/ Adjustments	As At 31-MAR-2023	As At 3 1-MAR-2023	As At 01-APR-2022
LAND -	2022-23	2.71	-	-	2.71	-	-	-	-	2.71	2.71
FREEHOLD	2021-22	-	2.71	-	2.71	-	-	-	-	2.71	-
LAND - LEASE	2022-23	-	-	-	-	-	-	-	-	-	-
HOLD	2021-22	6.29	-	6.29	-	2.40	-	2.40	-	-	3.89
BUILDINGS	2022-23		-	-	84.84	29.18	1.32	-	30.50	54.34	55. 66
DUILDINGS	2021-22	277.04	18.04	210.24	84.84	216.96	1.32	189.10	29.18	55.66	60.08
TOTAL TANGIBLE	2022-23	87.55	-	-	87.55	29.18	1.32	-	30.50	57.05	58.37
ASSETS	2021-22	283.33	20.75	216.53	87.55	219.36	1.32	191.50	29.18	58.37	63.97

a. The Company measured all of its Investment Property at Cost in accordance with Ind AS 40.

b. The Company has no restrictions on the disposal of its investment properties and no contractual obligations to purchase, construct or develop investment properties or for repairs, maintenance and enhancements.

c. The fair valuation of the investment properties are valued by Registed Valuer, measured using the technique of quoted prices for similar assets in the active markets or recent price of similar properties in less active markets and adjusted to reflect those differences. All resulting fair value estimates for investment properties as given below are included in Level 2.

Information regarding income and expenditure of Investment property

₹ In Lakhs

₹ In Lakhs

	As at 31.03.2023 ₹ In Lakhs	As a 31.03.202 ₹ In Lakh
Rental Income from Investment Properties	18.06	38.0
Direct Operating Expenses	3.59	9.6
Profit arising from Investment Properties before Depreciation and indirect expenses	14.47	28.4
ess: Depreciation	1.32	1.3
Profit arising from Investment Properties	13.15	27.
Fair Value of Investment property	2817.54	2,817.5

NOTES ACCOMPANYING CONSOLIDATED FINANCIAL STATEMENTS FOR THE YEAR ENDED 31ST MARCH, 2023

₹ In Lakhs

8 INVESTMENT IN ASSOCIATES (ACCOUNTED USING EQUITY METHOD)

Face As at 31-03-2023 As at 31-03-2022 Name of the Company Value per Number Amount Amount Number Share ₹ Quoted Investment - Fully paid Equity shares Α The Ramco Cements Limited 2,61,317.32 1.00 5,34,58,395 2,66,661.41 5,34,58,395 10.00 1,59,200 1,257.96 Rajapalayam Mills Limited 1,386.47 1,48,587 Ramco Systems Limited 10.00 71,09,711 37,129.46 54,67,376 36,617.04 Sub-Total (A) 3,05,177.34 2,99,192.32 Unquoted Investment - Fully paid Equity shares Associate Companies Ramco Industrial and Technology Services Limited 10.00 50,000 168.25 50,000 175.64 Madurai Trans carrier Ltd 1.00 3,09,00,000 203.44 3,09,00,000 203.44 1.00 38,03,78,615 38,03,78,615 1,257.30 Lynks Logistics Limited 2.27 Sub-Total (B) 373.96 1,636.38 Total Investments in Associates C= (A+B) 3,05,551.30 3,00,828.70 Aggregate Market Value of Quoted Investments 4,18,969.64 4,26,373.96 В Other Investment Quoted Investment - Fully paid Equity shares (designated at FVTOCI) Indian Bank 10.00 1,391 4.01 1,391 2.14 HDFC Limited 2.00 1,79,200 4,283.60 HDFC Bank Limited 1.00 11,000 11,000 177.05 161.74 4,447.48 Sub-Total (A) 181.06 Investments in Mutual Funds (measured at FVTPL) HDFC Mutual Fund 10.00 2,40,419 33.21 2,40,419 33.51 Sub-Total (B) 33.21 33.51 Total of Quoted Invewstments (A + B) 214.27 4,480.99 Aggregate Market Value of Quoted Investments 214.27 4,480.99 С Other Unquoted Non-Current Investments, Non-Trade Ramco Industries Employees Co-op Stores Limited 2,500 0.02 2,500 0.02 Sub-Total (C) 0.02 0.02 4,481.01 Total Other Investments (A+B+C) 214.29

a. Refer Note No.41 for information about interest in Associates using Equity Method

b. The carrying amount of Investment in Associates is tested for impairment in accordance with Ind AS 36. These investments are strategic and longterm in nature. Impairment testing is carried out for listed securities based on fair market value as per the stock exchange. However, in case of unlisted securities, impairment testing is carried out based on the recent trade transactions with third parties or DCF method or valuation report by an independent valuer provided by the investee, wherever applicable. Accordingly, no impairment is considered necessary as at the reporting date, except for a reduction in the investments by virtue of share of loss in associates in accordance with respective / applicable accounting standards

c. During the year, the company has been allotted 10613 equity shares of Rajapalayam Mills Ltd under rights issue entitlement for ₹ 60.39 lakhs.

d. During the year, the company has been allotted 1642335 equity shares of Ramco Systems Limited under rights issue entitlement for ₹ 4,500.00 lakhs.

e. During the year, the company has sold 179200 equity shares of HDFC Limited for ₹ 4,808.46 lakhs.

		As at 31.03.2023 ₹ In Lakhs	As 31.03.20 ₹ In Lak
9	LOANS AND OTHER FINANCIAL ASSETS [Non Current]		
	Loan given to Related Parties	1,000.00	1,000.0
	Security Deposit with Electricity Board	869.21	766.4
		1869.21	1766.4
	 a. The Company has not granted any loan or advance in the nature of loan parties that are repayable on demand or without specifying any terms or p b. Loan given to related party represents loan given to our Associate compa [PY: ₹ 1000.00 lakhs]. [Refer Note: 44 (b) (6)]. 	period of repayment	
10	OTHER NON CURRENT ASSETS		
	Unsecured and considered good		
	Capital Advances	191.15	717.7
	Advance to others	0.80	0.8
		191.95	718.5
	Capital Advances includes Advance paid for purchase of Land from related party of		
11	INVENTORIES	41,000,00	24.052.2
	Rawmaterials Raw Materials in Transit	41,090.90 1,951.47	24,952.2 1,706.3
	Work-in-progress	4,584.80	5,683.3
	Finished goods	10,707.93	7,789.1
	Stock-In Trade	0.54	4.9
	Stores and spares	1,685.99	1,412.8
	Asset held for Sale	95.92	18.2
		60,117.55	41,567.1
	 a. Inventories are valued as per company's accounting policy. [Note No. 4.1 c b. The total carrying cost of inventories as at the reporting date has been hy c. During current year, some of the PPE with book value of ₹ 127.08 [PY: ₹ 31. of ₹ 48.21 [PY: ₹ 14.63 lakhs] is accounted. 	pothecated as security for Short	term Borrowing
12	TRADE RECEIVABLES (CURRENT)		
	Trade receivables, considered good - Unsecured	6,032.42	9,295.6
	Trade receivables, which have significant increase in Credit Risk	629.07	576.0
	Trade receivables, provision for Credit Risk	(629.07)	(576.0)
		6,032.42	9,295.6
	a. Trade receivables on account of goods are generally non-interest bearing a	and are with terms of 30 to 45 d	ays.
	b. No trade receivable are due from Directors or other officers of the company	y either severally or jointly with	any other perso
	c. Receivables from Associate Companies ₹ NIL lakhs [PY: NIL]		
	d. The total carrying amount of trade receivables has been hypothecated as	security for Short term Borrowin	igs.
		Receivables under Financial Risk	-

				As at 31.03.2023 ₹ In Lakhs	As 31.03.202 ₹ In Lakl
13A	CASH AND CASH EQUIVALENTS				
	Cash on Hand			3.54	3.5
	Balance with Bank Current Account			3,863.72	7,148.0
			-	3,867.26	7,151.5
	 Balance with Banks in Current account include a country where there is no repatriation rest period. 				
	b. Refer Note 46 for information about risk prof	ile of Cash and Cash	equivalents under F	inancial Risk Manager	nent.
13B	BANK BALANCES OTHER THAN CASH AND CASH	EOUIVALENTS			
	Margin Money	-		1,316.94	1,012.1
	Fixed Deposit			2,147.43	847.4
	Balance with Bank - Unpaid Dividend Warrant Acc	count		12.66	12.4
	·		-	3,477.03	1,872.1
	Margin money is bank deposits which is held towa Raw material.	ards security to vario	ous Government dep	artments / LC opened	for purchase c
14	OTHER FINANCIAL ASSETS (CURRENT)				
	Security Deposit - Others		-	<u> </u>	180.1 180.1
15	OTHER CURRENT ASSETS		-	107.70	180.1
	Tax Credit - Indirect Taxes			434.21	496.3
	Advance to Suppliers			1,811.50	3,696.5
	Advance to Employees			59.57	40.0
	Prepaid Expenses			528.19	679.1
	Insurance Claims Receivable			336.13	
	Balance / Claims with Government Depts			32.36	45.7
		40.66	10.3		
	Other Current Assets		_		
			-	3,242.62	
16		sed input tax credit	- - availed under GST.	3,242.62	4,967.6
16	Other Current Assets Note: Tax Credit - Indirect taxes include un-utili against Out put tax in the subsequent periods.	As at 31-	03-2023	3,242.62 These credits are ava As at 31-03	4,967.6 ailable for set-c 3-2022
16	Other Current Assets Note: Tax Credit - Indirect taxes include un-utili against Out put tax in the subsequent periods. EQUITY SHARE CAPITAL Particulars	As at 31- No. of Shares	03-2023 Amount	3,242.62 These credits are ava As at 31-03 No. of Shares	4,967.6 ailable for set-o 3-2022 Amount
16	Other Current Assets Note: Tax Credit - Indirect taxes include un-utili against Out put tax in the subsequent periods. EQUITY SHARE CAPITAL	As at 31-	03-2023	3,242.62 These credits are ava As at 31-03	4,967.6 ailable for set-co 3-2022 Amount 2,000.00
16 A.	Other Current Assets Note: Tax Credit - Indirect taxes include un-utili against Out put tax in the subsequent periods. EQUITY SHARE CAPITAL Particulars Authorised Capital Issued & Subscribed and Fully paid up shares	As at 31- No. of Shares 20,00,00,000	03-2023 Amount 2,000.00	3,242.62 These credits are ava As at 31-03 No. of Shares 20,00,00,000	4,967.6 ailable for set-co 3-2022 Amount 2,000.00
	Other Current Assets Note: Tax Credit - Indirect taxes include un-utiliagainst Out put tax in the subsequent periods. EQUITY SHARE CAPITAL Particulars Authorised Capital Issued & Subscribed and Fully paid up shares of ₹ 1/- each	As at 31- No. of Shares 20,00,00,000	03-2023 Amount 2,000.00	3,242.62 These credits are ava As at 31-03 No. of Shares 20,00,00,000	4,967.6 ailable for set-o 3-2022
	Other Current Assets Note: Tax Credit - Indirect taxes include un-utiliagainst Out put tax in the subsequent periods. EQUITY SHARE CAPITAL Particulars Authorised Capital Issued & Subscribed and Fully paid up shares of ₹ 1/- each Reconciliation of the number of Shares	As at 31- No. of Shares 20,00,00,000 8,68,09,060	03-2023 Amount 2,000.00 868.09	3,242.62 These credits are ava As at 31-03 No. of Shares 20,00,00,000 8,66,63,060	4,967.6 ailable for set-o 3-2022 Amount 2,000.00 866.6

NOTES ACCOMPANYING CONSOLIDATED FINANCIAL STATEMENTS FOR THE YEAR ENDED 31st MARCH, 2023

B. Terms / Rights / Restrictions attached to Equity shares

The Company has one class of equity shares having a face value of \mathfrak{T} 1/- each. Each shareholder is eligible for one vote per share held. The Company declares and pays dividend in Indian Rupees. In the event of liquidation of the company, the equity shareholders will be entitled to receive remaining assets of the company, after distribution of all preferential amounts. The distribution will be in proportion to the number of equity shares held by the shareholders.

C. The details of Shareholders holding more than 5% shares :

Name of the Shareholder	As at 31-	03-2023	As at 31-	03-2022
Name of the shareholder	No. of Shares	% held	No. of Shares	% held
The Ramco Cements Ltd	1,33,72,500	15.40	1,33,72,500	15.43
Rajapalayam Mills Limited	84,01,680	9.68	84,01,680	9.69
Shri P.R.Venketrama Raja	62,20,655	7.17	62,20,655	7.18
Smt.Nalina Ramalakshmi	62,50,655	7.20	62,50,655	7.21
Smt.Saradha Deepa	52,63,655	6.06	52,63,655	6.07
Shri Govindlal M Parikh*	52,57,181	6.06	51,56,145	5.95
Total	4,47,66,326	51.57	4,46,65,290	51.53

* - Shri Govindlal M Parikh holding joinly with Smt. Chinmay G Parikh

D. Shareholding of Promoters

Promoter Name	Sharehold end of t		% Change in Shareholding
Promoter Name	No of Shares	% of Total Shares	during the year
The Ramco Cements Ltd.	1,33,72,500	15.40	
Rajapalayam Mills Limited	84,01,680	9.68	
Smt. Nalina Ramalakshmi	62,50,655	7.20	
Shri P.R. Venketrama Raja	62,20,655	7.17	
Smt. Saradha Deepa	52,63,655	6.06	
Smt. R Sudarsanam	30,77,276	3.54	
Ramco Management Pvt. Ltd.	18,98,800	2.19	
Smt. Ramachandra Raja Chittammal	10,53,880	1.21	
Smt. P.V. Nirmala	4,00,000	0.46	
Shri S.R. Srirama Raja	2,43,000	0.28	
The Ramaraju Surgical Cotton Mills Ltd.	1,35,880	0.16	
Ramco Industrial and Technology Services Ltd.	90,000	0.10	
Shri N.R.K.Ramkumar Raja	89,640	0.10	
Shri N.R.K. Ramkumar Raja HUF	85,000	0.10	
RCDC Securities and Investments Pvt. Ltd.	43,000	0.05	
Smt. P.V. Srisandhya	42,400	0.05	
P.V. Abinav Ramasubramaniam Raja	40,000	0.05	
Ramco Pvt. Ltd.	39,600	0.05	
Ramco Agencies Pvt. Ltd.	22,200	0.03	
	4,67,69,821	53.88	

7	OTI		As at 31.03.2023	As a 31.03.202
7	A.	IER EQUITY Capital Reserve	₹ In Lakhs	₹ In Lakł
	71.	Balance as at beginning and end of the year	1,75,990.19	1,75,990.1
		Capita reserve inculdes ₹ 1260.71 Lakhs being incentives received under "Kutch Dever Fibre Cement Plant at Anjar, Bhuj in the State of Gujarat. The Scheme, inter-alia, se equivalent to 50% of the Incentives availed in the new project in the State of Gujarat date of commencement of commercial production and ₹ 174,729.48 Lakhs represent net fair value of the investments in Associates over the cost of the investment is rec reserve upon transition.	stipulates investmen within a period of 1 s excess of the Pare	t of the amour 0 years from th nt's share of th
	В.	Employee Stock Options Reserve		
		Balance as at beginning of the year	78.04	
		Add: Reserve created for fair value of ESOPs recognised over the vesting period	323.17	78.0
		Less: Amount transferred to Securities premium pursuant to exercise of stock options	(401.21)	
		Balance as at end of the year		78.0
		The share based payment reserve represent amount recognised towards the value of equity-settled share based payments granted to employees under ESOS 2021.		
	C.	Share premium Balance as at beginning and end of the year	209.53	209.
		Amount transferred from Employees Stock Option Reserve pursuant to exercise of	207.33	207.
		Stock Options	401.21	
		Amount transferred from Share Application money allotment pursuant to exercise	401.21	
		of Stock Options	3.63	
			614.37	209.
		Securities Premium was credited when shares are issued at a premium. The Company shares, to provide for premium payable on redemption of any redeemable preference write off preliminary expenses and to write off the expenses of or the commission pay of shares or debentures of the company.	nce shares or of any	/ debentures,
	D.	shares, to provide for premium payable on redemption of any redeemable preference write off preliminary expenses and to write off the expenses of or the commission pay of shares or debentures of the company. General Reserve	nce shares or of any aid or discount allow	/ debentures, /ed on, any iss
	D.	shares, to provide for premium payable on redemption of any redeemable preference write off preliminary expenses and to write off the expenses of or the commission pay of shares or debentures of the company.	nce shares or of any	v debentures, red on, any iss 46,103.
	D.	shares, to provide for premium payable on redemption of any redeemable preference write off preliminary expenses and to write off the expenses of or the commission pay of shares or debentures of the company. General Reserve Balance as at beginning of the year	nce shares or of any aid or discount allow 45,012.40	v debentures, ved on, any iss 46,103. 1,600. (2,691.0
	D.	shares, to provide for premium payable on redemption of any redeemable preference write off preliminary expenses and to write off the expenses of or the commission pay of shares or debentures of the company. General Reserve Balance as at beginning of the year Add: Amount transferred from Retained Earnings	nce shares or of any aid or discount allow 45,012.40 1,500.00	v debentures, ved on, any isso 46,103. 1,600. (2,691.0
	D.	shares, to provide for premium payable on redemption of any redeemable preference write off preliminary expenses and to write off the expenses of or the commission pay of shares or debentures of the company. General Reserve Balance as at beginning of the year Add: Amount transferred from Retained Earnings Transaction Cost	45,012.40 1,500.00 (64.12) 46,448.28 , 2013 wherein a po	/ debentures, /ed on, any iss 46,103. 1,600. (2,691.0 45,012./ prtion of profit
	D. E.	shares, to provide for premium payable on redemption of any redeemable preference write off preliminary expenses and to write off the expenses of or the commission pay of shares or debentures of the company. General Reserve Balance as at beginning of the year Add: Amount transferred from Retained Earnings Transaction Cost Balance as at end of the year General Reserve represents the statutory reserve in accordance with Companies Act apportioned to general reserve. Under Companies Act, 2013 transfer of any amount to of the Company. Retained Earnings	45,012.40 1,500.00 (64.12) 46,448.28 , 2013 wherein a po o General reserve is a	v debentures, red on, any iss 46,103. 1,600. (2,691.0 45,012.4 ortion of profit at the discretion
		shares, to provide for premium payable on redemption of any redeemable preference write off preliminary expenses and to write off the expenses of or the commission pay of shares or debentures of the company. General Reserve Balance as at beginning of the year Add: Amount transferred from Retained Earnings Transaction Cost Balance as at end of the year General Reserve represents the statutory reserve in accordance with Companies Act apportioned to general reserve. Under Companies Act, 2013 transfer of any amount to of the Company. Retained Earnings Balance as at beginning of the year	45,012.40 1,500.00 (64.12) 46,448.28 , 2013 wherein a po 0 General reserve is a 1,49,868.01	/ debentures, red on, any iss 46,103. 1,600. (2,691.0 45,012. ortion of profit at the discretion 1,21,188.
		shares, to provide for premium payable on redemption of any redeemable preference write off preliminary expenses and to write off the expenses of or the commission pay of shares or debentures of the company. General Reserve Balance as at beginning of the year Add: Amount transferred from Retained Earnings Transaction Cost Balance as at end of the year General Reserve represents the statutory reserve in accordance with Companies Act apportioned to general reserve. Under Companies Act, 2013 transfer of any amount to of the Company. Retained Earnings Balance as at beginning of the year Add: Profit for the year	At the second se	v debentures, ved on, any iss 46,103. 1,600. (2,691.0 45,012. ortion of profit at the discretion 1,21,188. 30,284.
		shares, to provide for premium payable on redemption of any redeemable preference write off preliminary expenses and to write off the expenses of or the commission pay of shares or debentures of the company. General Reserve Balance as at beginning of the year Add: Amount transferred from Retained Earnings Transaction Cost Balance as at end of the year General Reserve represents the statutory reserve in accordance with Companies Act apportioned to general reserve. Under Companies Act, 2013 transfer of any amount to of the Company. Retained Earnings Balance as at beginning of the year	45,012.40 1,500.00 (64.12) 46,448.28 , 2013 wherein a po 0 General reserve is a 1,49,868.01	v debentures, ved on, any iss 46,103. 1,600. (2,691.0 45,012.4 ortion of profit at the discretion 1,21,188. 30,284. (5.0
		shares, to provide for premium payable on redemption of any redeemable preference write off preliminary expenses and to write off the expenses of or the commission pay of shares or debentures of the company. General Reserve Balance as at beginning of the year Add: Amount transferred from Retained Earnings Transaction Cost Balance as at end of the year General Reserve represents the statutory reserve in accordance with Companies Act apportioned to general reserve. Under Companies Act, 2013 transfer of any amount to of the Company. Retained Earnings Balance as at beginning of the year Add: Profit for the year Add: Transfer from FVTOCI Reserve	45,012.40 1,500.00 (64.12) 46,448.28 , 2013 wherein a po 5 General reserve is a 1,49,868.01 12,252.12 4,910.19	v debentures, ved on, any iss 46,103. 1,600. (2,691.0 45,012.4 ortion of profit at the discretion 1,21,188. 30,284. (5.0
		shares, to provide for premium payable on redemption of any redeemable preference write off preliminary expenses and to write off the expenses of or the commission pay of shares or debentures of the company. General Reserve Balance as at beginning of the year Add: Amount transferred from Retained Earnings Transaction Cost Balance as at end of the year General Reserve represents the statutory reserve in accordance with Companies Act apportioned to general reserve. Under Companies Act, 2013 transfer of any amount to of the Company. Retained Earnings Balance as at beginning of the year Add: Transfer from FVTOCI Reserve Balance available for Appropriations Less: Appropriations Dividend distributed	45,012.40 1,500.00 (64.12) 46,448.28 , 2013 wherein a po 5 General reserve is a 1,49,868.01 12,252.12 4,910.19	v debentures, ved on, any iss 46,103. 1,600. (2,691.0 45,012.4 ortion of profit at the discretion 1,21,188. 30,284. (5.0 1,51,468.0
		shares, to provide for premium payable on redemption of any redeemable preference write off preliminary expenses and to write off the expenses of or the commission pay of shares or debentures of the company. General Reserve Balance as at beginning of the year Add: Amount transferred from Retained Earnings Transaction Cost Balance as at end of the year General Reserve represents the statutory reserve in accordance with Companies Act apportioned to general reserve. Under Companies Act, 2013 transfer of any amount to of the Company. Retained Earnings Balance as at beginning of the year Add: Profit for the year Add: Transfer from FVTOCI Reserve Balance available for Appropriations Less: Appropriations Dividend distributed Amount transferred to General Reserve	A5,012.40 1,500.00 (64.12) 46,448.28 2013 wherein a po 5 General reserve is a 1,49,868.01 12,252.12 4,910.19 1,67,030.32 (866.63) (1,500.00)	v debentures, ved on, any iss 46,103. 1,600. (2,691.0 45,012. vrtion of profit at the discretion 1,21,188. 30,284. (5.0 1,51,468.0 (1,600.0
		shares, to provide for premium payable on redemption of any redeemable preference write off preliminary expenses and to write off the expenses of or the commission pay of shares or debentures of the company. General Reserve Balance as at beginning of the year Add: Amount transferred from Retained Earnings Transaction Cost Balance as at end of the year General Reserve represents the statutory reserve in accordance with Companies Act apportioned to general reserve. Under Companies Act, 2013 transfer of any amount to of the Company. Retained Earnings Balance as at beginning of the year Add: Transfer from FVTOCI Reserve Balance available for Appropriations Less: Appropriations Dividend distributed	At the second se	v debentures, ved on, any isso 46,103 1,600.((2,691.0) 45,012 ortion of profit at the discretion 1,21,188 30,284.((5.0) 1,51,468.0 (1,600.0)
		shares, to provide for premium payable on redemption of any redeemable preference write off preliminary expenses and to write off the expenses of or the commission pay of shares or debentures of the company. General Reserve Balance as at beginning of the year Add: Amount transferred from Retained Earnings Transaction Cost Balance as at end of the year General Reserve represents the statutory reserve in accordance with Companies Act apportioned to general reserve. Under Companies Act, 2013 transfer of any amount to of the Company. Retained Earnings Balance as at beginning of the year Add: Profit for the year Add: Transfer from FVTOCI Reserve Balance available for Appropriations Less: Appropriations Dividend distributed Amount transferred to General Reserve	At the second se	<pre>/ debentures, red on, any isso 46,103 1,600.0 (2,691.0 45,012.4 rrtion of profit at the discretion 1,21,188 30,284.0 (5.0 1,51,468.0 (1,600.0 1,49,868.0</pre>
		shares, to provide for premium payable on redemption of any redeemable preference write off preliminary expenses and to write off the expenses of or the commission pay of shares or debentures of the company. General Reserve Balance as at beginning of the year Add: Amount transferred from Retained Earnings Transaction Cost Balance as at end of the year General Reserve represents the statutory reserve in accordance with Companies Act apportioned to general reserve. Under Companies Act, 2013 transfer of any amount to of the Company. Retained Earnings Balance as at beginning of the year Add: Profit for the year Add: Transfer from FVTOCI Reserve Balance available for Appropriations Less: Appropriations Dividend distributed Amount transferred to General Reserve Balance as at end of the year Retained Earnings represent the undistributed profits of the Company that has be transfer to other Reserves.	At the second se	<pre>/ debentures, red on, any isso 46,103 1,600.0 (2,691.0 45,012.4 rrtion of profit at the discretion 1,21,188 30,284.0 (5.0 1,51,468.0 (1,600.0 1,49,868.0</pre>
	E.	shares, to provide for premium payable on redemption of any redeemable preference write off preliminary expenses and to write off the expenses of or the commission pay of shares or debentures of the company. General Reserve Balance as at beginning of the year Add: Amount transferred from Retained Earnings Transaction Cost Balance as at end of the year General Reserve represents the statutory reserve in accordance with Companies Act apportioned to general reserve. Under Companies Act, 2013 transfer of any amount to of the Company. Retained Earnings Balance as at beginning of the year Add: Profit for the year Add: Transfer from FVTOCI Reserve Balance available for Appropriations Less: Appropriations Dividend distributed Amount transferred to General Reserve Balance as at end of the year Retained Earnings represent the undistributed profits of the Company that has be	At the second se	<pre>/ debentures, red on, any isso 46,103 1,600.0 (2,691.0 45,012.4 rrtion of profit at the discretion 1,21,188 30,284.0 (5.0 1,51,468.0 (1,600.0 1,49,868.0</pre>
	E.	 shares, to provide for premium payable on redemption of any redeemable preference write off preliminary expenses and to write off the expenses of or the commission payof shares or debentures of the company. General Reserve Balance as at beginning of the year Add: Amount transferred from Retained Earnings Transaction Cost Balance as at end of the year General Reserve represents the statutory reserve in accordance with Companies Act apportioned to general reserve. Under Companies Act, 2013 transfer of any amount to of the Company. Retained Earnings Balance as at beginning of the year Add: Profit for the year Add: Transfer from FVTOCI Reserve Balance available for Appropriations Less: Appropriations Dividend distributed Amount transferred to General Reserve Balance as at end of the year Retained Earnings represent the undistributed profits of the Company that has be transfer to other Reserves. Fair Value through Other Comprehensive Income Reserve (FVTOCI Reserve) 	At a constraint of a constrain	/ debentures, red on, any isso 46,103 1,600.0 (2,691.0 45,012 ortion of profit at the discretion 1,21,188 30,284 (5.0 1,51,468.0 (1,600.0 1,49,868.0 Company, aft 4039.
	E.	shares, to provide for premium payable on redemption of any redeemable preference write off preliminary expenses and to write off the expenses of or the commission pay of shares or debentures of the company. General Reserve Balance as at beginning of the year Add: Amount transferred from Retained Earnings Transaction Cost Balance as at end of the year General Reserve represents the statutory reserve in accordance with Companies Act apportioned to general reserve. Under Companies Act, 2013 transfer of any amount to of the Company. Retained Earnings Balance as at beginning of the year Add: Profit for the year Add: Transfer from FVTOCI Reserve Balance available for Appropriations Less: Appropriations Dividend distributed Amount transferred to General Reserve Balance as at end of the year Retained Earnings represent the undistributed profits of the Company that has be transfer to other Reserves. Fair Value through Other Comprehensive Income Reserve (FVTOCI Reserve) Balance as at beginning of the year Other Comprehensive Income for the year	nce shares or of any aid or discount allow 45,012.40 1,500.00 (64.12) 46,448.28 , 2013 wherein a po o General reserve is a 1,49,868.01 12,252.12 4,910.19 1,67,030.32 (866.63) (1,500.00) 1,64,663.69 ren retained by the 3861.07 866.25 4,727.32	/ debentures, red on, any isso 46,103 1,600.0 (2,691.0 45,012 ortion of profit at the discretion 1,21,188 30,284 (5.0 1,51,468.0 (1,600.0 1,49,868.0 Company, aft 4039 (183.1 3,856.1
	E.	shares, to provide for premium payable on redemption of any redeemable preference write off preliminary expenses and to write off the expenses of or the commission pay of shares or debentures of the company. General Reserve Balance as at beginning of the year Add: Amount transferred from Retained Earnings Transaction Cost Balance as at end of the year General Reserve represents the statutory reserve in accordance with Companies Act apportioned to general reserve. Under Companies Act, 2013 transfer of any amount to of the Company. Retained Earnings Balance as at beginning of the year Add: Profit for the year Add: Transfer from FVTOCI Reserve Balance available for Appropriations Less: Appropriations Dividend distributed Amount transferred to General Reserve Balance as at end of the year Retained Earnings represent the undistributed profits of the Company that has be transfer to other Reserves. Fair Value through Other Comprehensive Income Reserve (FVTOCI Reserve) Balance as at beginning of the year	At a constraint of a constrain	<pre>/ debentures, / debentures, / ed on, any isso 46,103 1,600.0 (2,691.0 45,012.4 // // // // // // // // // // // // //</pre>

Г

		As at 31.03.2023 ₹ In Lakhs	As a 31.03.202 ₹ In Lakh
	Fair Value through Other Comprehensive Income Reserve repres in Other Comprehensive Income (OCI). The Company has opted investments in equity instruments and remeasurement of defin amounts from this reserve to Retained Earnings in case of actua equity instrument, the same will be transferred when the respect	to recognise the changes in the fair va ed benefit obligations in OCI. The Com rial loss / gain and in case of fair value	llue of certai pany transfer
18.	BORROWINGS [NON CURRENT]		
	Secured		
	Term Loan from Banks	3,063.53	1,472.0
		3,063.53	1,472.0
	 a. Long term Borrowings from Banks are secured by pari-passu first of b. The Long Term Borrowings from Banks are repayable in quarterly follows: 2027-28 		
	2026-27	796.94	
	2025-26	796.94	
	2024-25	1,091.36	294.4
	2023-24		1,177.6
	as at the reporting date. d. Registration, Modification and satisfaction of charges relating to	the year under review, had been filed	with the ROO
10	d. Registration, Modification and satisfaction of charges relating to within the prescribed time or within the allowed extended time we. Refer Note No. 46 for information about risk profile of borrowings	vith payment of additional fees.	with the ROC
19	 d. Registration, Modification and satisfaction of charges relating to within the prescribed time or within the allowed extended time w e. Refer Note No. 46 for information about risk profile of borrowings OTHER NON CURRENT FINANCIAL LIABILITIES 	vith payment of additional fees. under Financial Risk Management.	
19	d. Registration, Modification and satisfaction of charges relating to within the prescribed time or within the allowed extended time we. Refer Note No. 46 for information about risk profile of borrowings	vith payment of additional fees. under Financial Risk Management. 216.37	218.4
19	 d. Registration, Modification and satisfaction of charges relating to within the prescribed time or within the allowed extended time w e. Refer Note No. 46 for information about risk profile of borrowings OTHER NON CURRENT FINANCIAL LIABILITIES 	vith payment of additional fees. under Financial Risk Management.	with the ROC 218.4 218.4
19 20	 d. Registration, Modification and satisfaction of charges relating to within the prescribed time or within the allowed extended time w e. Refer Note No. 46 for information about risk profile of borrowings OTHER NON CURRENT FINANCIAL LIABILITIES Lease land Rental Liability [Refer Note: 50] DEFERRED TAX LIABAILTY NET	vith payment of additional fees. under Financial Risk Management. 216.37 216.37	218.4
	 d. Registration, Modification and satisfaction of charges relating to within the prescribed time or within the allowed extended time w e. Refer Note No. 46 for information about risk profile of borrowings OTHER NON CURRENT FINANCIAL LIABILITIES Lease land Rental Liability [Refer Note: 50] 	vith payment of additional fees. under Financial Risk Management. 216.37 216.37	218.4 218.4
	 d. Registration, Modification and satisfaction of charges relating to within the prescribed time or within the allowed extended time or e. Refer Note No. 46 for information about risk profile of borrowings OTHER NON CURRENT FINANCIAL LIABILITIES Lease land Rental Liability [Refer Note: 50] DEFERRED TAX LIABAILTY NET Tax effect on difference between book depreciation and depreciation un Tax Act, 1961 Tax effect on Fair Value measurement and other items allowable under the Incompared to the second second	vith payment of additional fees. under Financial Risk Management. 216.37 216.37 ander the Income 5,819.61 ome tax act, 1961 7.60	218.4 218.4 7,798.8 94.1
	 d. Registration, Modification and satisfaction of charges relating to within the prescribed time or within the allowed extended time we e. Refer Note No. 46 for information about risk profile of borrowings OTHER NON CURRENT FINANCIAL LIABILITIES Lease land Rental Liability [Refer Note: 50] DEFERRED TAX LIABAILTY NET Tax effect on difference between book depreciation and depreciation un Tax Act, 1961 Tax effect on Fair Value measurement and other items allowable under the Incom Tax effect of Lease hold land 	vith payment of additional fees. under Financial Risk Management. 216.37 216.37 	218.4
	 d. Registration, Modification and satisfaction of charges relating to within the prescribed time or within the allowed extended time we e. Refer Note No. 46 for information about risk profile of borrowings OTHER NON CURRENT FINANCIAL LIABILITIES Lease land Rental Liability [Refer Note: 50] DEFERRED TAX LIABAILTY NET Tax effect on difference between book depreciation and depreciation un Tax Act, 1961 Tax effect on Fair Value measurement and other items allowable under the Incom Tax effect of Lease hold land Deferred Tax Asset 	vith payment of additional fees. under Financial Risk Management. 216.37 216.37 ander the Income 5,819.61 ome tax act, 1961 7.60 (40.94)	218.4 218.4 7,798.8 94.1 (55.4)
	 d. Registration, Modification and satisfaction of charges relating to within the prescribed time or within the allowed extended time we. e. Refer Note No. 46 for information about risk profile of borrowings OTHER NON CURRENT FINANCIAL LIABILITIES Lease land Rental Liability [Refer Note: 50] DEFERRED TAX LIABAILTY NET Tax effect on difference between book depreciation and depreciation un Tax Act, 1961 Tax effect on Fair Value measurement and other items allowable under the Incoma Tax effect of Lease hold land Deferred Tax Asset Tax effect on Provision for Bonus and Leave Encashment 	vith payment of additional fees. under Financial Risk Management. 216.37 216.37 ander the Income 5,819.61 ome tax act, 1961 7.60	218.4 218.4 7,798.8 94.1 (55.42 (500.09
	 d. Registration, Modification and satisfaction of charges relating to within the prescribed time or within the allowed extended time within the prescribed time or within the allowed extended time within the prescribed time or within the allowed extended time within the prescribed time or within the allowed extended time within the prescribed time or within the allowed extended time within the prescribed time or within the allowed extended time within the prescribed time or within the allowed extended time within the prescribed time or within the allowed extended time within the prescribed time or within the allowed extended time within the prescribed time or within the allowed extended time within the prescribed time or within the allowed extended time within the prescribed time or within the allowed extended time within the prescribed time or within the allowed extended time within the prescribed time or within the allowed extended time within the allowed extended time within the allowed extended time within the prescribed time or within the allowed extended time within the prescribed time or within the allowed extended time within the prescribed time or orthor transformation about risk profile of borrowings. DEFERRED TAX LIABAILTY NET Tax effect on fair Value measurement and other items allowable under the Incoma and the prescribed the prescribed the prescribed time of the prescribed tensor of tenso	vith payment of additional fees. under Financial Risk Management. 216.37 216.37 ander the Income 5,819.61 ome tax act, 1961 7.60 (40.94)	218.4 218.4 7,798.8 94.1 (55.4 (500.00 (631.8)
	 d. Registration, Modification and satisfaction of charges relating to within the prescribed time or within the allowed extended time we. e. Refer Note No. 46 for information about risk profile of borrowings OTHER NON CURRENT FINANCIAL LIABILITIES Lease land Rental Liability [Refer Note: 50] DEFERRED TAX LIABAILTY NET Tax effect on difference between book depreciation and depreciation un Tax Act, 1961 Tax effect on Fair Value measurement and other items allowable under the Incoma Tax effect of Lease hold land Deferred Tax Asset Tax effect on Provision for Bonus and Leave Encashment 	vith payment of additional fees. under Financial Risk Management. 216.37 216.37 - nder the Income 5,819.61 ome tax act, 1961 7.60 (40.94) (328.20)	218.4 218.4 7,798.8 94.1 (55.42 (500.09 (631.85 (191.66
	 d. Registration, Modification and satisfaction of charges relating to within the prescribed time or within the allowed extended time within the prescribed time or within the allowed extended time within the prescribed time or within the allowed extended time within the prescribed time or within the allowed extended time within the prescribed time or within the allowed extended time within the prescribed time or within the allowed extended time within the prescribed time or within the allowed extended time within the prescribed time or within the allowed extended time within the prescribed time or within the allowed extended time within the prescribed time or within the allowed extended time within the prescribed time or within the allowed extended time within the prescribed time or within the allowed extended time within the prescribed time or within the allowed extended time within the prescribed time or within the allowed extended time within the prescribed time or within the allowed extended time within the prescribed time or within the allowed extended time within the prescribed time or within the allowed extended time within the prescribed time or or the prescribed table. DEFERRED TAX LIABAILTY NET Tax effect on fair Value measurement and other items allowable under the Income Tax effect or Lease hold land Deferred Tax Asset Tax effect on Provision for Bonus and Leave Encashment Unused MAT Credit Entitlement Disallowances under the Income Tax Act, 1961. 	vith payment of additional fees. under Financial Risk Management. 216.37 216.37 216.37 16.37 216.37 16.37 16.37 16.37 16.37 16.37 17.60 (40.94) (328.20) 142.50	218.4 218.4 7,798.8 94.1 (55.42 (500.09 (631.85 (191.66
	 d. Registration, Modification and satisfaction of charges relating to within the prescribed time or within the allowed extended time within the prescribed time or within the allowed extended time within the prescribed time or within the allowed extended time within the prescribed time or within the allowed extended time within the prescribed time or within the allowed extended time within the prescribed time or within the allowed extended time within the prescribed time or within the allowed extended time within the prescribed time or within the allowed extended time within the prescribed time or within the allowed extended time within the prescribed time or within the allowed extended time within the prescribed time or within the allowed extended time within the prescribed time or within the allowed extended time within the prescribed time or within the allowed extended time within the prescribed time or within the allowed extended time within the allowed extended time within the prescribed time or within the allowed extended time within the prescribed time or within the allowed extended time within the prescribed time or within the allowed extended time within the prescribed time or bound trisk profile of borrowings. DEFERRED TAX LIABAILTY NET Tax effect on difference between book depreciation and depreciation units act, 1961 Tax effect on Fair Value measurement and other items allowable under the Income Tax Act, 1961. Net Deffered Tax Liability 	vith payment of additional fees. under Financial Risk Management. 216.37 216.37 216.37 16.37 216.37 16.37 16.37 16.37 16.37 16.37 17.60 (40.94) (328.20) 142.50	218.4 218.4 7,798.8 94.1
	 d. Registration, Modification and satisfaction of charges relating to within the prescribed time or within the allowed extended time within the prescribed time or within the allowed extended time within the prescribed time or within the allowed extended time within the prescribed time or within the allowed extended time within the prescribed time or within the allowed extended time within the prescribed time or within the allowed extended time within the prescribed time or within the allowed extended time within the prescribed time or within the allowed extended time within the prescribed time or within the allowed extended time within the prescribed time or within the allowed extended time within the prescribed time or within the allowed extended time within the prescribed time or within the allowed extended time within the prescribed time or within the allowed extended time within the prescribed time or within the allowed extended time within the prescribed time or within the allowed extended time within the prescribed time or within the allowed extended time within the allowed extended time within the allowed extended time within the prescribed time or within the allowed extended time within the prescribed tax the prescribed the prescribed to the prescribed the pr	vith payment of additional fees. under Financial Risk Management. 216.37 216.37 216.37 216.37 216.37 ander the Income 5,819.61 ome tax act, 1961 7.60 (40.94) (328.20) - 142.50 5,600.57 6,513.92	218.4 218.4 7,798.8 94.1 (55.42 (500.09 (631.85 (191.66 6,513.9 4,169.3
	 d. Registration, Modification and satisfaction of charges relating to within the prescribed time or within the allowed extended time within the prescribed time or within the allowed extended time within the prescribed time or within the allowed extended time within the prescribed time or within the allowed extended time within the prescribed time or within the allowed extended time within the prescribed time or within the allowed extended time within the prescribed time or within the allowed extended time within the prescribed time or within the allowed extended time within the prescribed time or within the allowed extended time within the prescribed time or within the allowed extended time within the prescribed time or within the allowed extended time within the prescribed time or within the allowed extended time within the prescribed time or within the allowed extended time within the prescribed time or within the allowed extended time within the prescribed time or within the allowed extended time within the prescribed time or within the allowed extended time within the prescribed time or within the allowed extended time within the prescribed time or within the prescribed table. Lease land Rental Liability Reconcliation of Deferred Tax Liabilities (Net) Opening Balance as on 1st April 	vith payment of additional fees. under Financial Risk Management. 216.37 216.37 216.37 216.37 216.37 ander the Income 5,819.61 ome tax act, 1961 7.60 (40.94) (328.20) - 142.50 5,600.57 6,513.92	218.4 218.4 7,798.8 94.1 (55.42 (500.09 (631.8) (191.66 6,513.9 4,169.3 724.0
	 d. Registration, Modification and satisfaction of charges relating to within the prescribed time or within the allowed extended time within the prescribed time or within the allowed extended time within the prescribed time or within the allowed extended time within the prescribed time or within the allowed extended time within the prescribed time or within the allowed extended time within the prescribed time or within the allowed extended time within the prescribed time or within the allowed extended time within the prescribed time or within the allowed extended time within the prescribed time or within the allowed extended time within the prescribed time or within the allowed extended time within the prescribed time or within the allowed extended time within the prescribed time or within the allowed extended time within the prescribed time or within the allowed extended time within the prescribed time or within the allowed extended time within the prescribed time or within the allowed extended time within the prescribed time or within the allowed extended time within the prescribed trips allowed extended trips allowed extended trips allowed extended trips allowed extended to the prescribed the prescribed trips allowed extended to the prescribed trips allowed extended trips allowed exten	vith payment of additional fees. under Financial Risk Management. 216.37 216.37 216.37 216.37 216.37 1000000000000000000000000000000000000	218.4 218.4 7,798.8 94.1 (55.42 (500.09 (631.8) (191.66 6,513.9 4,169.3 724.0
	 d. Registration, Modification and satisfaction of charges relating to within the prescribed time or within the allowed extended time within the prescribed time or within the allowed extended time within the prescribed time or within the allowed extended time within the prescribed time or within the allowed extended time within the prescribed time or within the allowed extended time within the prescribed time or within the allowed extended time within the prescribed time or within the allowed extended time within the prescribed time or within the allowed extended time within the prescribed time or within the allowed extended time within the prescribed time or within the allowed extended time within the prescribed time or within the allowed extended time within the prescribed time or within the allowed extended time within the prescribed time or within the allowed extended time within the prescribed time or within the allowed extended time within the prescribed time or within the allowed extended time within the prescribed time or within the allowed extended time within the prescribed transmission about risk profile of borrowings OTHER NON CURRENT FINANCIAL LIABILITIES Lease land Rental Liability [Refer Note: 50] DEFERRED TAX LIABAILTY NET Tax effect on difference between book depreciation and depreciation under the Income Tax Act, 1961 Tax effect on Fair Value measurement and other items allowable under the Income Tax Act, 1961. Net Deffered Tax Liability Reconcliation of Deferred Tax Liabilities (Net) Opening Balance as on 1st April Tax (income)/Expense during the period recognised in statement of Profemation MAT credit entitlement set off/ reversed 	vith payment of additional fees. under Financial Risk Management. 216.37 216.37 216.37 216.37 216.37 ander the Income 5,819.61 ome tax act, 1961 7.60 (40.94) (328.20) 142.50 5,600.57 6,513.92 fit and Loss 528.68 383.78	218.4 218.4 7,798.8 94.1 (55.42 (500.09 (631.85 (191.66 6,513.9 4,169.3
	 d. Registration, Modification and satisfaction of charges relating to within the prescribed time or within the allowed extended time within the prescribed time or within the allowed extended time within the prescribed time or within the allowed extended time within the prescribed time or within the allowed extended time within the prescribed time or within the allowed extended time within the prescribed time or within the allowed extended time within the prescribed time or within the allowed extended time within the prescribed time or within the allowed extended time within the prescribed time or within the allowed extended time within the prescribed time or within the allowed extended time within the prescribed time or within the allowed extended time within the prescribed time or within the allowed extended time within the prescribed time or within the allowed extended time within the prescribed time or within the allowed extended time within the prescribed time or within the allowed extended time within the prescribed transformation about risk profile of borrowings. OTHER NON CURRENT FINANCIAL LIABILITIES Lease land Rental Liability [Refer Note: 50] DEFERRED TAX LIABAILTY NET Tax effect on fair Value measurement and other items allowable under the Income Tax effect of Lease hold land Deferred Tax Asset Tax effect on Provision for Bonus and Leave Encashment Unused MAT Credit Entitlement Disallowances under the Income Tax Act, 1961. Net Deffered Tax Liability Reconcliation of Deferred Tax Liabilities (Net) Opening Balance as on 1st April Tax (income)/Expense during the period recognised in statement of Profemation MAT credit entitlement set off/ reversed Deferred tax adjustment for earlier year 	vith payment of additional fees. under Financial Risk Management. 216.37 216.37 216.37 216.37 216.37 1000000000000000000000000000000000000	218.4 218.4 7,798.8 94.1 (55.4) (500.09 (631.8) (191.60 6,513.9 4,169.3 724.0 1,661.9

			As at 31.03.2023 ₹ In Lakhs	As a 31.03.202 ₹ In Lakt
20 A		ERRED TAX ASSET effect on Retairing Gratuity		28.7
	Iax (28.7
21	DEF	ERRED GOVERNMENT GRANTS (NON - CURRENT)		
	Defe	erred Government Grants	98.13	107.9
			98.13	107.9
	lakh	strial Promotion Assistance (IPA) of ₹ 134.31 lakhs provided by Department of Industries o s provided by Government of West Bengal towards creation of infrastructure facilities is stance' over the useful life of the underlying PPE.		
22	BOR	ROWINGS [CURRENT]		
	Secu	ured		
	Loar	n from banks	8,000.00	8,837.0
	Curr	ent Maturities of Long Term Debt - Secured	1,596.30	1,177.0
	Unse	ecured		
	Loar	n from banks	18,134.64	10,900.0
	Loar	ns and Advances from Directors	-	0.1
			27,730.94	20,916.0
	a.	Short term Borrowings from Banks (other than Current maturities of Long term borro pari passu hypothecation charge on trade receivables and inventories of the Company	, present and future	. The quarter
	b.	pari passu hypothecation charge on trade receivables and inventories of the Company returns of statement filed by the Company with the banks or financial institutions a accounts. Loans and advances from Directors represents amount due to Managing Director, which have quarterly rest and is equivalent to interest rate of Short term borrowings. The amounts to ₹ 1.99 lakhs (PY: ₹ 4.43 lakhs).	y present and future re in agreement wit ch carries an interes e interest accrued c	. The quarter th the books t. Interest rat during the yea
		pari passu hypothecation charge on trade receivables and inventories of the Company returns of statement filed by the Company with the banks or financial institutions a accounts. Loans and advances from Directors represents amount due to Managing Director, whic have quarterly rest and is equivalent to interest rate of Short term borrowings. The	y present and future re in agreement wit ch carries an interes e interest accrued c	. The quarter h the books t. Interest ra during the ye
	b.	pari passu hypothecation charge on trade receivables and inventories of the Company returns of statement filed by the Company with the banks or financial institutions a accounts. Loans and advances from Directors represents amount due to Managing Director, which have quarterly rest and is equivalent to interest rate of Short term borrowings. The amounts to ₹ 1.99 lakhs (PY: ₹ 4.43 lakhs). The Company has used the borrowings from banks and financial institutions for the spe	y present and future re in agreement wit ch carries an interes e interest accrued c cific purpose for whi	. The quarter h the books t. Interest ra during the ye
23	b. c. d.	pari passu hypothecation charge on trade receivables and inventories of the Company returns of statement filed by the Company with the banks or financial institutions a accounts. Loans and advances from Directors represents amount due to Managing Director, whic have quarterly rest and is equivalent to interest rate of Short term borrowings. The amounts to ₹ 1.99 lakhs (PY: ₹ 4.43 lakhs). The Company has used the borrowings from banks and financial institutions for the spe as at reporting date.	y present and future re in agreement wit ch carries an interes e interest accrued c cific purpose for whi	. The quarter th the books t. Interest ra during the ye
23	b. c. d. TRA	pari passu hypothecation charge on trade receivables and inventories of the Company returns of statement filed by the Company with the banks or financial institutions a accounts. Loans and advances from Directors represents amount due to Managing Director, which have quarterly rest and is equivalent to interest rate of Short term borrowings. The amounts to ₹ 1.99 lakhs (PY: ₹ 4.43 lakhs). The Company has used the borrowings from banks and financial institutions for the spe as at reporting date. Refer Note No. 46 for information about risk profile of Trade payables under Financial	y present and future re in agreement wit ch carries an interes e interest accrued c cific purpose for whi	. The quarter th the books t. Interest ra during the ye ch it was take
23	b. c. d. TRA Dues	pari passu hypothecation charge on trade receivables and inventories of the Company returns of statement filed by the Company with the banks or financial institutions a accounts. Loans and advances from Directors represents amount due to Managing Director, which have quarterly rest and is equivalent to interest rate of Short term borrowings. The amounts to ₹ 1.99 lakhs (PY: ₹ 4.43 lakhs). The Company has used the borrowings from banks and financial institutions for the spe as at reporting date. Refer Note No. 46 for information about risk profile of Trade payables under Financial DE PAYABLES	r, present and future re in agreement wit ch carries an interes e interest accrued c cific purpose for whi Risk Management.	. The quarter th the books t. Interest ra during the ye
23	b. c. d. TRA Dues	pari passu hypothecation charge on trade receivables and inventories of the Company returns of statement filed by the Company with the banks or financial institutions a accounts. Loans and advances from Directors represents amount due to Managing Director, which have quarterly rest and is equivalent to interest rate of Short term borrowings. The amounts to ₹ 1.99 lakhs (PY: ₹ 4.43 lakhs). The Company has used the borrowings from banks and financial institutions for the spe as at reporting date. Refer Note No. 46 for information about risk profile of Trade payables under Financial DE PAYABLES s of Micro and Small Enterprises	y present and future re in agreement wit ch carries an interes e interest accrued c cific purpose for whi Risk Management. 409.46	. The quarter th the books t. Interest ra during the ye ch it was take 477.2
23	b. c. d. TRA Dues	pari passu hypothecation charge on trade receivables and inventories of the Company returns of statement filed by the Company with the banks or financial institutions a accounts. Loans and advances from Directors represents amount due to Managing Director, which have quarterly rest and is equivalent to interest rate of Short term borrowings. The amounts to ₹ 1.99 lakhs (PY: ₹ 4.43 lakhs). The Company has used the borrowings from banks and financial institutions for the spe as at reporting date. Refer Note No. 46 for information about risk profile of Trade payables under Financial DE PAYABLES s of Micro and Small Enterprises	re in agreement wit re in agreement wit ch carries an interes e interest accrued c cific purpose for whi Risk Management. 409.46 1,955.23	. The quarter th the books t. Interest ra during the ye ch it was take 477.2 4,741.
23	b. c. d. TRA Dues	pari passu hypothecation charge on trade receivables and inventories of the Company returns of statement filed by the Company with the banks or financial institutions a accounts. Loans and advances from Directors represents amount due to Managing Director, which have quarterly rest and is equivalent to interest rate of Short term borrowings. The amounts to ₹ 1.99 lakhs (PY: ₹ 4.43 lakhs). The Company has used the borrowings from banks and financial institutions for the spe as at reporting date. Refer Note No. 46 for information about risk profile of Trade payables under Financial DE PAYABLES s of Micro and Small Enterprises	re in agreement wit re in agreement wit ch carries an interes e interest accrued c cific purpose for whi Risk Management. 409.46 1,955.23 26.06 2,390.75	. The quarter th the books t. Interest ra during the ye ch it was take 477.2 4,741.4 162.0 5,381.4
23	b. c. d. TRA Dues Dues	pari passu hypothecation charge on trade receivables and inventories of the Company returns of statement filed by the Company with the banks or financial institutions a accounts. Loans and advances from Directors represents amount due to Managing Director, which have quarterly rest and is equivalent to interest rate of Short term borrowings. The amounts to ₹ 1.99 lakhs (PY: ₹ 4.43 lakhs). The Company has used the borrowings from banks and financial institutions for the spe as at reporting date. Refer Note No. 46 for information about risk profile of Trade payables under Financial DE PAYABLES s of Micro and Small Enterprises s of creditors other than Micro and Small Enterprises s of Related Parties Trade payables are non-interest bearing and are normally settled in 10 to 30 days,	re in agreement wit re in agreement wit ch carries an interes e interest accrued c cific purpose for whi Risk Management. 409.46 1,955.23 26.06 2,390.75 , except where crec 24 lakhs). This has be	. The quarter th the books t. Interest ra during the ye ch it was take 477.3 4,741.4 162.6 5,381.4 Jit term as p
23	b. c. d. TRA Dues Dues a.	pari passu hypothecation charge on trade receivables and inventories of the Company returns of statement filed by the Company with the banks or financial institutions a accounts. Loans and advances from Directors represents amount due to Managing Director, which have quarterly rest and is equivalent to interest rate of Short term borrowings. The amounts to ₹ 1.99 lakhs (PY: ₹ 4.43 lakhs). The Company has used the borrowings from banks and financial institutions for the spe as at reporting date. Refer Note No. 46 for information about risk profile of Trade payables under Financial DE PAYABLES s of Micro and Small Enterprises s of creditors other than Micro and Small Enterprises s of Related Parties Trade payables are non-interest bearing and are normally settled in 10 to 30 days, contractual obligation is more than 30 days. The dues to Micro and Small Enterprises as at 31-03-2023 is ₹ 409.46 lakhs (PY: ₹ 477.2	r, present and future re in agreement wit ch carries an interes e interest accrued c cific purpose for whi Risk Management. 409.46 1,955.23 26.06 2,390.75 , except where crec 24 lakhs). This has be vith the Company.	. The quarter th the books t. Interest ra during the ye ch it was take 477.3 4,741.4 162.6 5,381.4 Jit term as p

ΝΟΤ	TES ACCOMPANYING CONSOLIDATED FINANCIAL STATEMENTS FO	DR THE YEAR ENDED 31 st M	ARCH, 2023
		2022-23 ₹ In Lakhs	2021-22 ₹ In Lakhs
24	OTHER FINANCIAL LIABILITIES [CURRENT]		
	Unpaid dividends	12.73	12.56
	Financial Guarantee Obligation	23.21	23.21
	Lease land Rental Liability [Refer Note: 50]	20.97	19.98
	Security Deposit from Customers	3,431.47	3,402.42
	Provision for Government Dues	882.86	822.49
	Liability - Foreign exchange forward contracts	-	6.02
	Other Outstanding Expenses	3,937.58	5,723.09
		8,308.82	10,009.77

a. Unpaid dividends represent amount not due for transfer to Investor Education and Protection Fund.

b. Foreign exchange forward contracts are purchased to mitigate the fluctuations in foreign exchange rates with certain payables / receivables in foreign currencies.

c. The Company has recognised financial guarantee obligation at fair value towards the corporate guarantees issued to the bankers on behalf of Related parties, and the same is recognised as other income over the tenure of the corporate guarantee.

25 OTHER CURRENT LIABILITIES

Statutory Duties & Taxes Recovery Repayable	1,712.40	1,386.33
Advance Received From Customers	2,887.34	2,852.02
	4,599.74	4,238.35

a. Advance from Customers are received in the normal course of business and adjusted against subsequent supplies.

26 PROVISIONS [CURRENT]

Provision for Leave encashment	1,073.41	1,073.45
Provision for Gratuity	142.63	240.49
Provision for Taxation refer note No.26A	4,880.96	3,379.40
	6,097.00	4,693.34

a. The Company provides for expenses towards compensated absences provided to its employees. The expense is recognised at the present value of the amount payable determined based on an independent external actuarial valuation as at the Balance sheet date, using Projected Unit Credit method.

b. The company maintains Gratuity fund account in LIC of India. The Company provides for expenses towards Gratuity to its employees. The expense is recognised at the present value of the amount payable determined based on an independent external actuarial valuation as at the Balance sheet date, using Projected Unit Credit method.

26 A BREAKUP OF PROVISION FOR TAXATION		
Opening balance Net of adjustment	3,379.40	5,430.03
Additions		
Current year provisions	2,467.61	5,661.87
Additional provision for Previous year (Net)	144.62	116.15
MAT Credit availment	-	(1,661.92)
Exchange Difference	1,825.58	(246.71)
Adjusted during the current year	-	-
Adjusted due to assessment completion	(2,936.25)	(5,920.02)
Closing Balance	4,880.96	3,379.40

		2022-23 ₹ In Lakhs	2021-2 ₹ In Laki
27 RE	EVENUE FROM OPERATIONS		
Sa	ales Revenue [Refer Note No.27 (b)]	1,45,156.89	1,45,495.8
Ot	ther operating revenue		
Inc	dustrial Promotion Assistance	10.38	44.9
Jo	b work charges received	405.56	266.1
	come from Wind power generation {Net of inter-divisional transfer of ₹ 1465.8 Y ₹ 1212.58 lakhs)}	89 lakhs 179.38	176.5
		1,45,752.21	1,45,983.4
(a	As per the Guidance Note on Division II, Ind AS Schedule III to the Compa only the gross inflows of economic benefits received and receivable by the such as sales taxes, goods and services taxes and value added taxes are no do not result in increases in equity. Therefore, they have been excluded for	ne entity on its own account. Ar ot economic benefits which flow	nounts collecte
(b	b) Break up of Sale Revenue:		
	Domestic sale manufactured goods		
	Building Products	1,21,386.08	1,23,210.9
	Textile Products	16,758.24	9,635.2
	Domestic sale traded goods		
	Building Products	1,355.80	22.4
	Textile Products	-	
	Total domestic turnover goods	1,39,500.12	1,32,868.5
	Export sale manufactured goods		
	Building Products	2,416.53	1,919.
	Textile Products	1,999.29	7,575.2
	Export sale traded goods		
	Building Products	-	
	Textile Products	1,240.95	3,132.3
	Total export turnover goods	5,656.77	12,627.2
	Total revenue from sale of products	1,45,156.89	1,45,495.8
(C) Industrial Promotion Assistance from:		
	- Government of Rajasthan - ₹ 0.61 lakhs [PY - ₹ 35.18 lakhs]		
	- Deferred Grant recognised as income -₹ 9.77 lakhs [PY-₹ 9.77 lakhs]		
(d	Out of 268.00 lakhs units [PY - 231.95 lakhs units] generated by our wind were sold to concerned state Electricity Board, 215.21 lakhs units [PY - and 4.97 lakhs units [PY - 3.74 lakhs units] remain unadjusted.		
(e) The Company's Revenue from sale of products is recognised upon transfe	er of control of such products to of energy to the grids of state el	

		2022-23	2021-2
		₹ In Lakhs	₹ In Lak
8	OTHER INCOME		
	Dividend Income	57.96	44.
	Profit on Sale of Assets	24.75	20.
	Other Miscellaneous Income	864.80	451.
	Carbon Credit		26.
		947.51	543.
	Other Miscellaneous Income includes Gain on Exchange fluctuation is ₹ 519 lakhs [PY:	₹ 131 lakhs]	
9	OTHER FINANCE INCOME		
	Interest Income	1,211.68	347.
		1,211.68	347.
0	COST OF MATERIALS CONSUMED		
-	Material consumed for Building Products	68,383.64	64,463.
	Material consumed for Textile Products	12,771.66	12,435.
		81,155.30	76,899.
1	CHANGES IN INVENTORIES OF FINISHED GOODS AND WORK-IN-PROGRESS		
<u>ا</u>	Closing Stock of Finished Goods	10,707.93	7,784.
	Closing Stock of Process Stock	4,584.80	5,683.
		15,292.73	13,467.
	Opening Stock of Finished Goods	7,784.19	8,252.
	Opening Stock of Process Stock	5,683.35	2,924.
	1 5	13,467.54	11,176.
	(Increase) / Decrease	(1,825.19)	(2,290.6
2	EMPLOYEE BENEFIT EXPENSES		
2	For Employees Other than Directors		
	Salaries and wages	10,761.01	10,993.
	Contribution to and provision for		,
	- Provident Fund	549.42	564.
	- Gratuity Fund	172.49	163.
	- Superannuation Fund	32.56	33.
	- Employees Stock Option Expenses	323.17	78.
	- Staff welfare	1,156.40	990.
	For Directors		
	Managing Director Remuneration (including commission)	500.16	813.
	Contribution to Provident Fund and other funds	15.55	15.
	Sitting Fees [Refer Note No.44 (a) (21)]	4.60	3.
		13,515.36	13,655.

		2022-23 ₹ In Lakhs	2021-2 ₹ In Lak
33	FINANCE COSTS		
	Interest on Bank borrowings	1,666.53	602.
	Others	430.18	261.
		2,096.71	864.
	a. Others includes Interest on Security deposit from Customers, Bank chargeb. Refer Note No. 46 for information about risk profile of Finance Cost unde		
34	OTHER EXPENSES		
	Manufacturing Expenses		
	Stores Consumed	3,109.32	3,096.
	Power & Fuel (net off power from Wind Mills)	7,705.46	6,592.
	Repairs & Maintenance - Building	318.63	291.
	Repairs & Maintenance - General	1,114.72	852.
	Repairs & Maintenance - Plant & Machinery	4,115.57	4,522.
	Establishment Expenses		
	Repairs & Maintenance - Vehicle / Aircraft	373.89	693.
	Insurance	314.71	291.
	Travelling expenses	836.97	505.
	Rates & Taxes	738.16	424.
	Exchange fluctuation in foreign currency loss	1,313.04	2292.
	Mark to Market Loss on Inventories	13.46	
	Rent	198.78	197.
	Printing & Stationery	56.69	49.
	Communication Expenses	65.75	65.
	Donation [see Note : 34 (a)]	23.38	83.
	Corporate Social Responsibility [see Note : 34 (b) & (c)]	262.06	205.
	Legal & Consultancy Expenses Loss on Sale of Assets	491.02	454.
		55.88	71. 14.
	Impairment Loss on Assets	48.21	14. 46.
	Sitting fees to Non Executive Directors [Refer Note: 44 (a) (21)] Audit Fees & Expenses [see Note : 34 (d)]	54.80 36.93	40. 38.
	Selling & Distribution Expenses	50.75	50.
	Agency Commission	1,079.45	944.
	Advertisement Expenses	359.23	319.
	Impairment Allowance / (Reversal) for Trade Receivables	86.09	110.
	Bad Debts Written off	5.21	3.
	Transportation and Handling Expenses	12,981.21	12,131.
	Miscellaneous Expenses	816.52	882.
		36,575.14	35,179.
34(a	a) DONATION		
	Donation to Educational Trust / Institutions	-	75.
	Donation to Chief Minister's Relief Fund	-	6.
	Donation to Trusts, promoting Arts, Culture, Education, sports	23.38	2.
		23.38	83.9

		2022-23	2021-22
		₹ In Lakhs	₹ In Lakh
4(b) CORPO	DRATE SOCIAL RESPONSIBILITIES		
Health	ı Care	87.03	99.8
Art an	d Culture	30.48	37.1
Povert	y, Hunger, Malnutrition	4.28	4.3
Trainir	ng to Promote Sports	34.66	10.1
Rural I	Development Projects	4.05	8.2
Enviro	nmental Sustainability	43.37	17.4
Educat	tion	58.09	27.2
Livelih	nood enhancement projects	-	0.4
Socio-	economic inequalities	0.10	0.6
Anima	I Welfare		0.2
		262.06	205.7
Detail	s of CSR expenditure are furnished in Annexure 6 of the Director's report.		
4(c) CORPO	DRATE SOCIAL RESPONSIBILITIES		
(a)	Amount Required to Spent during the year	242.56	190.8
(b)	Shortfall/(excess) amount spent during previous year	(27.61)	(16.1
(C)	Net Obligation to be spent during the year	214.95	174.7
(d)	Amount of Expenditure incurred during the year	261.84	202.3
(e)	Shortfall / (excess) at the end of the year	(46.89)	(27.6
(f)	Total of previous years shortfall	-	
(g)	Reason for shortfall	-	
(h)	Nature of CSR activities [see Note: 34 b]	-	
(i)	Details of related party transactions [Refer Note: 44 (a) (5)]	24.93	
	Provision is made with respect to a liability incurred by entering into a contractual obligation	-	
4(d) AUDIT	FEES AND EXPENSES		
	Statutory Auditors		
	a. for Statutory audit	17.56	19.7
	b. for Taxation matters	2.91	6.3
	c. for Certification work and other related fee	6.03	3.3
	d. for Other fee and reimbursement of expenses	4.93	3.0
2.	Cost Auditor:		
	a. for Cost audit	2.50	2.5
	Secretarial Auditor	2.00	2.4
	a. for Secretarial Audit	3.00	3.0
		36.93	38.0

		2022-23 ₹ In Lakhs	2021-22 ₹ In Lakh
IN	ICOME TAX EXPENSES		
	econcilliation of Tax Expenses and Accounting Profit		
, it	Accounting Profit before Income Tax	13,773.11	21,420.0
	At India's statutory Income Tax Rate of 2022-23: 25.168% (2021-22 : 34.944%)	3,071.03	7,249.6
E	ffects of	0,071100	,
_	Tax effects on differences between book depreciation and depreciations under the Income Tax act, 1961	(285.22)	(759.03
	Profit/ (Loss) on sale of Property, Plant & Equipment	(69.46)	17.7
	Dividend from Foreign Company		(755.40
	Tax effect on Long Term Capital Gain	148.14	(755.4
	Tax Impact on overseas branch	0.06	
	Other non-deductible expenses (timing Difference)/adjustment	61.05	160.0
	Other deductions claimed	(438.21)	(158.7
	Net Effective income tax under regular method (A)	2,487.39	5,754.2
В		2,407.37	5,754.2
D	Dividend from Foreign Company - (2021-22: 17.472%)		2,161.7
	Net effective income tax u/s 115BBD (B)		377.7
	Income Tax Under MAT		311.1
	Accounting Profit before Income Tax		21,420.0
	Accounting Profit before income Tax At India's statutory Income Tax Rate of 2021-22: 17.472%	-	21,420.0
		-	2,800.
	Adjustments as per Income Tax Net effective income tax (C)		2,820.6
			6,131.9
	Tax applicable higher of (A and B) or C Previous year tax adjustment	144.62	134.0
	Total	2,632.01	6,266.6
	10(a)	2,032.01	0,200.0
	Deferred Tax Recognised in the statement of Profit and Loss	-	
	Tax effect on difference between book depreciation and depreciation under the Income Tax Act, 1961	201.94	754.9
	Tax effect on Fair Value Measurement and other non deductible expenses	32.61	(30.8
		234.55	724.0
	Tax Amount for Srilankan Subsidiary	289.05	(384.2
	Total	523.60	339.8
	MAT Credit		
	Income Tax excluding Interest - Payable in MAT	-	2,820.0
	Income tax expenses under Regular Method	2,032.41	4,482.
	MAT Credit utilisation (Restircted to available MAT credit)		1,661.9
	Balance Income Tax Payable	2,032.41	2,820.6
si ui tł	s per Section 115BAA in the Income Tax Act, 1961, the Company has an irrevocable optio multaneously forgo certain tax incentives, deductions and accumulated MAT credit. In view nder Section 115BAA, the Company has opted for shifting to new tax regime from FY 202 ne Company has restated the net deferred tax liability as at 01-04-2022 in accordance with khs to the Statement of Profit and Loss during the year.	of the overall tax be 2-23, during the year.	nefits availab Consequentl
	XCEPTIONAL ITEMS	007 10	
Pi	rofit on Sale of Assets	307.48	
		207 / 2	

307.48	
307.48	

NOTES ACCOMPANYING CONSOLIDATED FINANCIAL STATEMENTS FOR THE YEAR ENDED 31ST MARCH, 2023

		₹ In Lakhs
COMMITMENTS	As at 31-03-2023	As at 31-03-2022
Estimated amount of contracts remaining to be executed on capital account and not provided for (Net of Capital Advances)	5,113.28	7,820.67
CONTINGENT LIABILITIES	As at 31-03-2023	As at 31-03-2022
Guarantees given by the bankers on behalf of Group	524.13	445.01
Letters of Credit to the extent, bills not accepted	341.76	1,888.76
(a) Export Promotion Scheme - Export obligations (over and above base average export to be maintained at ₹ 4,302 Lakhs per year) against the import licenses taken for import of capital goods under the Export Promotion on Capital Goods Scheme and Advance License scheme for import of raw material.	3,457.00	778.00
(b) Duty amount involved under EPCG Scheme.	188.00	130.00
(c) Duty amount involved under Advance License Scheme	680.00	1,647.00
Demands / Claims not acknowledged as Debts in respect of matters in appeals by	/	
- Parent	2,915.92	2,460.24
- Parent's share in Associates	33,843.00	29,357.80
FINANCIAL GUARANTEES	As at 31-03-2023	As at 31-03-2022
Guarantees given to banks to avail loan facilities by Related parties:		
- Sri Harini Textiles Limited	4,629.00	4,629.00

Notes:

- a. There were no fresh guarantees given on behalf of related parties during the year
- b. The loan balance with Banks by the related party, on the strength of the above Corporate Guarantees given by the Group are furnished below:

OUTSTANDING LOAN BALANCE	As at 31-03-2023	As at 31-03-2022
- Sri Harini Textiles Limited	587.43	648.15

c. The related party is prompt in servicing the above loan.

40 DISCLOSURE OF INTERESTS IN SUBSIDIARY

Name of the entity	Place of Business / Country of Incorporation	Principal activities of Business
Sudharsanam Investments Limited	India	Investments in Securities
Sri Ramco Lanka (Private) Ltd (SRL)	Srilanka	Manufacturer of Building products
Sri Ramco Roofing Lanka (Private) Ltd (SRRL)	Srilanka	Manufacturer of Building products

Particular	Sudharsanam	SRL	SRRL
As at 31-03-2023			
Ownership Interest held by the Group	100.00%	99.99%	1.27%
Non-Controlling Interest (NCI)	-	-	-
As at 31-03-2022			
Ownership Interest held by the Group	100.00%	99.99%	1.27%
Non-Controlling Interest (NCI)	-	-	-

NOTES ACCOMPANYING CONSOLIDATED FINANCIAL STATEMENTS FOR THE YEAR ENDED 31st MARCH, 2023

The Summarised separate financial information of subsidiary is as below

A. Sudharsanam Investments Limited

As at As at **Balance Sheet** 31-03-2022 31-03-2023 Non -Current Assets 1,286.25 1,286.25 Current assets 1.85 1.32 1,288.10 1,287.57 **Total Assets** Non-current liabilities 175.73 234.23 **Current liabilities** 0.43 0.67 **Total Liabilities** 176.40 234.66 Total Equity 1,111.70 1,052.91 Profit and Loss Revenue 89.48 -Profit for the year 58.79 (15.68) Other comprehensive income --Total comprehensive income 58.79 (15.68) Summarised Cash flow Cash flows from operating activities (30.47) (16.47) Cash flows from investing activities --(58.50) 16.45 Cash flows from financing activities Net Increase / (Decrease) in cash and cash equivalents 0.51 (0.02)

B. Sri Ramco Lanka (Private) Ltd

₹ in Lakhs

₹ in Lakhs

Balance Sheet	As at 31-03-2023	As at 31-03-2022
Non -Current Assets	5,892.22	5,881.90
Current assets	5,221.37	6,469.20
Total Assets	11,113.59	12,351.10
Non-current liabilities	168.50	-
Current liabilities	1,015.25	3,729.75
Total Liabilities	1,183.75	3,729.75
Total Equity	9,929.84	8,621.35
Profit and Loss		
Revenue	9,436.28	16,651.56
Profit for the year	1,293.32	2,821.67
Other comprehensive income	-	-
Total comprehensive income	1,293.32	2,821.67
Summarised Cash flow		
Cash flows from operating activities	(1,094.28)	2,040.92
Cash flows from investing activities	161.29	119.69
Cash flows from financing activities	-	(1,508.24)
Net Increase / (Decrease) in cash and cash equivalents	(932.98)	652.37

NOTES ACCOMPANYING CONSOLIDATED FINANCIAL STATEMENTS FOR THE YEAR ENDED 31st MARCH, 2023

C. Sri Ramco Roofing Lanka (Private) Ltd

₹ in Lakhs As at As at **Balance Sheet** 31-03-2023 31-03-2022 1,128.03 1,150.71 Non -Current Assets Current assets 7,819.80 7,420.27 **Total Assets** 8,947.83 8,570.98 Non-current liabilities 125.63 -**Current liabilities** 2,211.02 3,159.06 Total Liabilities 2,336.65 3,159.06 5,411.92 Total Equity 6,611.18 Profit and Loss Revenue 8,049.17 15,185.19 Profit for the year 1,279.40 2,461.38 Other comprehensive income 2 -Total comprehensive income 1,279.40 2,461.38 Summarised Cash flow Cash flows from operating activities (1,380.05) 3,051.72 Cash flows from investing activities 152.26 155.09 Cash flows from financing activities (798.74) -(1,227.79) 2,408.07 Net Increase / (Decrease) in cash and cash equivalents

DISCLOSURE OF INTERESTS IN ASSOCIATES UNDER EQUITY METHODS 41

Name of the Associates	Location	Principal activities of Business
Material Associates		·
The Ramco Cements Limited (TRCL)	India	Manufacturer of Cements
Ramco Systems Limited (RSL)	India	Software development
Rajapalayam Mills Limited (RML)	India	Manufacturer of Cotton yarn
Lynks Logistics Limited (LLL)	India	Goods transport services and retail distributor for FMCG products
Immaterial Associates		
Madurai Trans Carrier limited (MTCL)	India	Aircraft charter service
Ramco Industrial and Technology Services Limited	India	Manpower supply, Transportation of Goods by Road and Information Technology Services

NOTES ACCOMPANYING CONSOLIDATED FINANCIAL STATEMENTS FOR THE YEAR ENDED 31ST MARCH, 2023

Name of the Associates	% of owners	ship interest
	31-03-2023	31-03-2022
The Ramco Cements Limited *	22.62	22.62
Ramco Systems Limited	20.18	17.74
Rajapalayam Mills Limited	1.73	1.73
Ramco Industrial and Technology Services Limited	1.05	1.05
Madurai Trans Carrier Limited	17.17	17.17
Lynks Logistics Limited	22.63	25.71

* % of ownership represents Direct holding and through Wholly Owned Subsidiaries

Summarised financial information of Associates

The summarised consolidated financial statements of the material associates are as below:

₹ In Lakhs

Balance sheet	Non-current Assets	Investment in Associates	Current Assets	Non-current Liabilities	Current Liabilities	Total Equity
As at 31-03-2023						
The Ramco Cements Limited	12,46,349	24,438	1,88,687	4,63,859	3,08,809	6,86,806
Ramco Systems Limited	50,192	165	42,984	8,505	31,181	53,655
Rajapalayam Mills Limited	1,02,918	1,85,747	58,682	53,481	69,695	2,24,172
Lynk Logistics Limited	7,089	-	9,260	2,540	9,394	4,415
As at 31-03-2022						
The Ramco Cements Limited	11,18,187	26,962	1,70,737	3,75,048	2,78,269	6,62,569
Ramco Systems Limited	46,449	164	40,844	7,674	21,379	58,404
Rajapalayam Mills Limited	77,511	1,81,709	40,514	36,371	50,809	2,12,554
Lynk Logistics Limited	4,703	-	4,057	1,700	3,916	3,144

Note: The above financial information is appended to determine the share of interest in associates.

Profit and Loss	TRCL		RS	L	RN	L	LYN	IKS
	31-03-23	31-03-22	31-03-23	31-03-22	31-03-23	31-03-22	31-03-23	31-03-22
Total Revenue	8,19,019.00	6,03,169.00	49,222.30	53,110.00	87,169.36	70,425.09	48,862.41	20,937.21
Profit before tax	47,198.00	80,344.00	(22,069.10)	(7,384.00)	3,765.74	5,722.04	(7,933.21)	(4,863.16)
Tax expenses	12,999.00	(8,941.00)	(1,381.60)	(38.00)	590.29	3,838.39	(2,035.03)	(1,259.17)
Profit after tax	34,199.00	89,285.00	(20,687.50)	(7,346.00)	3,175.45	1,883.65	(5,898.18)	(3,603.99)
Share of profit in Associate	(2,747.00)	(1,116.00)	1.60	10.00	5,012.90	14,728.60	-	-
OCI	(109.00)	(248.00)	925.80	260.00	64.87	16.36	-	-
TCI	31,343.00	87,921.00	(19,760.10)	(6,966.00)	8,253.22	16,628.61	(5,898.18)	(3,603.99)

OCI: Other Comprehensive Income; TCI: Total Comprehensive Income.

NOTES ACCOMPANYING CONSOLIDATED FINANCIAL STATEMENTS FOR THE YEAR ENDED 31ST MARCH, 2023

Share of contingent liabilities in respect of associates		₹ in Lakhs
Name of the Associates	31-03-2023	31-03-2022
The Ramco Cements Limited	30,814.37	27,420.34
Ramco Systems Limited	2,760.34	1,720.96
Rajapalayam Mills Limited	20.30	18.75
Lynks Logistics Limited	247.99	197.75

Reconciliation to the carrying amount of investment in associates as on 31.03.2023.

Profit & Loss	TR	CL	R	SL	RA	٨L	Lyr	nks
Profil & Loss	31-03-2023	31-03-2022	31-03-2023	31-03-2022	31-03-2023	31-03-2022	31-03-2023	31-03-2022
Entity TCI	31,343.00	87,921.00	(19,760.10)	(6,966.00)	8,253.22	16,628.61	(5,898.18)	(3,603.99)
Entity Adjusted TCI	30,393.00	86,300.00	(19,760.10)	(6,966.00)	3,803.50	1,734.07	(5,898.18)	(3,603.99)
Effective Shareholding %	22.86	22.86	20.18	17.74	1.83	1.82	22.63	25.71
Associates Share of Profit / OCI	6,947.84	19,728.18	(3,987.58)	(1,235.77)	69.61	31.56	(1,334.76)	-926.59
Amount recognised in P&L	6,947.84	19,728.18	(3,987.58)	(1,235.77)	69.61	31.56	(1,334.76)	(926.59)
Reconciliation								
Opening Carrying Cost	2,61,317.32	2,36,527.84	36,617.04	37,852.81	1,257.96	1,106.36	1,257.30	1,199.14
Add: Associates share of Profit / OCI	6,947.84	19,728.18	(3,987.58)	(1,235.77)	69.61	31.56	(1,334.76)	(926.59)
Acqusition during the year	-	5,061.30	4,500.00	-	60.39	120.78	-	950.94
Less: Interest Received	-	-	-	-	-	-	79.73	33.81
Less: Dividend received	1,603.75	-	-	-	1.49	0.74	-	-
Net Carrying Amount	2,66,661.41	2,61,317.32	37,129.46	36,617.04	1,386.47	1,257.96	2.27	1,257.30

% of effective shareholding represents direct and indirect holding

Note:

- 1. Adjusted TCI represents total comprehensive income of the entity after eliminating effects of reciprocal interests and unrealised profits
- 2. Effective shareholdings represent the aggregate of direct holding and indirect holding through fellow associates

The Group's aggregate share of profit and other comprehensive income in its individually immaterial associates are furnished below:

Aggregate amounts of Group's share of:	31-03-2023	31-03-2022
Profit after Tax	(7.95)	(3.26)
Other Comprehensive Income	0.56	(0.19)
Total Comprehensive Income	(7.39)	(3.45)

NOTES ACCOMPANYING CONSOLIDATED FINANCIAL STATEMENTS FOR THE YEAR ENDED 31ST MARCH, 2023

42 EARNINGS PER SHARE

Particulars	31-03-2023	31-03-2022
Net profit after tax (A) [In Lakhs]	12,252.12	30,284.66
Weighted average number of Equity shares after adjusting treasury shares (B) [In Lakhs]	836.38	834.92
Nominal value per equity share (in ₹)	1.00	1.00
Basic & Diluted Earnings per share (A)/(B) in ₹	14.65	36.27

Treasury shares of 31.71 lakhs shares (Previous year 31.71 lakhs shares) compiled based on holdings through fellow associate

43 INFORMATION ON NAMES OF RELATED PARTIES AND NATURE OF RELATIONSHIP AS REQUIRED BY IND AS 24 ON RELATED PARTY DISCLOSURES FOR THE YEAR ENDED 31ST MARCH 2023:

(a) Associates

Name of the Company	Country of	% of Shareholding as at		
	Incorporation	31-03-2023	31-03-2022	
The Ramco Cements Limited *	India	22.62	22.62	
Ramco Systems Limited	India	20.18	17.74	
Rajapalayam Mills Limited	India	1.73	1.73	
Ramco Industrial and Technology Services Limited	India	1.05	1.05	
Madurai Trans Carrier Limited	India	17.17	17.17	
Lynks Logistics Limited	India	22.63	25.71	

*% of ownership represent Direct holding and through Wholly Owned Subsidiaries

(b) Key Management Personnel and Directors

Name of the Key Management Personnel and Directors	Designation
P.R. Venketrama Raja	Chairman
P.V. Abinav Ramasubramaniam Raja	Managing Director
Prem G Shanker	Chief Executive Officer
K. Sankaranarayanan	Chief Financial Officer
S. Balamurugasundaram	Company Secretary & Legal Head
S.S. Ramachandra Raja	Non-Executive & Non Independent Director
N.K. Shrikantan Raja	Non-Executive & Non Independent Director
R.S. Agarwal	Independent Director
V. Santhanaraman	Independent Director
Smt. Justice Chitra Venkataraman (Retd.)	Independent Director
Ajay Bhaskar Baliga	Independent Director

NOTES ACCOMPANYING CONSOLIDATED FINANCIAL STATEMENTS FOR THE YEAR ENDED 31ST MARCH, 2023

(c) Relative of Key Management Personnel

Name of the Relative of KMP	Relationship
P.V. Abinav Ramasubramaniam Raja	Son of P.R. Venketrama Raja
P.V. Nirmala	Wife of P.R. Venketrama Raja
R. Sudarsanam	Mother of P.R. Venketrama Raja
P.V. Sri Sandhya Raju	Daughter of P.R. Venketrama Raja
Ramaraju	Son in Law of P.R. Venketrama Raja
Saradha Deepa	Sister of P.R. Venketrama Raja
Nalina Ramalakshmi	Sister of P.R. Venketrama Raja

(d) Companies over which KMP/Relatives of KMP exercise significant influence

Ramco Company	R. Sudarsanam & Co
Gowrihouse Metal Works LLP	Gowri Shankar Screws
Timeous, USA	Lotus Knitting Mills
Sudarasana Farms Private Limited	Rajapalayam Farms Private Limited
Ramco Private Limited	Sri Sandhya Farms (India) Private Limited
Ramamandiram Agricultural Estate Private Limited	Nalina Agricultural Farms Private Limited
Sri Saradha Deepa Farms Private Limited	Sri Nithyalakshmi Farms Private Limited
Nirmala Shankar Farms & Estates Private Limited	Ram Sandhya Farms Private Limited
RCDC Securities and Investments Private Limited	Ramco Management Private Limited
Ramco Agencies Private Limited	Barefoot Dance Company Private Limited
Sound Investment & Leasing Private Limited	Satmala Agro-Farms Private Limited
Bharani Bio-Tech Private Limited	Parimala Chemicals Private Limited
Pranahita Power Generation Private Limited	Barefoot Media & Entertainment Private Limited
The Ramco Cements Limited	Rajapalayam Mills Limited
The Ramaraju Surgical Cotton Mills Limited	Sri Vishnu Shankar Mills Limited
Sandhya Spinning Mill Limited	Rajapalayam Textile Limited
Ramco Systems Limited	Lynks Logistics Limited
Vinvent Chemilab Private Limited	JKR Enterprises Limited
Shri Harini Media Limited	N.R.K.Herbotec Network
Sri Harini Textiles Limited	

NOTES ACCOMPANYING CONSOLIDATED FINANCIAL STATEMENTS FOR THE YEAR ENDED 31ST MARCH, 2023

(e) Employee Benefit Funds where control exists

Ramco Industries Limited Officers' Superannuation Fund Ramco Industries Limited Employees' Gratuity Fund

(f) Other entities over which there is a significant influence

Smt. Lingammal Ramaraju Shastra Prathishta Trust	The Ramco Cements Limited Educational and Charitable Trust
PACR Sethuramammal Charity Trust	PACR Sethuramammal Charities
Ramco Welfare Trust	PAC Ramasamy Raja Education Charity Trust
Raja Charity Trust	Rajapalayam Rotary Trust
Sri Abhinava Vidyatheertha Seva Trust	Ramco Debate And Research Educational And Charitable Trust
Sastra Prakasika Trust	PAC Ramasamy Raja Centenary Trust
Thangavilas Estate	

44 DISCLOSURE IN RESPECT OF RELATED PARTY TRANSACTIONS (EXCLUDING REIMBURSEMENTS) DURING THE YEAR AND OUTSTANDING BALANCES INCLUDING COMMITMENTS AS AT THE REPORTING DATE:

а.	Transactions during the year		₹ in Lakhs
S.No	Nature of Transaction, Name of the Related Party and Relationship	31-03-2023	31-03-2022
1	Sale of Goods		
	Associates		
	The Ramco Cements Limited	-	13.87
	Rajapalayam Mills Limited	2,824.52	575.39
	Companies over which KMP / Relatives of KMP exercise significant influence		
	Rajapalayam Textile Limited	2,471.02	2,510.79
	The Ramaraju Surgical Cotton Mills Limited	719.04	208.97
	Sri Vishnu Shankar Mill Limited	1,109.99	773.38
	Sandhya Spinning Mill Limited	1,185.54	1,617.94
	Sri Harini Textiles Limited	146.52	278.72
	Subsidiary		
	Sri Ramco Roofings Lanka Private Limited	-	3.57
	Total	8,456.63	5,982.63

S.No	Nature of Transaction, Name of the Related Party and Relationship	31-03-2023	31-03-2022
2	Sale of Machinery		
	Associates		
	The Ramco Cements Limited	9.49	
	Rajapalayam Mills Limited	17.70	4.17
	Companies over which KMP / Relatives of KMP exercise significant influence		
	Sri Vishnu Shankar Mill Limited	0.35	
	Sandhya Spinning Mill Limited	-	0.59
	Total	27.54	4.70
3	Purchase of Goods		
	Associates		
	The Ramco Cements Limited	1,198.82	1,492.9
	Rajapalayam Mills Limited	1,179.20	538.4
	Companies over which KMP / Relatives of KMP exercise significant influence		
	The Ramaraju Surgical Cotton Mills Limited	-	1181.2
	Rajapalayam Textile Limited	67.52	106.3
	Sri Vishnu Shankar Mill Limited	625.93	1,871.3
	Sandhya Spinning Mill Limited	1,042.26	708.29
	Vinvent Chemilab Private Limited	56.47	48.5
	Gowrihouse Metal Works LLP	0.03	0.6
	Other entities over which there is a significant influence		
	PACR Sethuramammal Charity Trust	77.24	47.24
	Total	4,247.47	5,995.1
4	Services Received		
	Associates		
	Rajapalayam Mills Limited	14.65	169.18
	Companies over which KMP / Relatives of KMP exercise significant influence		
	Rajapalayam Textile Limited	3.43	8.70
	Sri Vishnu Shankar Mill Limited	0.61	62.0
	Sandhya Spinning Mill Limited	0.17	0.0
	Other entities over which there is a significant influence		
	Raja Charity Trust	1,273.75	1,114.10

S.No	Nature of Transaction, Name of the Related Party and Relationship	31-03-2023	31-03-2022
5	Services Rendered		
	Associates		
	Rajapalayam Mills Limited	311.26	147.20
	Companies over which KMP / Relatives of KMP exercise significant influence		
	Rajapalayam Textile Limited	13.05	0.22
	Sri Vishnu Shankar Mill Limited	48.02	51.3
	The Ramaraju Surgical Cotton Mills Limited	-	0.1
	Sandhya Spinning Mill Limited	53.51	86.7
	Other entities over which there is a significant influence		
	PACR Educational Charity Trust	24.93	
	Total	450.77	285.60
6	Services Received - Software Related Services		
	Associates		
	Ramco Systems Limited	81.85	316.5
	Total	81.85	316.5
7	Services Received - Advertisement		
	Companies over which KMP / Relatives of KMP exercise significant influence		
	Shri Harini Media Limited.	5.15	4.7
	Total	5.15	4.78
8	Services Received - Manpower Supply		
	Other entities over which there is a significant influence		
	Raja Charity Trust	376.43	213.9
	Total	376.43	213.9
9	Services Received - Aircraft Charter Services		
	Other entities over which there is a significant influence		
	Madurai Trans Carrier Limited	430.36	413.5
	Total	430.36	413.5
10	Leasing Arrangements - Rent Received		
	Associates		
	The Ramco Cements Limited	12.55	12.74
	Other entities over which there is a significant influence		
	Sri Abhinava Vidhyatheertha Seva Trust	0.04	0.04
	Companies over which KMP / Relatives of KMP exercise significant influence		
	JKR Enterprises	2.16	2.1
	Total	14.75	14.90

S.No	Nature of Transaction, Name of the Related Party and Relationship	31-03-2023	31-03-202
11	Leasing arrangement - Rent Received on Spares		
	Associates		
	Rajapalayam Mills Limited	3.54	1.3
	Companies over which KMP / Relatives of KMP exercise significant influence		
	Rajapalayam Textile Limited	1.85	0.0
	The Ramaraju Surgical Cotton Mills Limited	0.01	0.0
	Sri Vishnu Shankar Mill Limited	0.13	0.3
	Sandhya Spinning Mill Limited	1.57	1.0
	Total	7.10	2.7
12	Leasing arrangement - Rent on Store Material Paid		
	Associates		
	Rajapalayam Mills Limited	8.92	8.9
	Companies over which KMP / Relatives of KMP exercise significant influence		
	Rajapalayam Textile Limited	0.01	0.0
	Sri Vishnu Shankar Mill Limited	11.35	11.1
	Sandhya Spinning Mill Limited	1.02	0.0
	Total	21.30	20.1
13	Leasing Arrangements - Rent & Amenities Paid		
	Associates		
	The Ramco Cements Limited	8.83	20.9
	Total	8.83	20.9
14	Share of Expenses received		
	Associates		
	The Ramco Cements Limited	5.54	6.6
	Rajapalayam Mills Limited	0.75	0.4
	Ramco Systems Limited	13.15	11.2
	Companies over which KMP / Relatives of KMP exercise significant influence		
	Sandhya Spinning Mill Limited	50.39	

S.No	Nature of Transaction, Name of the Related Party and Relationship	31-03-2023	31-03-202
15	Share of Expenses Paid		
	Associates		
	The Ramco Cements Limited	53.09	50.6
	Rajapalayam Mills Limited	87.32	67.1
	Companies over which KMP / Relatives of KMP exercise significant influence		
	Sandhya Spinning Mill Limited	-	18.9
	Total	140.41	136.8
16	Expenses Related to Carbon Credit		
	Associates		
	The Ramco Cements Limited	-	8.1
	Total	-	8.1
17	Carbon Credit Receipt		
	Associates		
	The Ramco Cements Limited	-	31.7
	Total	-	31.7
18	Dividend received		
	Associates		
	The Ramco Cements Limited	1,603.75	
	Rajapalayam Mills Limited	1.49	0.7
	Total	1,605.24	0.7
19	Dividend Paid		
	Associates		
	The Ramco Cements Limited	133.73	
	Rajapalayam Mills Limited	84.02	
	Companies over which KMP / Relatives of KMP exercise significant influence		
	The Ramaraju Surgical Cotton Mills Limited	1.36	
	RCDC Securities and Investments Private Limited	0.43	
	Ramco Management Private Limited	18.99	
	Ramco Industrial and Technologies services Private Limited	0.90	
	Ramco Private Limited	0.40	
	Ramco Agencies Private Limited	0.22	
	Key Managerial Personnel (Other than Sitting Fees)		
	P.R. Venketrama Raja, Chairman	62.21	
	P.V.Abinav Ramasubramaniam Raja, Managing Director	0.40	
	Shri Prem G Shanker	0.11	
ŀ	Total	302.77	

S.No	Nature of Transaction, Name of the Related Party and Relationship	31-03-2023	31-03-202
20	Remuneration to Key Managerial Personnel (Other than Sitting Fees)		
	P.V.Abinav Ramasubramaniam Raja, Managing Director	515.71	828.5
	Shri Prem G Shanker, Chief Executive Officer	503.85	350.1
	K. Sankaranarayanan, Chief Financial Officer	98.63	85.6
	S. Balamurugasundaram, Company Secretary & Legal Head	46.88	39.8
	Total	1,165.07	1,304.1
21	Sitting Fees to Key Managerial Personnel		
	P.R. Venketrama Raja, Chairman	9.40	8.0
	P.V. Abinav Ramasubramaniam Raja, Managing Director	4.60	3.2
	S.S. Ramachandra Raja	4.20	3.2
	N.K. Shrikantan Raja	5.80	4.8
	R.S.Agarwal	9.20	8.8
	V.Santhanaraman	9.60	9.2
	Justice Chitra Venkataraman (Retd.)	8.00	7.6
	Ajay Bhaskar Baliga	8.60	4.0
	Suresh Subramaniam	-	0.8
	Total	59.40	49.6
22	Interest Received		
	Associates		
	Lynks Logistics Limited	79.73	33.8
	Total	79.73	33.8
23	Interest Paid		
	Key Managerial Personnel		
	P.V.Abinav Ramasubramaniam Raja, Managing Director	1.99	4.4
	Total	1.99	4.4
24	Loans Paid - Transaction during the period		
	Key Managerial Personnel		
	P.V. Abinav Ramasubramaniam Raja, Managing Director	2.72	64.8

S.No	Nature of Transaction, Name of the Related Party and Relationship	31-03-2023	31-03-2022
25	Purchase of Shares		
	Associates		
	Lynks Logistics Limited	-	950.94
	Ramco Systems Limited	4,500.00	
	Rajapalayam Mills Limited- Rights Issue	60.39	120.78
	Rajapalayam Mills Limited- Purchase of The Ramco Cements Ltd., Shares	-	1,001.98
	Key Managerial Personnel		
	Purchase of The Ramco Cements Ltd., Shares from Shri P.R. Venketrama Raja	-	1,468.44
	Relative of Key Managerial Personnel		
	Purchase of The Ramco Cements Ltd., Shares from Smt.Saradha Deepa	-	2,590.88
	Total	4,560.39	6,133.02
26	Contribution to Superannuation Fund / Gratuity Fund		
	Employee Benefit Funds where Control Exists		
	Ramco Industries Limited Officers' Superannuation Fund	32.56	33.67
	Ramco Industries Limited Employees' Gratuity Fund	47.11	151.98
	Total	79.67	185.65

b. Outstanding balances including commitments

S.No	Nature of Transaction, Name of the Related Party and Relationship	31-03-2023	31-03-2022
1	Payables		
	Other entities over which there is a significant influence		
	Raja Charity Trust	18.96	156.00
	PACR Sethuramammal Charity Trust	5.69	3.13
	Companies over which KMP / Relatives of KMP exercise significant influence		
	Vinvent Chemilab Private Limited	1.41	3.48
	Total	26.06	162.61
2	Other Financial Liabilities		
	Associates		
	The Ramco Cements Limited	5.34	5.34
	Key Managerial Personnel		
	P.V.Abinav Ramasubramaniam Raja, Managing Director	-	0.73
	Total	5.34	6.07

S.No	Nature of Transaction, Name of the Related Party and Relationship	31-03-2023	31-03-2022
3	Other Non-Current Assets		
	Associates - Advance paid		
	The Ramco Cements Limited- Advance paid against purchases of Land	105.42	
	Other Financial Assets (Current)		
	The Ramco Cements Limited- Rent Advance paid	-	8.40
	Total	105.42	8.40
4	Corporate Guarantees given to lenders of Related parties		
	Companies over which KMP / Relatives of KMP exercise significant influence		
	Sri Harini Textiles Limited	4,629.00	4,629.00
	Total	4,629.00	4,629.00
5	Maximum amount of loans and advances outstanding during the year		
	Associates		
	The Ramco Cements Limited	105.42	8.40
	Lynks Logistics Limited	1,060.00	1,033.81
	Total	1,165.42	1,042.2
6	Loan outstanding during the year		
	Associates		
	Lynks Logistics Limited	1,000.00	1,000.00
	Total	1,000.00	1,000.00

Note:

- a. The above figures are inclusive of all applicable taxes
- b. The above outstanding balances at the respective reporting dates are unsecured and settlement occurs in cash or through provision of goods / services, in case of unadjusted advances.

NOTES ACCOMPANYING CONSOLIDATED FINANCIAL STATEMENTS FOR THE YEAR ENDED 31ST MARCH, 2023

Disclosure of Key Management Personnel compensation in total and for each of the following categories: ₹ in Lakhs

Particulars	31-03-2023	31-03-2022
Short - Term Benefits (1)		
Defined Contribution Plan (2)	1,169.67	1,307.32
Defined Benefit Plan / Other Long-term benefits(3)		
Total	1,169.67	1,307.32

1. It includes bonus, sitting fees, and value of perquisites.

2. It includes contribution to Provident fund and Superannuation fund

3. As the liability for gratuity and compensated absences are provided on actuarial basis for the Group as a whole, amounts accrued pertaining to key managerial personnel are not included above.

45 DISCLOSURE OF FAIR VALUE MEASUREMENTS

The fair values of financial assets and liabilities are determined at the amount at which the instrument could be exchanged in a current transaction between willing parties, other than in a forced or liquidation sale. Fair value of cash and short-term deposits, trade and other short term receivables, trade payables, other current liabilities, short term loans from banks and other financial instruments approximate their carrying amounts largely due to their short term maturities of these instruments.

Financial Instruments by category

₹ in Lakhs

Particulars	Amortised Cost	FVTPL	FVTOCI	Carrying Amount	Fair Value
As at 31-03-2023		·	·	·	
Financial Assets					
Other Investments	4,481.01	(0.30)	(4,266.42) *	214.29	214.29
Loans and Advances	1,000.00	-	-	1,000.00	1,000.00
Trade Receivables	6,032.42	-	-	6,032.42	6,032.42
Cash and Bank Balances	7,344.29	-	-	7,344.29	7,344.29
Other Financial Assets	1,036.91	-	-	1,036.91	1,036.91
Financial Liabilities	·	·	·	·	
Borrowings	30,794.47	-	-	30,794.47	30,794.47
Trade Payables	2,390.75	-	-	2,390.75	2,390.75
Other Financial Liabilities	8,525.19	-	-	8,525.19	8,525.19
As at 31-03-2022	· · ·	÷			
Financial Assets					
Other Investments	4,673.03	3.01	(195.04)	4,481.01	4,481.01
Loans and Advances	1,000.00	-	-	1,000.00	1,000.00
Trade Receivables	9,295.69	-	-	9,295.69	9,295.69
Cash and Bank Balances	9,023.96	-	-	9,023.96	9,023.96
Other Financial Assets	946.51	-	-	946.51	946.51
Financial Liabilities	· · ·				
Borrowings	22,387.37	-	-	22,387.37	22,387.37
Trade Payables	5,381.40	-	-	5,381.40	5,381.40
Other Financial Liabilities	10,228.18	-	-	10,228.18	10,228.18

* Indicates net amount of FVTOCI - ₹ 542.06 Lakhs and Equity share sold - ₹ 4,808.48 Lakhs

NOTES ACCOMPANYING CONSOLIDATED FINANCIAL STATEMENTS FOR THE YEAR ENDED 31st MARCH, 2023

Fair value hierarchy

The Group uses the following hierarchy for determining and disclosing the fair value of financial instruments by valuation technique:

Level 1 : Quoted (Unadjusted) prices in active markets for identical assets or liabilities

- Level 2 : Other techniques for which all inputs which have a significant effect on the recorded fair value are observable, either directly or indirectly.
- Level 3 : Techniques which use inputs that have a significant effect on the recorded fair value that are not based on observable market data.

The details of financial instruments that are measured at fair value on recurring basis are given below: ₹ in Lakhs

Particulars	Level 1	Level 2	Level 3	Total
Financial Instruments at FVTOCI			· · ·	
Investments in listed equity securities				
As at 31-03-2023	(542.06)	-	-	(542.06)
As at 31-03-2022	(195.04)	-	-	(195.04)
Actuarial Values	· · ·	·	·	
As at 31-03-2023	-	-	106.52	106.52
As at 31-03-2022	-	-	(5.03)	(5.03)
Financial Instruments at FVTPL		·	·	
Investment in mutual funds				
As at 31-03-2023	(0.30)	-	-	(0.30)
As at 31-03-2022	3.01	-	-	3.01
Foreign exchange forward contracts	· · ·	·	· · ·	
As at 31-03-2023				
As at 31-03-2022	-	(6.02)	-	(6.02)

Valuation techniques used to determine the fair value

The significant inputs used in the fair value measurement categorized within the fair value hierarchy are given below:

Nature of Financial Instrument	Valuation Technique	Remarks
Investment in Listed securities / Mutual Funds	Market Value	Closing Price as at 31 st March in Stock Exchange
Investment in Unlisted securities	Adjusted Net Assets	Net Assets plus Cost Savings in operations of business based on Discounted cash flow method
Foreign exchange forward contracts	Mark to Market	Based on MTM valuations provided by the Banker
Financial Guarantee Obligation	Differential Interest Rate	Interest rates quote have been obtained from the Banker

46 FINANCIAL RISK MANAGEMENT

The Board of Directors (BOD) has overall responsibility for the establishment and oversight of the Group's risk management framework and thus established a risk management policy to identify and analyse the risk faced by the Group. Risk Management systems are reviewed by the BOD periodically to reflect changes in market conditions and the Group's activities. The Group through its training and management standards and procedures develop a disciplined and constructive control environment in which all employees understand their roles and obligations. The Audit Committee oversees how management framework. The Audit committee is assisted in the oversight role by Internal Audit. Internal Audit undertakes reviews of the risk management controls and procedures, the results of which are reported to the Audit Committee.

NOTES ACCOMPANYING CONSOLIDATED FINANCIAL STATEMENTS FOR THE YEAR ENDED 31st MARCH, 2023

The Group has the following financial risks:

Categories of Risk	Nature of Risk	
Credit Risk	Receivables	
	Financial Instruments and Cash deposits	
Liquidity Risk	Fund Management	
Market Risk	Foreign Currency Risk	
	Cash flow and fair value interest rate risk	

The Board of Directors regularly reviews these risks and approves the risk management policies, which covers the management of these risks:

Credit Risk

Credit Risk is the risk of financial loss to the Group if the customer or counterparty to the financial instruments fails to meet its contractual obligations and arises principally from the Group's receivables, treasury operations and other operations that are in the nature of lease.

Receivables

The Group's exposure to credit risk is influenced mainly by the individual characteristic of each customer. The Group extends credit to its customers in the normal course of business by considering the factors such as financial reliability of customers. The Group evaluates the concentration of the risk with respect to trade receivables as low, as its customers are located in several jurisdictions and operate in largely independent markets. The Group maintains adequate security deposits from its customers in case of wholesale and retail segment. The exposures with the Government are generally unsecured but they are considered as good. However, unsecured credits are extended based on creditworthiness of the customers on case to case basis.

Trade receivables are written off when there is no reasonable expectation of recovery, such as a debtor declaring bankruptcy or failing to engage in a repayment plan with the Group and where there is a probability of default, the Group creates a provision based on Expected Credit Loss for trade receivables under simplified approach as below:

₹ In Lakhs

As at 31-03-2023	RIL	SRL#	TOTAL
Gross carrying amount	6,207.43	454.05	6,661.48
Expected Loss Rate	9.71%	5.86%	9.44%
Expected Credit Losses	602.46	26.60	629.06
Carrying amount of trade receivables net of impairment	5,604.97	427.45	6,032.42

As at 31-03-2022	RIL	SRL#	TOTAL
Gross carrying amount	9,282.04	600.82	9,882.86
Expected Loss Rate	5.91%	6.43%	5.94%
Expected Credit Losses	548.55	38.62	587.17
Carrying amount of trade receivables net of impairment	8,733.49	562.20	9,295.69

SRL - Sri Ramco Lanka Private Limited and its subsidiary

NOTES ACCOMPANYING CONSOLIDATED FINANCIAL STATEMENTS FOR THE YEAR ENDED 31ST MARCH, 2023

Financial Instruments and Cash deposits

Investments of surplus funds are made only with the approved counterparties. The Group is presently exposed to counter party risk relating to short term and medium term deposits placed with banks, and also investments made in mutual funds. The Group places its cash equivalents based on the creditworthiness of the financial institutions.

Liquidity Risk

Liquidity Risks are those risk that the Group will not be able to settle or meet its obligations on time or at reasonable price. In the management of liquidity risk, the Group monitors and maintains a level of cash and cash equivalents deemed adequate by the management to finance the Group's operations and to mitigate the effects of fluctuations in cash flows.

Fund Management

Due to the dynamic nature of the underlying business, the Group aims at maintaining flexibility in funding by keeping both committed and uncommitted credit lines available. The Group has laid well defined policies and procedures facilitated by robust information system for timely and qualitative decision making by the management including its day to day operations

Financial arrangements

The Group has access to the following undrawn borrowing facilities:

₹ In Lakhs

₹ in Lakhs

Particulars	31-03-2023	31-03-2022
Expiring within one year		
Bank Overdraft and other facilities	38,980.42	30,918.01
Term Loans	3,812.21	-
Expiring beyond year		
Term Loans		-

Maturities of Financial Liabilities

Nature of Financial Liability	< 1 Year	1 - 5 Years	>5 years	Total
As at 31-03-2023	·			
Borrowings from Banks	27,730.94	3,063.53	-	30,794.47
Trade payables	2,390.75	-	-	2,390.75
Security Deposits payable	3,431.47	-	-	3,431.47
Other Financial Liabilities (Incl. Interest)	5,093.72	-	-	5,093.72
As at 31-03-2022				
Borrowings from Banks	20,915.33	1,472.04	-	22,387.37
Trade payables	5,381.40	-	-	5,381.40
Security Deposits payable	3,402.42	-	-	3,402.42
Other Financial Liabilities (Incl. Interest)	6,825.76	-	-	6,825.76

Foreign Currency Risk

The Group's exposure in USD and other foreign currency denominated transactions in connection with import of raw material, capital goods and spares, besides exports of finished goods and borrowings in foreign currency, gives rise to exchange rate fluctuation risk. The Group has following policies to mitigate this risk:

NOTES ACCOMPANYING CONSOLIDATED FINANCIAL STATEMENTS FOR THE YEAR ENDED 31ST MARCH, 2023

Decisions regarding borrowing in Foreign Currency and hedging thereof, (both interest and exchange rate risk) and the quantum of coverage is driven by the necessity to keep the cost comparable. Foreign Currency loans, imports and exports transactions are hedged by way of forward contract after taking into consideration the anticipated Foreign exchange inflows/ outflows, timing of cash flows, tenure of the forward contract and prevailing Foreign exchange market conditions.

The Group's exposure to foreign currency risk (un-hedged) as detailed below:

Currency	Trade Payables	Trade and other Receivables	Balance with Banks	Foreign Currency Loan
USD in Millions				
As at 31-03-2023	0.13	0.18	0.53	-
As at 31-03-2022	3.86	3.46	-	3.59

Risk sensitivity on foreign currency fluctuation

	31-03	-2023	31-03	3-2022
Foreign Currency	1 % Increase	1% decrease	1% increase	1% decrease
USD	5.03	(5.03)	82.72	(82.72)

Cash flow and fair value interest rate risk

Interest rate risk arises from long term borrowings with variable rates which exposed the Group to cash flow interest rate risk. The Group's fixed rate borrowing are carried at amortized cost and therefore are not subject to interest rate risk as defined in Ind AS 107 since neither the carrying amount nor the future cash flows will fluctuate because of the change in market interest rates. The Group is exposed to the evolution of interest rates and credit markets for its future refinancing, which may result in a lower or higher cost of financing, which is mainly addressed through the management of the fixed/floating ratio of financial liabilities. The Group constantly monitors credit markets to strategize a well-balanced maturity profile in order to reduce both the risk of refinancing and large fluctuations of its financing cost. The Group believes that it can source funds for both short term and long term at a competitive rate considering its strong fundamentals on its financial position.

Interest rate risk exposure

Particulars	31-03-2023	31-03-2022
Variable rate borrowings	26,134.64	19,737.69
Fixed rate borrowings	4,659.83	2,649.68

The Group does not have any interest rate swap contracts.

Sensitivity on Interest rate fluctuation

Total Interest Cost works out to	31-03-2023	31-03-2022
1% Increase in Interest Rate	1,925.34	435.04
1% Decrease in Interest Rate	1,415.03	283.81

₹ in Lakhs

₹ In Lakhs

₹ in Lakhs

NOTES ACCOMPANYING CONSOLIDATED FINANCIAL STATEMENTS FOR THE YEAR ENDED 31st MARCH, 2023

47 CAPITAL MANAGEMENT

For the purpose of the Group's capital management, capital includes issued equity share capital and all other equity reserves attributable to the equity holders of the Group. The primary objective of the Group's capital management is to maximize the shareholders' wealth.

The Group manages its capital structure and makes adjustments in the light of changes in economic conditions and the requirements of the financial covenants. The Group monitors capital using a gearing ratio, which is net debt divided by total capital plus Debt.

∖ III Lakiis	₹	in	Lakhs
--------------	---	----	-------

Particulars	31-03-2023	31-03-2022
Long Term Borrowings	3,063.53	1,472.04
Current maturities of Long term borrowings	1,596.30	1,177.64
Short Term Borrowings	26,134.64	19,737.69
Less: Cash and Cash Equivalents	7,344.29	9,023.69
Net Debt (A)	23,450.18	13,363.68
Equity Share Capital	868.09	866.63
Other Equity	3,87,533.66	3,75,019.24
Total Equity (B)	3,88,401.75	3,75,885.87
Total Capital Employed (C) = (A) + (B)	4,11,851.93	3,89,249.55
Capital Gearing Ratio (A) / (C)	5.69%	3.43%

In order to achieve this overall objective, the Group's capital management, amongst other things, aims to ensure that it meets financial covenants attached to the interest-bearing loans and borrowings that define capital structure requirements. There have been no breaches in the financial covenants of any interest-bearing loans/borrowing. The Group has been consistently focusing on reduction in long term borrowings. There are no significant changes in the objectives, policies or processes for managing capital during the years ended 31-03-2023 and 31-03-2022.

48 PROJECT REVENUE RECOGNITION

Contract revenue from Project activity on fixed price contracts is recognized when the outcome of the contract is ascertained reliably, contract revenue is recognized at cost of work performed on the contract plus proportionate margin, using percentage of completion method. Percentage of completion is determined based on work certified by the customer.

Disclosure as per Indian Accounting Standard - 11 in respect of projects in progress

- [a] Contract Revenue during the year ₹ 87.03 Lakhs [PY: ₹ 217.02 Lakhs]
- [b] Aggregate amount of cost incurred ₹ 65.29 Lakhs [PY: ₹ 201.74 Lakhs] and recognised profit ₹ 21.73 Lakhs [PY: ₹ 15.28 Lakhs] (less recognised losses) to date
- [c] Advances received [Outstanding] ₹ 27.75 Lakhs [PY: ₹ 26.73 Lakhs]
- [d] Retention Money [Outstanding] ₹ 41.02 Lakhs [PY: ₹ 42.08 Lakhs]*
- [e] Gross Amount due from Customers for Contract Work [including Retention at (d) above] ₹ 49.79 Lakhs [PY: ₹ 106.35 Lakhs]
- [f] Gross Amount due to Customers for Contract Work [other than advances at (c) above] Nil
- [g] Unbilled revenue Nil

* Retention Money [Outstanding] is after adjusting amounts released against furnishing of Bank Guarantees.

Unbilled Revenue represents revenue recognised based on percentage of completion method over and above the amount due from the customers as per the agreed payment plans.

NOTES ACCOMPANYING CONSOLIDATED FINANCIAL STATEMENTS FOR THE YEAR ENDED 31ST MARCH, 2023

49 ADDITIONAL REGULATORY INFORMATION AS REQUIRED UNDER COMPANIES ACT 2013 / INDIAN ACCOUNTING STANDARDS

a. Trade Payables Ageing Schedule

	0	utstanding for	following peri	ods from the d	lue of paymen	ts
Particulars	Not Due	< 1 Year	1 - 2 Years	2 - 3 Years	> 3 Years	Total
As at 31-03-2023						
(i) MSME	333.37	75.67	0.41	-	-	409.46
(ii) Others	1,561.17	388.38	16.63	0.11	14.65	1,980.93
(iii) Disputed Dues MSME	-	-	-	-	-	-
(iv) Disputed Dues - Others	-	-	-	-	-	-
Total	1,894.54	464.05	17.04	0.11	14.65	2,390.39
As at 31-03-2022						
(i) MSME	310.56	166.60	-	-	0.07	477.24
(ii) Others	2,122.13	2,761.38	0.06	0.79	19.80	4,904.16
(iii) Disputed Dues MSME	-	-	-	-	-	-
(iv) Disputed Dues - Others	-	-	-	-	-	-
Total	2,432.69	2,927.97	0.06	0.79	19.88	5,381.40

b. Capital Work-in-Progress Ageing Schedule

Particulars		Amount in CWIF	o for a period of		Total
Particulars	< 1 Year	1 - 2 Years	2 - 3 Years	> 3 Years	IOLAI
As at 31-03-2023	1,084.09	93.94	47.99	3.41	1,229.43
As at 31-03-2022	1,890.09	49.80	-	3.54	1,943.42

Note: The Group do not have any projects whose activity has been suspended.

c. Completion schedule for Capital Work-in-Progress whose completion is overdue or cost exceeded as per the original plan.

Particulars		To be Com	pleted in	
	< 1 Year	1-2 Years	2-3 Years	> 3 Years
As at 31-03-2023				
Modernisation of Building Products Division	830.35	2.45	-	-
Modernization of Textile Division	295.99	-	-	-
Modernisation of Building Products Division, Sri Ramco Lanka (Private) Ltd.,	97.24	-	-	-
Modernisation of Building Products Division, Sri Ramco Roofings Lanka (Private) Ltd.,	3.41	-	-	-
Total	1,226.99	2.45	-	-

NOTES ACCOMPANYING CONSOLIDATED FINANCIAL STATEMENTS FOR THE YEAR ENDED 31ST MARCH, 2023

Particulars		To be Com	pleted in	
Particulars	< 1 Year	1-2 Years	2-3 Years	> 3 Years
As at 31-03-2022				
Additional Line, Arakkonam Division	779.59	-	-	-
Modernisation of Building Products Division	481.68	398.27	-	-
Modernization of Textile Division	75.67	-	-	-
Modernisation of Building Products Division, Sri Ramco Lanka (Private) Ltd.,	202.61	-	-	-
Modernisation of Building Products Division, Sri Ramco Roofings Lanka (Private) Ltd.,	2.07	3.53	-	-
Total	1,541.62	401.80	-	-

d. Trade Receivables Ageing Schedule

	Outstand	ing for follo	wing period	s from due o	date of payr	ment	
Particulars	Not Due	Less than 6 months	6 month - 1 Year	1 - 2 years	2 - 3 Years	> 3 Years	Total
As at 31-03-2023			·				
Undisputed Trade Receivables - Considered Good	5,420.41	481.35	84.25	42.37	3.80	0.24	6,032.42
Undisputed Trade Receivables - which has significant increase in Credit Risk	331.32	21.88	1.40	1.34	0.29	116.66	472.89
Disputed Trade Receivables - Considered Good	-	-	-	-	-	-	-
Disputed Trade Receivables - which has significant increase in Credit Risk	-	-	28.16	19.88	65.18	42.95	156.17
Total	5,751.73	503.23	113.81	63.59	69.27	159.85	6,661.48
As at 31-03-2022							
Undisputed Trade Receivables - Considered Good	8,315.17	709.22	46.37	224.93	-	-	9,295.69
Undisputed Trade Receivables - which has significant increase in Credit Risk	-	214.70	13.06	91.13	-	124.10	442.99
Disputed Trade Receivables - Considered Good	-	-	-	-	-	-	-
Disputed Trade Receivables - which has significant increase in Credit Risk	_	-	6.77	53.10	34.51	38.71	133.08
Total	8,315.17	923.92	66.20	369.16	34.51	162.81	9,871.76

NOTES ACCOMPANYING CONSOLIDATED FINANCIAL STATEMENTS FOR THE YEAR ENDED 31ST MARCH, 2023

e. Unbilled Revenue Ageing Schedule

The Group do not have any such transaction.

f. Undisclosed Income

The Group do not have any transaction which are not recorded in the books of accounts that has been surrendered or disclosed as income in the tax assessments under the Income Tax Act, 1961 during any of the years.

- g. CSR Disclosure:
 Disclosure has been given in (Note no:34(b) and (c)) of note on accounts.
- h. Compliance with approved Scheme(s) of arrangements.
 The Group do not have any such approved Scheme(s) of arrangements.
- Relationship with Struck off Companies
 The Group did not have any transactions with Companies struck off under Section 248 of Companies Act, 2013 or Section 560 of Companies Act, 1956 considering the information available with the Group.
- j. Details of Crypto Currency or Virtual Currency
 The Group did not trade or invest in Crypto Currency or virtual currency during the financial year. Hence disclosure relating to it are not applicable
- bisclosure on loans / advance to directors / KMP / related parties:
 Disclosure has given in note on accounts (Note no:9(a) and (b)) as per the Schedule III.

l. Benami Property

The Group did not have any Benami property, where any proceeding has been initiated or pending against the Group for holding any Benami property.

- m. The Group has neither advanced or loaned or invested, nor received any fund, to or from, any other persons or entities including foreign entities (intermediaries) with the understanding that the intermediary shall:
 - i. Directly or indirectly lend or invest in other persons or entities identified in any manner whatsoever by or on behalf of the company or
 - ii. Provide any guarantee, security or the like to or on behalf of the ultimate beneficiaries.

50 DISCLOSURES ON LEASES

COMPANY AS A LESSEE

Nature of leasing activities

The Company has entered into operating lease on certain assets i.e land and building. Lease rentals are determined based on agreed terms. There is escalation clause in certain lease agreements after a specified period and no restriction imposed by the lease arrangements.

Maturity analysis of lease liabilities

₹ In Lakhs

Particulars	31-03-2023	31-03-2022
Not later than one year	20.97	19.98
One to five years	94.92	90.40
More than five years	308.50	334.00
Total Undiscounted lease liabilities as at 31st March	424.39	444.38

NOTES ACCOMPANYING CONSOLIDATED FINANCIAL STATEMENTS FOR THE YEAR ENDED 31st MARCH, 2023

Other disclosures as required by Ind AS 116		₹ In Lakhs
Particulars	31-03-2023	31-03-2022
Depreciation charge for Right-of-use asset	5.18	5.18
Interest on lease liabilities	18.85	18.90
Expenses relating to short-term leases	185.91	175.11
Income from sub-leasing right-of-use assets	-	-
Total cash outflow for leases including principal and interest	19.98	19.02
Additions to Right-of-use assets upon transition to Ind AS 116	-	-
Carrying amount of Right-of-use assets at 31st March	237.34	238.39

Notes:-

a) Depreciation charge for Right-of-Use Asset include capitalized portion of ₹237.34 Lakhs (PY: ₹238.39 Lakhs) and Interest on lease liabilities include capitalized portion of ₹18.85 Lakhs (PY: ₹18.90 Lakhs).

b) Expenses relating to Short-term lease include leases whose lease term ends within 12 months and leases whose noncancellable period is less than 12 months, irrespective of the actual tenure agreed as per the arrangement.

COMPANY AS A LESSOR

The Company has not entered into operating leases i.e Land & Building and into any Finance leases.

51 PRE-OPERATIVE EXPENSES AND FINANCE COST RECOGNIZED IN THE CARRYING AMOUNT OF AN ITEM OF PROPERTY, PLANT AND EQUIPMENT IN THE COURSE OF ITS CONSTRUCTION, INCLUDED IN CAPITAL WORK-IN-PROGRESS - NIL.

52 EVENTS AFTER THE REPORTING PERIOD - DISTRIBUTION MADE AND PROPOSED

₹ in Lakhs Particulars 31-03-2023 31-03-2022 Cash Dividends on Equity Shares declared and paid Final dividend for the year ended 31st March 2022: ₹ 1 (for the year ended 866.63 31st March 2021: Nil) Interim dividend for the year ended 31st March 2023: Nil (for the year ended 31st March 2022: Nil) TDS on Dividends _ Proposed Dividends on Equity Shares Final dividend for the year ended 31st March 2023: ₹ 1 per share (for the year 868.09 866.63 ended 31st March 2022: ₹ 1 per Share)

53 THE CODE ON SOCIAL SECURITY, 2020 AND INDUSTRIAL RELATIONS CODE, 2020

The Central Government has published The Code on Social Security, 2020 and Industrial Relations Code,2020 ("the codes") in the Gazette of India, inter alia, subsuming various existing labour and industrial laws which deals with employees including post-employment period. The effective date of the code and the rules are yet to be notified. The impact of the legislative changes if any will be assessed and recognised post notification of relevant provisions

	, 2023	
	MARCH	
	31 ⁵¹	
	HE YEAR ENDED 31	
	YEAR	
ļ	Ξ	
	FOR	
	EMENTS	
	- STAT	
	NOTES ACCOMPANYING CONSOLIDATED FINANCIAL STATEMENTS FOR THE YEAR ENDED 31 ⁵¹ MARCH, 2023	
	DATED	
	CONSOL	
	ANYING	
	ACCOMP	
	NOTES	

c

SEGMENTWISE REVENUE, RESULTS AND CAPITAL EMPLOYED 54

	Building	Building Products	Textiles	tiles	Windmill	łmill	Others	ers	D	TOTAL
Particulars	Year Ended 31.3.2023	Year Ended 31.3.2022	Year Ended 31.3.2023	Year Ended 31.3.2022						
. Revenue/Income from operations										
External Customers	1,25,168.79	1,25,197.87	20,404.04	20,609.02	1,645.27	1,389.12	1,637.65	3,035.08	1,48,855.75	1,50,231.09
Inter-segment	•	•		•	(3,103.54)	(4,247.66)			(3,103.54)	(4,247.66)
Total Revenue	1,25,168.79	1,25,197.87	20,404.04	20,609.02	(1,458.27)	(2,858.54)	1,637.65	3,035.08	1,45,752.21	1,45,983.43
2. Results:										
Segment results										
Unallocated Corporate Expenses										
Operating Profit/ (Loss)	11,303.12	14,333.86	645.01	3,421.27	975.67	774.18	3,479.78	18,998.67	16,403.58	37,527.98
Interest expenses									2,096.71	864.37
Interest Income / Dividend income									57.96	44.36
Income Tax - Current Tax									2,632.01	6,266.61
- Deferred									523.60	339.83
- MAT Credit reversal of earlier year									383.79	
- Deferred tax adjustement of Earlier year	year								(1,985.46)	
Profit from Ordinary activities									12,810.89	30,101.53
Exceptional items									307.48	
Net Profit									13,118.37	30,101.53
Other Information:										
Segment Assets	1,04,643.64	88,567.16	23,510.46	22,604.58	1,574.19	1,518.02	3,16,789.08	3,16,757.07	4,46,517.37	4,29,446.83
Unallocated corporate assets										
Total Assets	1,04,643.64	88,567.16	23,510.46	22,604.58	1,574.19	1,518.02	3,16,789.08	3,16,757.07	4,46,517.37	4,29,446.83
Segment Liabilities	15,222.65	16,950.55	9,922.83	8,501.47	394.96	370.73	32,575.18	27,738.21	58,115.62	53,560.96
Unallocated corporate liabilities										
Total Liabilities	15,222.65	16,950.55	9,922.83	8,501.47	394.96	370.73	32,575.18	27,738.21	58,115.62	53,560.96
Capital Expenditure	5,761.05	6,937.14	2,012.95	1,149.70		ı	5.14	377.85	7,779.14	8,464.69
Depreciation	2,651.60	2,603.29	626.24	551.82	110.78	111.19	0.28	0.29	3,388.90	3,266.59
Non - cash expenses other than										

NOTES ACCOMPANYING CONSOLIDATED FINANCIAL STATEMENTS FOR THE YEAR ENDED 31ST MARCH, 2023

55 The previous period figures have been re-grouped / restated wherever considered necessary.


As per our Report Annexed

For M/s. SRSV & Associates Chartered Accountants Firm Registration No.: 015041S G. CHELLA KRISHNA Partner Membership No.: 210474 UDIN: 23210474BGYKFW1389 Place : Chennai Date : 22nd May, 2023 For M/s. Ramakrishna Raja and Co., Chartered Accountants Firm Registration No.: 005333S C. KESAVAN Partner Membership No.227833 UDIN: 23227833BGWCLM7139 For and on behalf of the Board

P.R. VENKETRAMA RAJA Chairman P.V. ABINAV RAMASUBRAMANIAM RAJA Managing Director PREM.G.SHANKER Chief Executive Officer K. SANKARANARAYANAN Chief Financial Officer S. BALAMURUGASUNDARAM Company Secretary & Legal Head



Arakkonam Unit Line 2 - Destacker & Template Piler



Arakkonam Unit Line 2 - Autoclaves



Automatic Bale opener installed in blowroom



Trutzschler blowroom machines and Contamination detector



HIGH DENSITY HIGH STRENGTH

Introducing Ramco Hiden, a superior alternative to the traditional wet construction process materials like brick and mortar. With an exceptionally high impact strength, these boards are easier to install and aid rapid construction.





© +91 - 44 - 4298 3109 / 91767 75882. ⊠ info@ril.co.in ⊕ www.ramcoindltd.com





